### **Child Welfare County Data Profiles for the Courts**

Produced for
The Center For Families, Children & the Courts
Judicial Council of California
455 Golden Gate Avenue
San Francisco, CA 94102

Contact: Don Will, Manager, Operations & Programs Division <u>Don.Will@jud.ca.gov</u>

by
Bill Dawson Consulting
Technical questions: billcdawson@gmail.com

All charts and tables in this report are drawn from publically accessible child welfare data. These reports will have limited utility in counties with small caseloads (50 cases or fewer), however we will make them available for use in all 58 counties in California. Caution should be exercised in the interpretation of the contents of these reports when caseloads are small. Attempts to extrapolate, infer or generalize may lead to erroneous conclusions when cell sizes are small.

# Kings County Dependency Dashboard

	D	ependency D	Dashboard			
Jan 1, 2016	Children with cases	739	Preceding Year <b>Entries</b>	439	Preceding Year <b>Exits</b>	330
	Court dependent/court ordered		In care 8+ days	I	In care 8+ days	
Children with cases			Court depende	ent out-of-home	e placements (I	N=554)
Total court	739		Family setting	- kin		56
FC court dependent	554		Family setting	- non kin		420
FM court ordered	185		County, FFA, GuardDep.,			
			Congregate ca	are		20
			SILP			26
			Other			32
			· ·	er-Care, Transitional Housing, v, Trial Home Visit, and Other		
All Preceding Year Exits						
Reunified	Adopted	Kin-GAP	Other Guardianship	Emancipated	Other	Total
226	81	5	2	6	14	334
Regardless of length of time in care						

Area I	Kings
Area 2	California

#### I. Court: Children in Court Ordered Family Maintenance (FM) and Court Dependent, Child Welfare Supervised Foster Care (FC), and Total

Jan	I

	2006	2007	2008	2009	2010	2011	2012	2013	2014	2015	2016
Kings											
FM	63	107	138	107	113	93	50	98	95	128	185
FC	286	315	335	273	276	236	273	344	389	468	554
Total	349	422	473	380	389	329	323	442	484	596	739
California											
FM	15,221	16,251	17,428	16,795	16,096	16,348	17,604	18,040	18,574	18,787	17,900
FC	66,750	65,350	62,241	55,995	51,401	49,138	47,408	49,095	53,486	55,475	55,390
Total	81,971	81,601	79,669	72,790	67,497	65,486	65,012	67,135	72,060	74,262	73,290

% Change 98.9% 134.7% 124.6% 9.5% 12.7% 11.9%

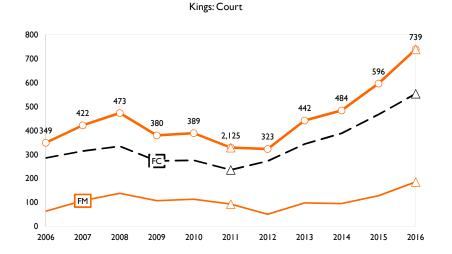
Point in Time

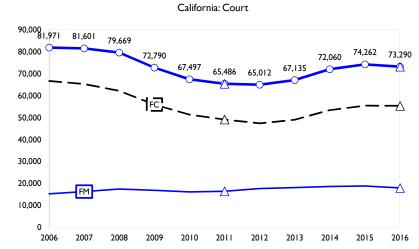
2011

2016

Time I:

Time 2:





Note: These data do not include voluntary cases in either family maintenance or foster care. See chart 2 for voluntary cases and endnotes for definition of voluntary foster care cases.

http://cssr.berkeley.edu/ucb\_childwelfare/CaseServiceComponents.aspx for FM http://cssr.berkeley.edu/ucb\_childwelfare/PIT.aspx for FC

Area I	Kings
Area 2	California

#### 2. Voluntary: Children in Voluntary Family Maintenance (FM) and Non Court Dependent, Child Welfare Supervised Foster Care (FC), and Total

Interval	
Jan I	



	2006	2007	2008	2009	2010	2011	2012	2013	2014	2015	2016
Kings											
Voluntary FM	0	I	19	30	15	6	7	I	6	0	3
Non Court FC	21	13	17	15	22	18	19	19	20	18	19
Total	21	14	36	45	37	24	26	20	26	18	22
California											
Voluntary FM	13,614	13,934	13,478	11,395	9,891	10,497	10,917	9,314	8,488	7,287	5,944
Non Court FC	9,016	8,692	7,862	7,398	6,980	6,603	6,290	6,400	6,474	6,338	5,980
Total	22,630	22,626	21,340	18,793	16,871	17,100	17,207	15,714	14,962	13,625	11,924

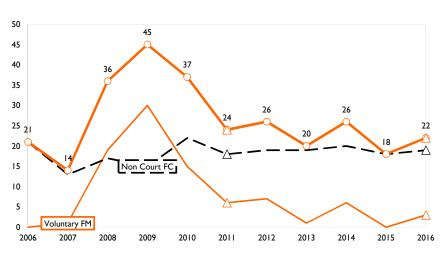
### Time 2: 2016 % Change -50.0% 5.6% -8.3%

Time I:

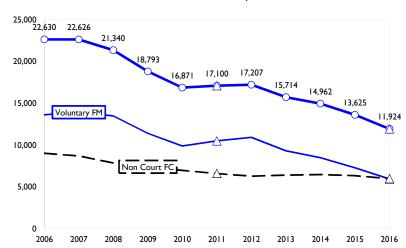
Point in Time 2011

-30.3%

#### Kings:Voluntary



#### California:Voluntary



http://cssr.berkeley.edu/ucb\_childwelfare/CaseServiceComponents.aspx for FM http://cssr.berkeley.edu/ucb\_childwelfare/PIT.aspx for FC

Area I	Kings
Area 2	California

### 3. Juvenile Dependency Filings Original, Subsequent, and Total

Interval
Jul 1-Jun 30

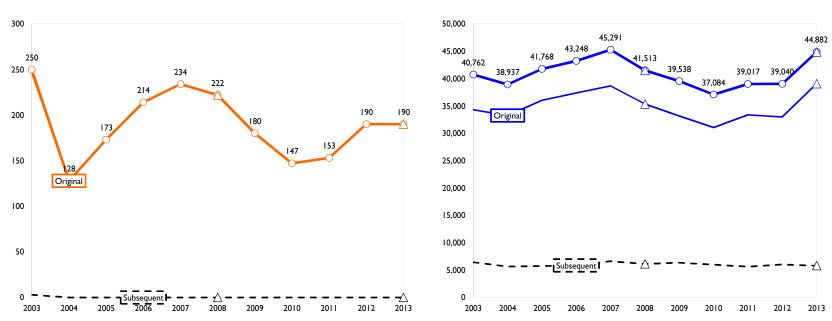
	*	2003	2004	2005	2006	2007	2008	2009	2010	2011	2012	2013
Kings												
Original		247	128	173	214	234	222	180	147	153	190	190
Subsequent		3	0	0	0	0	0	0	0	0	0	0
Total		250	128	173	214	234	222	180	147	153	190	190
California												
Original		34,326	33,264	36,024	37,384	38,658	35,372	33,170	31,063	33,386	32,990	39,069
Subsequent		6,436	5,673	5,744	5,864	6,633	6,141	6,368	6,021	5,631	6,050	5,813
Total		40,762	38,937	41,768	43,248	45,291	41,513	39,538	37,084	39,017	39,040	44,882

Yr. Ending\*
Time 1: 2008
Time 2: 2013
% Change
-14.4%
N.A.
-14.4%

10.5%
-5.3%
8.1%

#### Kings: Juvenile Dependency Filings



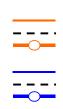


Source: Judicial Branch Statistical Information System (JBSIS) data warehouse, data submitted and amended by the courts and loaded into the JBSIS database as of June 28, 2013.

Note: Data include filings of original and subsequent petitions. Discrepancies between these data and data in the Court Statistics Report are a result of the fact that JBSIS data are continually updated as data become available. \*Listed years represent end year of interval. For example, interval Jul 1-Jun 30 and year 2006 represents data from Jul 1, 2005-Jun 30, 2006.

### 4. Children in Court-Ordered Family Maintenance (FM) Pre-Placement, Post-Placement, and Total

inte	ı vai
Jan	I



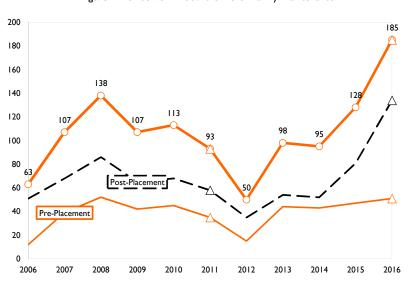
	2006	2007	2008	2009	2010	2011	2012	2013	2014	2015	2016
Kings											
Pre-Placement	12	39	52	42	45	35	15	44	43	47	51
Post-Placement	51	68	86	65	68	58	35	54	52	81	134
FM Total	63	107	138	107	113	93	50	98	95	128	185
California											
Pre-Placement	4,977	5,373	5,725	5,493	5,784	7,039	7,919	9,112	9,492	9,699	9,602
Post-Placement	10,244	10,878	11,703	11,302	10,312	9,309	9,685	8,928	9,082	9,088	8,298
FM Total	15,221	16,251	17,428	16,795	16,096	16,348	17,604	18,040	18,574	18,787	17,900

Time 1: 2011
Time 2: 2016
% Change
45.7%
131.0%
98.9%

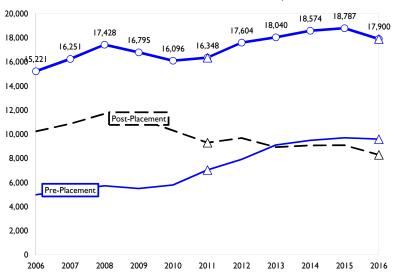
36.4% -10.9% 9.5%

Point in Time

#### Kings: Children Served in Court-Ordered Family Maintenance



#### California: Children Served in Court-Ordered Family Maintenance



Note: Family Maintenance case services provided after Family Reunification and/or Permanent Placement case services that were provided during the same case opening are classed as Post-Placement Family Maintenance case services. Otherwise Family Maintenance case services are classed as Pre-Placement Family Maintenance services.

 $\underline{http://cssr.berkeley.edu/ucb\_childwelfare/CaseServiceComponents.aspx}$ 

Area I	Kings
Area 2	California

#### 5. Children Entering and Exiting Child Welfare Supervised Foster Care

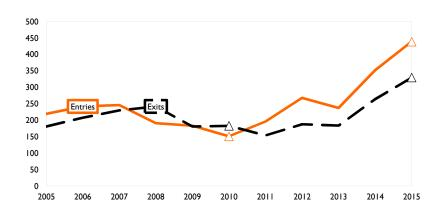
 erva	l Dec	: 31		
_	-	-	•	

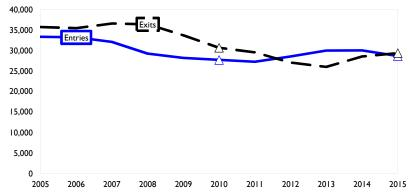
*	2005	2006	2007	2008	2009	2010	2011	2012	2013	2014	2015
Kings											,
Entries	219	242	246	191	183	151	196	268	237	352	439
Exits	181	208	230	242	181	183	154	188	184	264	330
California											
Entries	33,354	33,204	32,096	29,245	28,186	27,715	27,253	28,528	29,978	30,016	28,636
Exits	35,737	35,458	36,600	36,395	33,723	30,671	29,583	27,078	26,009	28,549	29,378

	Yr. Ending*
Time I:	2010
Time 2:	2015
	% Change
	190.7%
	80.3%
	3.3% -4.2%
	-4.2%
-	

Kings: Children Entering and Exiting Foster Care

California: Children Entering and Exiting Foster Care





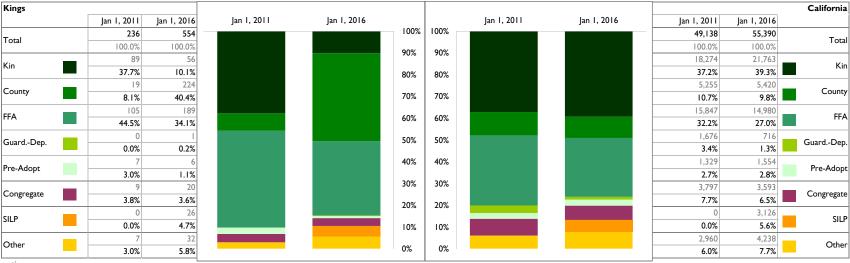
Notes: Data are limited to children in foster care for eight days or more. Children entering or exiting care more than once during the period are counted once. These data include child-welfare-supervised foster children (and exclude those supervised by probation and other agencies). An exit is defined as the end of a foster care placement episode, not necessarily termination of jurisdiction. See endnotes for more information.

http://cssr.berkeley.edu/ucb\_childwelfare/Entries.aspx for Entries http://cssr.berkeley.edu/ucb\_childwelfare/Exits.aspx for Exits

<sup>\*</sup>Listed years represent end year of interval. For example, interval Jul 1-Jun 30 and year 2006 represents data from Jul 1, 2005-Jun 30, 2006.

Area I	Kings
Area 2	California

#### 6. Children in Court Dependent, Child Welfare Supervised Foster Care, by Placement Type http://cssr.berkeley.edu/ucb\_childwelfare/PIT.aspx Interval Time I: 2011 2011 2016 2016 Jan I 2006 2007 2008 2009 2010 2012 2013 2014 2015 Time 2: % Change Kings 150 184 147 105 115 89 107 124 143 96 56 -37.1% Kin 23 19 87 224 County 46 39 42 38 28 30 44 1078.9% Family 105 FFA 62 109 97 113 108 228 189 80.0% 61 166 161 Setting Guardian-Dep. 0 4 3 6 3 3 N.A. 3 7 -14.3% Pre-Adopt 3 10 3 6 5 0 0 9 15 Congregate Care 8 11 17 14 13 П П 17 20 122.2% 0 0 5 15 26 SILP 0 0 0 0 0 N.A. 22 Other 13 7 11 10 9 7 13 10 18 32 357.1% 554 Total 286 315 335 273 276 236 273 344 389 468 134.7% California Kin 25,497 25,359 24,353 20,762 18,462 18,274 18,525 19,688 21,206 21,521 21,763 19.1% 5,255 3.1% County 7,980 7,310 6,565 5,904 5,218 5,022 4,961 5,206 5,396 5,420 Family FFA 15,847 14,375 15,279 14,980 -5.5% 17,724 18,116 17,705 16,914 16,749 14,075 14,903 Setting Guardian-Dep. 3,028 2,841 2,760 2,420 2,066 1,676 1,406 1,233 1,022 841 716 -57.3% Pre-Adopt 1,852 1,950 1,959 2,065 1,855 1,329 1,348 1,174 1,276 1,427 1,554 16.9% Congregate Care 6,239 5,683 5,164 4,427 3,816 3,797 3,645 3,678 3,732 3,743 3,593 -5.4% SILP 0 0 0 0 22 1,017 2,616 3,219 3,126 N.A. Other 4,430 4,091 3,735 3,503 3,235 2,960 3,065 3,269 3,525 4,049 4,238 43.2% 62,241 51,401 49,138 47,408 49,095 53,486 55,475 55,390 12.7% Total 66,750 65,350 55,995



See endnotes for additional information.

Data Source: California Child Welfare Indicators Project (CCWIP). University of California at Berkeley. CWS/CMS 2016 Quarter | Extract. http://cssr.berkeley.edu/ucb\_childwelfare/

Area I	Kings
Area 2	California

#### 7. In Care Rates, by Race and Ethnicity

#### Number of Children in the Population (For Children Ages 0-17)

Interval

Jul I

2005	2006	2007	2008	2009	2010	2011	2012	2013	2014	2015
1,942	1,902	1,856	1,782	1,633	1,641	1,543	1,451	1,386	1,354	1,355
12,285	12,124	11,949	11,648	11,100	10,748	9,907	9,162	8,790	8,628	8,651
23,908	24,534	25,140	25,602	25,610	26,924	26,738	26,524	26,441	26,733	26,877
1,161	1,185	1,201	1,196	1,152	1,242	1,159	1,075	1,018	995	991
406	419	427	419	397	400	402	406	411	396	392
39,702	40,164	40,573	40,647	39,892	40,955	39,749	38,618	38,046	38,106	38,266
607,462	595,062	583,892	573,526	545,047	527,695	516,416	503,885	493,035	487,981	483,405
2,974,859	2,911,834	2,855,496	2,796,296	2,654,374	2,560,676	2,526,028	2,505,391	2,486,123	2,465,851	2,459,294
4,598,698	4,658,641	4,711,232	4,748,172	4,718,325	4,747,973	4,722,627	4,697,887	4,669,624	4,675,027	4,675,761
980,526	983,849	987,544	989,273	965,249	1,006,311	1,001,196	999,957	1,008,249	1,017,657	1,026,960
41,780	40,917	40,437	40,154	39,093	37,975	37,148	36,289	35,620	35,119	34,626
9,203,325	9,190,303	9,178,601	9,147,421	8,922,088	8,880,630	8,803,415	8,743,409	8,692,651	8,681,635	8,680,046
	1,942 12,285 23,908 1,161 406 39,702 607,462 2,974,859 4,598,698 980,526 41,780	1,942 1,902 12,285 12,124 23,908 24,534 1,161 1,185 406 419 39,702 40,164  607,462 595,062 2,974,859 2,911,834 4,598,698 4,658,641 980,526 983,849 41,780 40,917	1,942 1,902 1,856 12,285 12,124 11,949 23,908 24,534 25,140 1,161 1,185 1,201 406 419 427 39,702 40,164 40,573  607,462 595,062 583,892 2,974,859 2,911,834 2,855,496 4,598,698 4,658,641 4,711,232 980,526 983,849 987,544 41,780 40,917 40,437	1,942	1,942         1,902         1,856         1,782         1,633           12,285         12,124         11,949         11,648         11,100           23,908         24,534         25,140         25,602         25,610           1,161         1,185         1,201         1,196         1,152           406         419         427         419         397           39,702         40,164         40,573         40,647         39,892           607,462         595,062         583,892         573,526         545,047           2,974,859         2,911,834         2,855,496         2,796,296         2,654,374           4,598,698         4,658,641         4,711,232         4,748,172         4,718,325           980,526         983,849         987,544         989,273         965,249           41,780         40,917         40,437         40,154         39,093	1,942	1,942	1,942         1,902         1,856         1,782         1,633         1,641         1,543         1,451           12,285         12,124         11,949         11,648         11,100         10,748         9,907         9,162           23,908         24,534         25,140         25,602         25,610         26,924         26,738         26,524           1,161         1,185         1,201         1,196         1,152         1,242         1,159         1,075           406         419         427         419         397         400         402         406           39,702         40,164         40,573         40,647         39,892         40,955         39,749         38,618           607,462         595,062         583,892         573,526         545,047         527,695         516,416         503,885           2,974,859         2,911,834         2,855,496         2,796,296         2,654,374         2,560,676         2,526,028         2,505,391           4,598,698         4,658,641         4,711,232         4,748,172         4,718,325         4,747,973         4,722,627         4,697,887           980,526         983,849         987,544         989,273         965,249 <td>1,942         1,902         1,856         1,782         1,633         1,641         1,543         1,451         1,386           12,285         12,124         11,949         11,648         11,100         10,748         9,907         9,162         8,790           23,908         24,534         25,140         25,602         25,610         26,924         26,738         26,524         26,441           1,161         1,185         1,201         1,196         1,152         1,242         1,159         1,075         1,018           406         419         427         419         397         400         402         406         411           39,702         40,164         40,573         40,647         39,892         40,955         39,749         38,618         38,046           607,462         595,062         583,892         573,526         545,047         527,695         516,416         503,885         493,035         2,974,859         2,911,834         2,855,496         2,796,296         2,654,374         2,560,676         2,526,028         2,505,391         2,486,123         4,598,698         4,658,641         4,711,232         4,748,172         4,718,325         4,747,973         4,722,627         4,69</td> <td>  1,942</td>	1,942         1,902         1,856         1,782         1,633         1,641         1,543         1,451         1,386           12,285         12,124         11,949         11,648         11,100         10,748         9,907         9,162         8,790           23,908         24,534         25,140         25,602         25,610         26,924         26,738         26,524         26,441           1,161         1,185         1,201         1,196         1,152         1,242         1,159         1,075         1,018           406         419         427         419         397         400         402         406         411           39,702         40,164         40,573         40,647         39,892         40,955         39,749         38,618         38,046           607,462         595,062         583,892         573,526         545,047         527,695         516,416         503,885         493,035         2,974,859         2,911,834         2,855,496         2,796,296         2,654,374         2,560,676         2,526,028         2,505,391         2,486,123         4,598,698         4,658,641         4,711,232         4,748,172         4,718,325         4,747,973         4,722,627         4,69	1,942

-19.5%
-0.2%
-20.2%
-2.0%
-6.6%
-8.4%
-4.0%
-1.5%
2.1%
-8.8%
-2.3%

2010

2015 % Change -17.4%

2010

2015 % Change 52.4% 75.3% 151.4% 150.0% 140.0% 113.5% -15.0% -3.6% 9.4% -19.5% 2.8% -0.6%

Time I:

Time 2:

Time I:

Time 2:

#### Number of Children in Child Welfare Supervised Foster Care (For Children Ages 0-17)

Interval

Jul I

	2005	2006	2007	2008	2009	2010	2011	2012	2013	2014	2015
Kings											
Black	35	32	40	36	41	42	55	44	44	44	64
White	77	97	92	73	76	77	70	79	78	78	135
Latino	161	200	202	191	161	140	156	219	259	250	352
Asian / P.I.	2	5	2	4	2	2	0	I	5	5	5
Native American	7	13	13	9	7	5	5	3	8	8	12
Total	282	347	349	313	287	266	286	346	394	385	568
California											
Black	22,170	20,495	18,880	16,999	15,214	13,683	12,792	11,788	11,644	11,697	11,637
White	19,949	18,829	17,776	15,508	13,994	13,148	13,020	12,576	12,553	12,731	12,681
Latino	31,771	32,071	32,642	29,960	27,527	25,651	25,500	25,296	26,739	28,170	28,058
Asian / P.I.	1,671	1,675	1,702	1,643	1,510	1,366	1,267	1,240	1,218	1,178	1,100
Native American	936	991	966	883	775	778	802	789	806	772	800
Total	76,497	74,061	71,966	64,993	59,020	54,626	53,381	51,689	52,960	54,548	54,276

Note: These data include children in foster care regardless of court status.

 $\frac{http://cssr.berkeley.edu/ucb\_childwelfare/InCareRates.aspx}{http://cssr.berkeley.edu/ucb\_childwelfare/DisparityIndices.aspx} \ for \ Disparity Indices \ Disparity$ 


### Area 2 Kings Area 2 California

#### 7. (cont'd) In Care Rates, by Race and Ethnicity

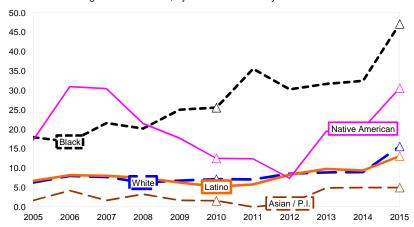
Number of Children in Child Welfare Supervised Foster Care per 1,000 Children in the Population (For Children Ages 0-17)

Interval <b>Jul I</b>	

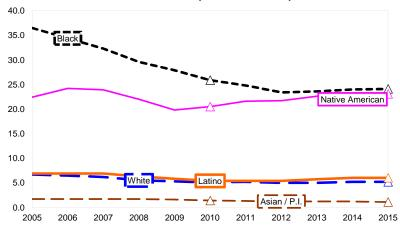
2005	2006	2007	2008	2009	2010	2011	2012	2013	2014	2015
18.0	16.8	21.6	20.2	25.1	25.6	35.6	30.3	31.7	32.5	47.2
6.3	8.0	7.7	6.3	6.8	7.2	7.1	8.6	8.9	9.0	15.6
6.7	8.2	8.0	7.5	6.3	5.2	5.8	8.3	9.8	9.4	13.1
1.7	4.2	1.7	3.3	1.7	1.6	0.0	0.9	4.9	5.0	5.0
17.2	31.0	30.5	21.5	17.7	12.5	12.4	7.4	19.5	20.2	30.6
36.5	34.4	32.3	29.6	27.9	25.9	24.8	23.4	23.6	24.0	24.1
6.7	6.5	6.2	5.5	5.3	5.1	5.2	5.0	5.0	5.2	5.2
6.9	6.9	6.9	6.3	5.8	5.4	5.4	5.4	5.7	6.0	6.0
1.7	1.7	1.7	1.7	1.6	1.4	1.3	1.2	1.2	1.2	1.1
22.4	24.2	23.9	22.0	19.8	20.5	21.6	21.7	22.6	22.0	23.1
	18.0 6.3 6.7 1.7 17.2 36.5 6.7 6.9	18.0 16.8 6.3 8.0 6.7 8.2 1.7 4.2 17.2 31.0 36.5 34.4 6.7 6.5 6.9 6.9 1.7 1.7	18.0         16.8         21.6           6.3         8.0         7.7           6.7         8.2         8.0           1.7         4.2         1.7           17.2         31.0         30.5           36.5         34.4         32.3           6.7         6.5         6.2           6.9         6.9         6.9           1.7         1.7         1.7	18.0         16.8         21.6         20.2           6.3         8.0         7.7         6.3           6.7         8.2         8.0         7.5           1.7         4.2         1.7         3.3           17.2         31.0         30.5         21.5           36.5         34.4         32.3         29.6           6.7         6.5         6.2         5.5           6.9         6.9         6.9         6.3           1.7         1.7         1.7         1.7	18.0         16.8         21.6         20.2         25.1           6.3         8.0         7.7         6.3         6.8           6.7         8.2         8.0         7.5         6.3           1.7         4.2         1.7         3.3         1.7           17.2         31.0         30.5         21.5         17.7           36.5         34.4         32.3         29.6         27.9           6.7         6.5         6.2         5.5         5.3           6.9         6.9         6.9         6.3         5.8           1.7         1.7         1.7         1.7         1.6	18.0         16.8         21.6         20.2         25.1         25.6           6.3         8.0         7.7         6.3         6.8         7.2           6.7         8.2         8.0         7.5         6.3         5.2           1.7         4.2         1.7         3.3         1.7         1.6           17.2         31.0         30.5         21.5         17.7         12.5           36.5         34.4         32.3         29.6         27.9         25.9           6.7         6.5         6.2         5.5         5.3         5.1           6.9         6.9         6.9         6.3         5.8         5.4           1.7         1.7         1.7         1.7         1.6         1.4	18.0         16.8         21.6         20.2         25.1         25.6         35.6           6.3         8.0         7.7         6.3         6.8         7.2         7.1           6.7         8.2         8.0         7.5         6.3         5.2         5.8           1.7         4.2         1.7         3.3         1.7         1.6         0.0           17.2         31.0         30.5         21.5         17.7         12.5         12.4           36.5         34.4         32.3         29.6         27.9         25.9         24.8           6.7         6.5         6.2         5.5         5.3         5.1         5.2           6.9         6.9         6.9         6.3         5.8         5.4         5.4           1.7         1.7         1.7         1.6         1.4         1.3	18.0         16.8         21.6         20.2         25.1         25.6         35.6         30.3           6.3         8.0         7.7         6.3         6.8         7.2         7.1         8.6           6.7         8.2         8.0         7.5         6.3         5.2         5.8         8.3           1.7         4.2         1.7         3.3         1.7         1.6         0.0         0.9           17.2         31.0         30.5         21.5         17.7         12.5         12.4         7.4           36.5         34.4         32.3         29.6         27.9         25.9         24.8         23.4           6.7         6.5         6.2         5.5         5.3         5.1         5.2         5.0           6.9         6.9         6.9         6.3         5.8         5.4         5.4         5.4           1.7         1.7         1.7         1.6         1.4         1.3         1.2	18.0         16.8         21.6         20.2         25.1         25.6         35.6         30.3         31.7           6.3         8.0         7.7         6.3         6.8         7.2         7.1         8.6         8.9           6.7         8.2         8.0         7.5         6.3         5.2         5.8         8.3         9.8           1.7         4.2         1.7         3.3         1.7         1.6         0.0         0.9         4.9           17.2         31.0         30.5         21.5         17.7         12.5         12.4         7.4         19.5           36.5         34.4         32.3         29.6         27.9         25.9         24.8         23.4         23.6           6.7         6.5         6.2         5.5         5.3         5.1         5.2         5.0         5.0           6.9         6.9         6.9         6.3         5.8         5.4         5.4         5.4         5.7           1.7         1.7         1.7         1.6         1.4         1.3         1.2         1.2	18.0         16.8         21.6         20.2         25.1         25.6         35.6         30.3         31.7         32.5           6.3         8.0         7.7         6.3         6.8         7.2         7.1         8.6         8.9         9.0           6.7         8.2         8.0         7.5         6.3         5.2         5.8         8.3         9.8         9.4           1.7         4.2         1.7         3.3         1.7         1.6         0.0         0.9         4.9         5.0           17.2         31.0         30.5         21.5         17.7         12.5         12.4         7.4         19.5         20.2           36.5         34.4         32.3         29.6         27.9         25.9         24.8         23.4         23.6         24.0           6.7         6.5         6.2         5.5         5.3         5.1         5.2         5.0         5.0         5.2           6.9         6.9         6.9         6.3         5.8         5.4         5.4         5.4         5.7         6.0           1.7         1.7         1.7         1.6         1.4         1.3         1.2         1.2



#### Kings: In Care Rates, by Race and Ethnicity



California: In Care Rates, by Race and Ethnicity



Note: These data include children in foster care regardless of court status.

http://cssr.berkeley.edu/ucb\_childwelfare/InCareRates.aspx for In Care Rates http://cssr.berkeley.edu/ucb\_childwelfare/DisparityIndices.aspx for Disparity Indices

Area I	Kings
Area 2	California

### 8. Percent Recurrence of Maltreatment within Twelve Months

For Children with a Substantiated Allegation during Twelve-month Period

Jan I-Dec 31

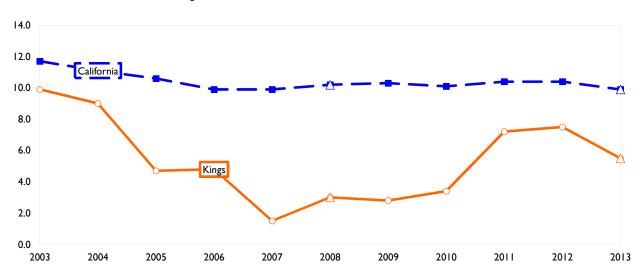
Interval

*	2004	2005	2006	2007	2008	2009	2010	2011	2012	2013	2014
Kings	9.9	9.0	4.7	4.8	1.5	3.0	2.8	3.4	7.2	7.5	5.5
California	11.7	11.1	10.6	9.9	9.9	10.2	10.3	10.1	10.4	10.4	9.9

Yr. Ending\*
Time 1: 2009
Time 2: 2014
% Change
83.3%

-2.9%

#### Kings and California: Percent Recurrence of Maltreatment within Twelve Months



If there is a subsequent report of maltreatment within 14 days of the earlier report, it is not counted as recurrent maltreatment. Youth who are age 18 or more are excluded from the calculation of the indicator. See endnotes for additional information.

\*Listed years represent end year of interval. For example, interval Jul 1-Jun 30 and year 2006 represents an initial 12-month period of Jul 1, 2005-Jun 30, 2006.

http://cssr.berkeley.edu/ucb\_childwelfare/S2.aspx

Area I	Kings
Area 2	California

#### 9. Percent of Children with Re-entries within Twelve Months

For Children with Entries during Twelve-month Period and Subsequent Exits to Reunification or Guardianship within Twelve Months

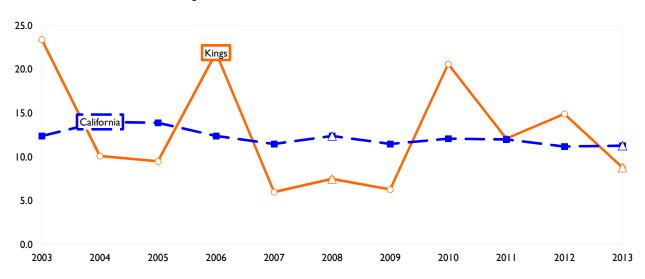
Interval
Jan I-Dec 31



*	2003	2004	2005	2006	2007	2008	2009	2010	2011	2012	2013
Kings	23.4	10.1	9.5	21.9	6.0	7.5	6.3	20.6	12.1	14.9	8.8
California	12.4	14.0	13.9	12.4	11.5	12.4	11.5	12.1	12.0	11.2	11.3

Yr. Ending\*
Time 1: 2008
Time 2: 2013
% Change
17.3%
-8.9%

#### Kings and California: Percent with Re-entries within Twelve Months



Note: These data include children in foster care regardless of court status. An exit to reunification may or may not correspond with termination of jurisdiction. Exits to reunification remain as open court cases if families are receiving court ordered post-placement family maintenance services. See endnotes for additional information. \*Listed years represent end year of interval. For example, interval Jul 1-Jun 30 and year 2006 represents data from Jul 1, 2005-Jun 30, 2006.

http://cssr.berkeley.edu/ucb\_childwelfare/P4.aspx

Area I	Kings
Area 2	California

Data Source: California Child Welfare Indicators Project (CCWIP). University of California at Berkeley. CWS/CMS 2016 Quarter 1 Extract. http://cssr.berkeley.edu/ucb\_childwelfare/

10.a. Percent Exiting Placement to Permanency Over Time by Exit Type For Children Entering Child Welfare Supervised Foster Care January 1, 2012 to December 31, 2012

	52.7 5 12.6 I 8.3
Adopted 0.8 5.7 11.7 18.9 21.6 0.1 0.2 1.3 3.8 8.1 Guardianship 0.4 1.9 8.7 11.0 12.5 12.9 0.3 0.6 1.9 3.9 6.6	12.6 I
Guardianship 0.4 1.9 8.7 11.0 12.5 12.9 0.3 0.6 1.9 3.9 6.6	
· · · · · · · · · · · · · · · · · · ·	8.3
	1.6
Other 0.8 1.9 1.9 2.3 2.3 2.3 3.0 0.6 0.8 0.9 1.1	1.4
In Care 92.0 90.5 64.4 38.3 28.0 17.4 13.6 85.9 79.1 61.2 44.0 31.3	23.5 I

3 MONTHS 6 MONTHS 12 MONTHS 18 MONTHS 24 MONTHS 30 MONTHS 36 MONTHS 37 MONTHS 6 MONTHS 12 MONTHS 18 MONTHS 24 MONTHS 30 MONTHS 36 MONTHS 37 MONTHS 6 MONTHS 12 MONTHS 18 MONTHS 18 MONTHS 30 MONTHS 38 MONTHS 38 MONTHS 18 MONTHS 18 MONTHS 30 MONTHS 30 MONTHS 36 MONTHS 37 MONTHS 40 MONTHS 18 MONTHS 18 MONTHS 18 MONTHS 30 MONTHS 30 MONTHS 36 MONTHS 40 MONTHS

Note: These data are limited to cases in which a child spent eight days or more in foster care. These data include children in foster care regardless of court status.

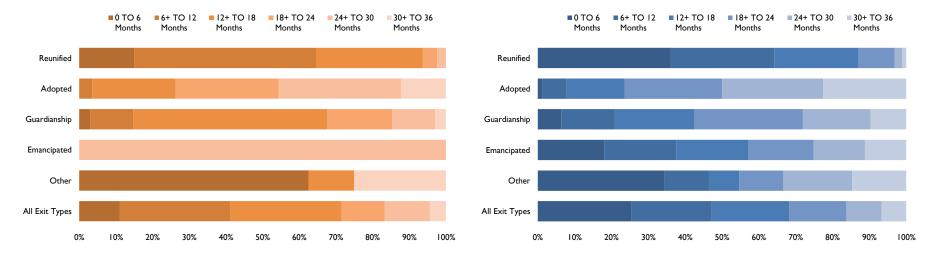
http://cssr.berkeley.edu/ucb\_childwelfare/P1.aspx

Area 2 Kings
Area 2 California

10.b. Percent Exiting Placement Within Specified Time Frames by Exit Type

For Children Entering Child Welfare Supervised Foster Care January 1, 2012 to December 31, 2012 and Exiting Within 36 Months

0 TO 6	6+ TO 12	12+ TO 18	18+ TO 24	24+ TO 30	30+ TO 36		0 TO 6	6+ TO 12	12+ TO 18	18+ TO 24	24+ TO 30	30+ TO 36	
Months	Months	Months	Months	Months	Months	Total (n)	Months	Months	Months	Months	Months	Months	Total (n)
l	Kings: 264 ent	ries: 228 (86%	) exited + 36 (	14%) in care a	t 36 mos.	1	c	California: 27	.431 entries: 2	2.510 (82%) ex	xited + 4.921 (18%	) in care at 36 r	nos.
15.0	49.6	29.1	3.9	2.4	0.0	127	36.0	28.1	22.8	9.9	2.1	1.0	14,616
0.0	3.5	22.8	28.1	33.3	12.3	57	1.2	6.5	15.9	26.4	27.4	22.6	4,454
2.9	11.8	52.9	17.6	11.8	2.9	34	6.4	14.5	21.7	29.5	18.3	9.7	2,508
0.0	0.0	0.0	0.0	100.0	0.0	2	18.0	19.5	19.5	17.8	13.9	11.2	482
62.5	0.0	12.5	0.0	0.0	25.0	8	34.4	12.0	8.2	12.0	18.7	14.7	450
11.0	30.3	30.3	11.8	12.3	4.4	228	25.4	21.8	21.0	15.5	9.5	6.7	22,510
						36							4,921
	15.0 0.0 2.9 0.0 62.5	Months   Months	Kings: 264 entries: 228 (86%)           15.0         49.6         29.1           0.0         3.5         22.8           2.9         11.8         52.9           0.0         0.0         0.0           62.5         0.0         12.5           11.0         30.3         30.3	Months         Months         Months         Months           Kings: 264 entries: 228 (86%) exited + 36 (         15.0         49.6         29.1         3.9           0.0         3.5         22.8         28.1           2.9         11.8         52.9         17.6           0.0         0.0         0.0         0.0           62.5         0.0         12.5         0.0           11.0         30.3         30.3         11.8	Months         Months         Months         Months         Months         Months           Kings: 264 entries: 228 (86%) exited + 36 (14%) in care a           15.0         49.6         29.1         3.9         2.4           0.0         3.5         22.8         28.1         33.3           2.9         11.8         52.9         17.6         11.8           0.0         0.0         0.0         0.0         100.0           62.5         0.0         12.5         0.0         0.0           11.0         30.3         30.3         11.8         12.3	Kings: 264 entries: 228 (86%) exited + 36 (14%) in care at 36 mos.           15.0         49.6         29.1         3.9         2.4         0.0           0.0         3.5         22.8         28.1         33.3         12.3           2.9         11.8         52.9         17.6         11.8         2.9           0.0         0.0         0.0         100.0         0.0           62.5         0.0         12.5         0.0         0.0         25.0           11.0         30.3         30.3         11.8         12.3         4.4	Kings: 264 entries: 228 (86%) exited + 36 (14%) in care at 36 mos.           15.0         49.6         29.1         3.9         2.4         0.0         127           0.0         3.5         22.8         28.1         33.3         12.3         57           2.9         11.8         52.9         17.6         11.8         2.9         34           0.0         0.0         0.0         0.0         100.0         0.0         2           62.5         0.0         12.5         0.0         0.0         25.0         8           11.0         30.3         30.3         11.8         12.3         4.4         228	Months         Months         Months         Months         Months         Months         Months         Total (n)         Months           Kings: 264 entries: 228 (86%) exited + 36 (14%) in care at 36 mos.         C           15.0         49.6         29.1         3.9         2.4         0.0         127         36.0           0.0         3.5         22.8         28.1         33.3         12.3         57         1.2           2.9         11.8         52.9         17.6         11.8         2.9         34         6.4           0.0         0.0         0.0         100.0         0.0         2         18.0           62.5         0.0         12.5         0.0         0.0         25.0         8         34.4           11.0         30.3         30.3         11.8         12.3         4.4         228         25.4	Months         Months         Months         Months         Months         Months         Total (n)         Months         Months           Kings: 264 entries: 228 (86%) exited + 36 (14%) in care at 36 mos.         California: 27,           15.0         49.6         29.1         3.9         2.4         0.0         127         36.0         28.1           0.0         3.5         22.8         28.1         33.3         12.3         57         1.2         6.5           2.9         11.8         52.9         17.6         11.8         2.9         34         6.4         14.5           0.0         0.0         0.0         100.0         0.0         2         18.0         19.5           62.5         0.0         12.5         0.0         0.0         25.0         8         34.4         12.0           11.0         30.3         30.3         11.8         12.3         4.4         228         25.4         21.8	Months         California: 27,431 entries: 2         2.8         2.8         2.8         2.8         2.8         2.8         2.8         2.8         2.8         2.8         2.8         2.8         2.8         2.8         2.9         34         6.4         14.5         21.7         2.0         2.0         3.4         6.4         14.5         21.7         2.5         4.2         2.0         3.4         4.2         2.0         8.2         4.2         4.2         2.0	Months         California: 27,431 entries: 22,510 (82%) e         9.9         9.9         9.9         9.9         9.9         9.9	Months         Months<	Months         Months<



Note: These data are limited to cases in which a child spent eight days or more in foster care. These data include children in foster care regardless of court status.

http://cssr.berkeley.edu/ucb\_childwelfare/P1.aspx

Data Source: California Child Welfare Indicators Project (CCWIP). University of California at Berkeley. CWS/CMS 2016 Quarter 1 Extract.

http://cssr.berkeley.edu/ucb\_childwelfare/

### Area 2 Kings Area 2 California

## 10.c. Percent Exiting Placement to Permanency Over Time by Exit Type For Children Entering Child Welfare Supervised Foster Care January 1, 2012 to December 31, 2012

	3 MONTHS	6 MONTHS	12 MONTHS	18 MONTHS	24 MONTHS	30 MONTHS	36 MONTHS	3 MONTHS	6 MONTHS	12 MONTHS	18 MONTHS	24 MONTHS	30 MONTHS	36 MONTHS
	Kings: Relative Placen	nent (N=120)						California: R	elative Place	ement (N=11,2	68)			
Reunified	5.8	5.8	26.7	44.2	45.8	46.7	46.7	8.3	14.3	31.0	44.6	50.2	51.3	51.7
Adopted			8.0	5.0	10.8	18.3	22.5	0.0	0.1	0.6	2.7	6.8	12.0	16.4
Guardianship			3.3	16.7	21.7	22.5	23.3	0.4	0.8	3.6	7.7	13.3	16.7	18.5
Emancipated						0.8	0.8	0.0	0.1	0.2	0.3	0.4	0.5	0.6
Other								0.1	0.2	0.3	0.4	0.4	0.5	0.6
In Care	94.2	94.2	69.2	34.2	21.7	11.7	6.7	91.1	84.4	64.3	44.3	28.9	18.9	12.3

	3 MONTHS	6 MONTHS	12 MONTHS	18 MONTHS	24 MONTHS	30 MONTHS	36 MONTHS	3 MONTHS	6 MONTHS	12 MONTHS	18 MONTHS	24 MONTHS	30 MONTHS	36 MONTHS
	Kings: Non-Relative F	Placement (N	=137)					California: N	Non-Relative	Placement (N	=15,472)			
Reunified	8.8	8.8	36.5	48.2	50.4	51.8	51.8	17.3	23.6	38.0	49.7	55.0	56.1	56.8
Adopted			0.7	6.6	13.1	20.4	21.9	0.2	0.3	1.8	4.8	9.5	13.6	16.9
Guardianship		0.7	0.7	2.2	2.2	4.4	4.4	0.3	0.5	0.8	1.3	2.0	2.5	2.7
Emancipated						0.7	0.7	0.2	0.5	1.0	1.5	1.9	2.2	2.4
Other	1.5	3.6	3.6	4.4	4.4	4.4	4.4	0.5	0.8	1.1	1.3	1.6	1.9	2.2
In Care	89.8	86.9	58.4	38.7	29.9	18.2	16.8	81.5	74.4	57.3	41.4	30.1	23.7	19.0

Note: These data are limited to cases in which a child spent eight days or more in foster care. These data include children in foster care regardless of court status.

http://cssr.berkeley.edu/ucb\_childwelfare/P1.aspx

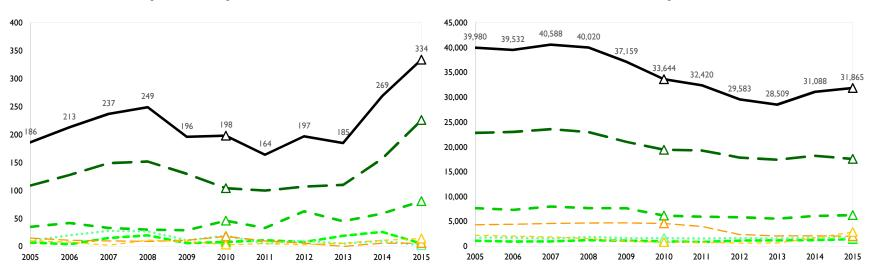
Point in Time

#### II. Exits From Child Welfare Supervised Foster Care

														i onit in Time
nterval													Time I:	2010
an I-Dec 31		* 2005	2006	2007	2008	2009	2010	2011	2012	2013	2014	2015	Time 2:	2015
														% Change
	Kings													
	Reunified	109	128	149	152	130	104	100	107	110	157	226		117.3%
	Adopted	35	42	33	30	29	46	33	63	45	59	81		76.1%
	Kin-GAP	7	4	15	20	6	8	- 11	8	19	26	5		-37.5%
	Other Guardianship	10	20	28	27	11	19	5	10	5	10	2		-89.5%
	Emancipated	15	Ш	10	9	11	18	10	6	0	6	6		-66.7%
	Other	10	8	2	11	9	3	5	3	6	H	14		366.7%
	Total	186	213	237	249	196	198	164	197	185	269	334		68.7%
													·	
	California													
	Reunified	22,853	23,036	23,583	22,992	21,047	19,440	19,284	17,867	17,427	18,238	17,598		-9.5%
	Adopted	7,704	7,344	8,004	7,703	7,647	6,173	5,956	5,844	5,546	6,099	6,282		1.8%
	Kin-GAP	1,103	938	972	1,238	1,100	975	862	1,155	1,199	1,244	1,444		48.1%
	Other Guardianship	1,767	1,735	1,556	1,871	1,644	1,623	1,556	1,660	1,581	1,707	1,671		3.0%
	Emancipated	4,331	4,427	4,582	4,696	4,711	4,611	3,982	2,380	2,088	2,120	2,015		-56.3%
	Other	2,222	2,052	1,891	1,520	1,010	822	780	677	668	1,680	2,855		247.3%
	Total	39,980	39,532	40,588	40,020	37,159	33,644	32,420	29,583	28,509	31,088	31,865		-5.3%
													·	

#### Kings: Children Exiting From Foster Care

#### California: Children Exiting From Foster Care



Notes: These data include child-welfare-supervised foster children (and exclude those supervised by probation and other agencies). These data include children regardless of length of stay in foster care and regardless of court status.

\*Listed years represent end year of interval. For example, interval Jul 1-Jun 30 and year 2006 represents data from Jul 1, 2005-Jun 30, 2006.

http://cssr.berkeley.edu/ucb\_childwelfare/Exits.aspx

#### **Endnotes and Links**



I. Court: Children in	Court Ordered	Family Maintenance (FM) and Court Dependent, Child Welfare Supervised Foster Care (FC), and Total
Data:	FM:	http://cssr.berkeley.edu/ucb_childwelfare/CaseServiceComponents.aspx
	FC:	http://cssr.berkeley.edu/ucb_childwelfare/PIT.aspx
Methodology:	FM:	http://cssr.berkeley.edu/cwscmsreports/methodologies/default.aspx?report=CaseServiceComponents
	FC:	http://cssr.berkeley.edu/cwscmsreports/methodologies/default.aspx?report=PIT

2.Voluntary: Children	in Voluntary F	amily Maintenance (FM) and Non Court Dependent, Child Welfare Supervised Foster Care (FC), and Total
Notes:	must be ret	blacement in foster care is both a federal IV-E and a state-funded option to court-ordered foster care. It is, however, time limited, no more than 180 days. At day 180, either the child curned to the custodial parent or a petition must be filed. California statute defines voluntary placement in WIC 16507.4,16507.6, and 11401.1. Federal authority to pay IV-E for lacements is in 42 USC 672 (a)(2)(A) and in (f) and (g). In California, a voluntary placement is considered voluntary Family Reunification (FR). A case plan is required and the parent is R services in order to resolve the issue requiring placement in the 180-day period.
Data:	FM:	http://cssr.berkeley.edu/ucb_childwelfare/CaseServiceComponents.aspx
	FC:	http://cssr.berkeley.edu/ucb_childwelfare/PIT.aspx
Methodology:	FM:	http://cssr.berkeley.edu/cwscmsreports/methodologies/default.aspx?report=CaseServiceComponents
	FC:	http://cssr.berkeley.edu/cwscmsreports/methodologies/default.aspx?report=PIT

3. Juvenile Dependency	Filings
Original, Subsequent, an	nd Total
Data:	Source: Judicial Branch Statistical Information System (JBSIS) data warehouse, data submitted and amended by the courts and loaded into the JBSIS database as of August 2014.
Methodology:	


4. Children in Court-Ordered Family Maintenance (FM)	
Pre-Placement, Post-Placement, and Total	
Data:	http://cssr.berkeley.edu/ucb_childwelfare/CaseServiceComponents.aspx
Methodology:	http://cssr.berkeley.edu/cwscmsreports/methodologies/default.aspx?report=CaseServiceComponents

5. Children Entering and Exiting Child Welfare Supervised Foster Care			
Notes:	Children Ente	Children Entering and Exiting are child-level counts. Children entering care more than once during the period will be counted once in entries. Similarly, if a child exits foster care more than once	
	during the period he or she is counted once. These analyses can be replicated on the dynamic site using the 'Children Entering' and 'Children Exiting' options.		
Data:	Entries:	http://cssr.berkeley.edu/ucb_childwelfare/Entries.aspx	
	Exits:	http://cssr.berkeley.edu/ucb_childwelfare/Exits.aspx	
Methodology:	Entries:	http://cssr.berkeley.edu/cwscmsreports/methodologies/default.aspx?report=Entries	
	Exits:	http://cssr.berkeley.edu/cwscmsreports/methodologies/default.aspx?report=Exits	

6. Children in Cou	urt Dependent, Child Welfare Supervised Foster Care, by Placement Type
Notes:	Includes only those children in court-ordered foster care. Placements are grouped into three categories: placements in family settings, placements in congregate care, Supervised Independent
	Living Program (SILP), and other placements. Family settings include Kin, County, Foster Family Agency (FFA), Guardian Dependent (GuardDep.), and Pre-Adopt. Placements in congregate car
l	include Group Home and Shelter. With the November 2014 version of these reports, SILP has been separated from the 'Other' category due to the increase in non-minor
	dependents. Other placements include Court Specified, Non-Foster-Care, Transitional Housing, Guardian - Other, Runaway, Trial Home Visit, and Other.
	Foster Family Agencies (FFAs) are private, nonprofit corporations that certify and provide placements for children in foster family homes. FFAs assign their own social workers to provide services to children and foster parents. For children placed in FFAs, county social workers retain case management responsibilities, including reports and recommendations to the juvenile dependency court. Although counties are required to find placements based on the child's needs, some counties turn to facilities such as FFAs due to a lack of alternative placement resources in other less restrictive facilities.
Data:	http://cssr.berkeley.edu/ucb_childwelfare/PIT.aspx
Methodology:	http://cssr.berkeley.edu/cwscmsreports/methodologies/default.aspx?report=PIT
7 In Care Rates 1	by Race and Ethnicity
	Children in the Population (For Children Ages 0-17)
	Children in Child Welfare Supervised Foster Care (For Children Ages 0-17)
	Children in Child Welfare Supervised Foster Care per 1,000 Children in the Population (For Children Ages 0-17)
	Population Data Source:
Notes:	Population Data Source: 2004-2009 - CA Dept. of Finance: 2000-2010 - Estimates of Race/Hispanics Population with Age & Gender Detail.

Data:	In Care Rates:	http://cssr.berkeley.edu/ucb_childwelfare/InCareRates.aspx
	Disparity Indices:	http://cssr.berkeley.edu/ucb_childwelfare/DisparityIndices.aspx
Methodology:	In Care Rates:	http://cssr.berkeley.edu/cwscmsreports/methodologies/default.aspx?report=InCareRates
	Disparity Indices:	http://cssr.berkeley.edu/cwscmsreports/methodologies/default.aspx?report=DisparityIndices

8. Percent Recurrence	of Maltreatment within Twelve Months	
For Children with a	For Children with a Substantiated Allegation during Twelve-month Period	
Notes:	This is Federal/CWS Outcomes Measure: Of all children who were victims of a substantiated maltreatment allegation during a 12-month reporting period, what percent were victims of another substantiated maltreatment allegation within 12 months of their initial report?  Denominator: The denominator is the number of children with at least one substantiated maltreatment allegation in a 12-month period.  Numerator: The numerator is the number of children in the denominator that had another substantiated maltreatment allegation within 12 months of their initial report. If there is a subsequent report of maltreatment within 14 days of the earlier report, it is not counted as recurrent maltreatment. Youth who are age 18 or more are excluded from the calculation of the indicator.  Performance: Performance for this measure is the numerator divided by the denominator, expressed as a percentage.	
Data:	http://cssr.berkeley.edu/ucb_childwelfare/S2.aspx	
Methodology:	http://cssr.berkeley.edu/cwscmsreports/methodologies/default.aspx?report=S2	



	dren with Re-entries within Twelve Months
For Children v	with Entries during Twelve-month Period and Subsequent Exits to Reunification or Guardianship within Twelve Months
Notes:	This is a Federal/CWS Outcomes Measure: Of all children who enter foster care in a 12-month period who discharged within 12 months to reunification, living with a relative(s), or guardianship what percent re-enter foster care within 12 months of their discharge?
	Denominator: The denominator is the number of children who entered foster care in a 12-month period who discharged within 12 months to reunification, or guardianship. Please note that this denominator does not include children discharged to adoption, who re-enter within 12 months. Children in foster care for less than 8 days or who enter or exit foster care at age 18 or more a excluded from the denominator.
	Numerator: The numerator is the number of children in the denominator who re-entered foster care within 12 months of their discharge from foster care. If a child re-enters foster care multip times within 12 months of when they left, only the first re-entry into foster care is selected.
	Performance: Performance for this measure is the numerator divided by the denominator, expressed as a percentage. A decrease in the percentage indicates an improvement in performance.
Data:	http://cssr.berkeley.edu/ucb_childwelfare/P4.aspx
Methodology:	http://cssr.berkeley.edu/cwscmsreports/methodologies/default.aspx?report=P4

10. Percent Exiting Place	ement to Permanency Over Time by Exit Type		
For Children Ente	ring Child Welfare Supervised Foster Care January 1, 2012 to December 31, 2012		
a. Total			
b. Within Specifie	d Time Frames		
c. By Relative Plac	c. By Relative Placement and Non-Relative Placement		
Notes:	Exits are based on end dates for placement episodes. Generally, exits to adoption, guardianship and emancipation coincide with termination of jurisdiction. Exits to reunification remain as open court cases if families are receiving court ordered post-placement family maintenance services.  For part (b), note that children and youth still in care at 36 months may exit in subsequent months. Once additional data become available, an updated lookadding '36+ to 42 months', for examplewould likely show different proportions within the specified time frames for some or all exit types and the total.  The analyses in part (c) can be replicated on the dynamic site: select both the 'Relative Guardian' and 'Relative Nonguardian' Last Caregiver Relationship options to match the 'Relative Placement' values reported here. Select Last Caregiver Relationships 'Nonrelative Guardian' and 'Nonrelative Nonguardian' to reproduce the 'Non-Relative Placement' values.		
Data:	http://cssr.berkeley.edu/ucb_childwelfare/P1.aspx		
Methodology:	http://cssr.berkeley.edu/cwscmsreports/methodologies/default.aspx?report=P1		

II. Exits From Chil	I I. Exits From Child Welfare Supervised Foster Care	
Notes:	Children Exiting to Emancipation is a child-level count. Children exiting care more than once during the period will be counted once. This analysis can be replicated on the dynamic site using the	
	'Children Exiting' option.	
Data:	http://cssr.berkeley.edu/ucb_childwelfare/Exits.aspx	
Methodology:	http://cssr.berkeley.edu/cwscmsreports/methodologies/default.aspx?report=Exits	