Judicial Council of California • Administrative Office of the Courts

455 Golden Gate Avenue · San Francisco, California 94102-3688 www.courts.ca.gov/policyadmin-invitationstocomment.htm

INVITATION TO COMMENT

SPR12-09

Title

Trial and Appellate Court Procedure: Addresses and Telephone Numbers of Parties and Attorneys

Proposed Rules, Forms, Standards, or Statutes Amend Cal. Rules of Court, rules 2.200, 8.32, 8.40, 8.204, 8.816, 8.883, and 8.928 and revise Information on Appeal Procedures for Limited Civil Cases (form APP-101-INFO), Information on Appeal Procedures for Misdemeanors (form CR-131-INFO), Information on Appeal Procedures for Infractions (form CR-141-INFO), and Notice of Change of Address (form MC-040)

Proposed by

Appellate Advisory Committee Hon. Kathryn Doi Todd, Chair

Court Technology Advisory Committee Hon. Ming W. Chin, Chair

Action Requested

Review and Submit Comments by Friday, June 15, 2012

Proposed Effective Date

January 1, 2013

Contact

Heather Anderson, 415-865-7691 heather.anderson@jud.ca.gov

Patrick O'Donnell, 415-865-7665 patrick.o'donnell@jud.ca.gov

Executive Summary and Origin

This is a revised version of a proposal that was circulated for public comment in spring 2011. The current California Rules of Court are inconsistent regarding the contact information that must be provided in documents filed by attorneys or self-represented parties in trial and appellate court proceedings and about notification of the court and other parties when this contact information changes. This proposal would amend these rules to require that attorneys and self-represented parties in both trial and appellate courts initially provide the same contact information, including e-mail addresses if available, and provide that changes in this information, including e-mail addresses, trigger a requirement that they notify the court and other parties. This proposal would also clarify that if multiple attorneys from the same law firm, corporation, or public law office are joining in a document filed in the Court of Appeal, the cover of the document must include the names and State Bar numbers for all of the attorneys, but the

The proposals have not been approved by the Judicial Council and are not intended to represent the views of the council, its Rules and Projects Committee, or its Policy Coordination and Liaison Committee.

These proposals are circulated for comment purposes only.

law firm, corporation, or public law office must designate only one attorney to receive notices and other communications from the court. This proposal originated from suggestions submitted by a Clerk of the Court of Appeal and by the California Appellate Court Clerks Association.

Background

Providing contact information

Currently, rule 2.111 requires that the first page of any document filed in a trial court include the name, mailing address, telephone number, fax number, and e-mail address (if available) of the attorney for the party on whose behalf the paper is presented, or of the party, if he or she is appearing in person. By contrast, rule 8.40, which applies in Supreme Court and Court of Appeal proceedings, requires that contact information be provided only in documents filed by an attorney and (through a cross-reference to rule 8.204) requires only the name, address, and telephone number of each attorney filing or joining in the document, not the fax number or e-mail address. The rules governing appellate division proceedings do not currently require the covers of briefs or other documents filed in the appellate division to include contact information for attorneys or self-represented litigants.

Updating contact information

Under rules 2.200, 8.32, and 8.816, an attorney or a party whose address changes while an action is pending must serve and file a written notice of the change of address. Rules 8.32 and 8.816 also specifically require that such a notice be served and filed if an attorney's or unrepresented party's telephone number changes. None of these three rules currently require notice when an attorney's or a party's fax number or e-mail address changes.

Prior Circulation

In spring 2011, the committees circulated a proposal that, among other things, would have amended rule 8.40 to require that attorneys and self-represented parties in appellate proceedings provide their e-mail addresses if available. Some of the comments received on this earlier proposal suggested that some attorneys—particularly those in criminal, juvenile, and family law cases—may have security and privacy concerns about having their e-mail addresses made public. These commentators pointed out that rule 9.7, relating to law practice, provides that e-mail addresses given to the State Bar by attorneys may not to be disclosed to the public without the attorneys' consent. These commentators suggested that the committees consider modifying the proposal to similarly give attorneys the option of providing their e-mail addresses to the courts and other counsel privately, without making the e-mail addresses public. Although, as discussed below, the committee considered the alternative of amending rule 8.40 to make providing e-mail addresses optional, the committee ultimately decided not to modify this aspect of the proposal, but instead to seek specific input on the benefits and burdens associated with requiring this

.

¹ However, rule 8.32 provides that the address and telephone number provided in the first document filed by an unrepresented party will be used as that party's address and telephone number of record.

information be provided on the cover of filed documents compared with allowing attorneys to provide this information to the court privately.

The proposal circulated in spring 2011 would also have amended rule 8.40 to provide that when multiple attorneys from the same law firm, corporation, or public law office are joining in a document filed in the appellate court, the cover of the document must include the name and contact information for only one attorney from that law firm, corporation, or public law office. The main reason for this proposed change was to reflect the general practice in the appellate courts of sending notices only to one attorney when there are multiple attorneys from the same firm, corporation, or public law office, but to give that firm, corporation, or public law office the chance to identify which of its attorneys it wants to receive notices. However, some of the comments received on this earlier proposal suggested that the intent of the proposed amendment may not have been sufficiently clear. In addition, one commentator noted that it is important for the appellate courts to have the names and State Bar numbers of all attorneys joining in the document in order to facilitate conflict checks by the courts. Based on these comments, the committee decided to revise the proposal and re-circulate the revised proposal for public comment.

Comments received on the earlier proposal also suggested that the committees consider revising the information sheets regarding superior court appellate proceedings to reflect the proposed rule changes. The committees agreed with this suggestion and have incorporated these suggested revisions into the current proposal.

The Proposal

This proposal is intended to provide significant efficiencies by ensuring that appellate courts and parties in appellate proceedings have complete and current contact information for both attorneys and self-represented parties, including e-mail addresses.

Providing contact information

This proposal would amend rule 8.40 to require that contact information be provided on all documents filed in the Supreme Court and Courts of Appeal, not just those filed by attorneys. In addition, to make it easier for rule users to find these general format requirements, this proposal would replace the cross-reference to rule 8.204 in rule 8.40 with the content of the requirements concerning cover information.

This proposal would also make several changes to what contact information is required on the covers of these documents. First, to ensure that appellate courts and parties have available fax numbers and e-mail addresses for attorneys and self-represented parties, this proposal would require that fax numbers and e-mail addresses be included on the covers of filed documents.

Second, this proposal would change the information that must be provided when multiple attorneys from the same law firm, corporation, or public law office are joining in a document.

Currently, rule 8.204 requires that the cover include the name and contact information for each attorney filing or joining in a document but need not include the State Bar number of any supervisor of the attorney responsible for the brief. With the new requirement to provide fax numbers and e-mail addresses, providing contact information for multiple attorneys from the same law firm, corporation, or public law office may result in a very crowded cover. Furthermore, this information is not needed by the courts and may create confusion about which attorney from the law firm, corporation, or public law office should receive notices or other communications in the case. It is the committees' understanding that the courts' current practice when multiple attorneys from the same law firm, corporation, or public law office are listed on a document is to send notices to only one of these attorneys. Sometimes, however, the attorney selected by the court may not be the one that the law firm, corporation, or public law office would prefer to receive notices or other communication about the case. This proposal would require the law firm, corporation, or public law office to designate one of the listed attorneys to receive notices or other communications from the court and would further provide that contact information need be given for only that attorney. This would allow the law firm, corporation, or public law office to determine which attorney should receive notices or other communications from the court and provide the court with clarity about to whom such communications should be sent. The designated attorney would be responsible for sharing information with other attorneys within the firm, corporation, or public law office involved in the case. To facilitate conflict checks by the courts, however, this proposal would require that the cover include the names and State Bar numbers of all attorneys joining in the document.

This proposal would also amend rule 8.816 to require that the first page of documents filed in the appellate division include the same type of contact information for attorneys or self-represented litigants as would be required under amended rule 8.40. In addition, it would add a cross-reference to this new requirement in the rules relating to briefs filed in the appellate division (rules 8.883 and 8.928) and revise the information sheets about appellate division proceedings (forms APP-101-INFO, CR-131-INFO, and CR-141-INFO) to reflect the change in this rule. These forms would be further revised to reflect current web addresses.

Updating contact information

To ensure that trial and appellate courts and parties have the current contact information for attorneys and self-represented parties, this proposal would amend rules 2.200, 8.32, and 8.816 to require that an attorney or self-represented party serve and file a notice whenever his or her mailing address, telephone number, fax number, or e-mail address changes. In addition, this proposal would clarify that rule 2.200 requires self-represented parties, rather than all parties, to provide notice of changes in their contact information. The optional judicial council form for notifying trial courts of a change in address—*Notice of Change of Address* (form MC-040)—would also be revised to reflect the rule amendments. The proposal would also amend rules 8.32 and 8.816 to delete as unnecessary and counterproductive the provision indicating what the clerk may do when a party fails to comply with the requirement to list the cases in which a change of contact information applies.

Proof of service on form MC-040

Page 2 of *Notice of Change of Address* (form MC-040) is an optional proof of service.² Currently, this proof-of-service page addresses only proof of service by first-class mail. There are many other permissible methods of service, including electronic service, and there are other, more recent stand-alone proof-of-service forms designed to accommodate these other methods of service (see, for example, *Proof of Service—Civil* (form POS-040)). As indicated below, the committees would appreciate comments on whether the proof of service on page 2 of form MC-040 should be deleted in favor of using the appropriate stand-alone proof of service or whether page 2 of form MC-040 should be updated to encompass other methods of service.

Alternatives considered

Based on the comments received on the proposal circulated in 2011, the committees considered the alternative of amending rule 8.40 to make providing e-mail addresses optional. Although the committees appreciated the comments noting that some attorneys might have security and privacy concerns about having their e-mail addresses made public, the committees noted that since 2007, rule 2.111 has required attorneys in the trial court proceedings to indicate their email addresses (if available) on the first page of all filed documents. The committees have received no information indicating that this requirement has been problematic for attorneys in those proceedings. The committees also note that use of e-mail as a method of communication is increasingly common and can reduce costs and delays in communications for both litigants and courts. Finally, the committees are concerned about potential administrative burdens for the trial and appellate courts if they were required to implement procedures giving attorneys the option of providing their e-mail addresses to the courts and other counsel privately, without making the email addresses public. The committees therefore ultimately decided not to modify this aspect of the proposal, but instead to seek specific input on the benefits and burdens associated with requiring this information be provided on the cover of filed documents compared with allowing attorneys to provide this information to the court privately.

Implementation Requirements, Costs, and Operational Impacts

This proposal should not create significant implementation requirements or costs for the courts. It should improve efficiency for both trial and appellate courts by ensuring that they have current and complete contact information, including e-mail addresses, for both attorneys and self-represented litigants in matters before them. It should also improve efficiency for appellate courts by ensuring that, when multiple attorneys from the same firm, corporation, or public law office join in a document, the court knows which attorney should receive notices from the court.

-

² Under rule 1.41, such proofs of service included on Judicial Council forms are solely for the convenience of the parties, and a party may use an included proof of service or any other proper proof of service.

Request for Specific Comments

In addition to comments on the proposal as a whole, the advisory committees are interested in comments on the following:

- Does the proposal appropriately address the stated purpose?
- What would be the benefits to courts and to attorneys of having e-mail addresses for attorneys on the covers of documents filed in appellate proceedings?
- What would be the burdens on courts if they were required to give attorneys the option of providing their e-mail addresses to the courts and other counsel privately, rather than on the cover of filed documents?
- What would be the burdens on attorneys if the e-mail addresses they provided to courts in appellate proceedings were on the cover of filed documents?
- Are there legitimate reasons that concerns about attorney security and privacy are heightened when comparing either:
 - Public access to attorney e-mail addresses and public access to attorney telephone numbers or regular mail addresses; or
 - Public access to attorney e-mail addresses in appellate proceedings and public access to attorney e-mail addresses in trial court proceedings?
- Should the proof of service on page 2 of form MC-040 be deleted in favor of using the appropriate stand-alone proof of service or should the proof of service on page 2 of form MC-040 be updated to encompass other methods of service?

The advisory committees also seek comments from *courts* on the following cost and implementation matters:

- Would the proposal provide cost savings? If so please quantify.
- What would the implementation requirements be for courts? For example, training staff
 (please identify position and expected hours of training), revising processes and procedures
 (please describe), changing docket codes in case management system, or modifying case
 management system.
- Would two months from Judicial Council approval of this proposal until its effective date provide sufficient time for implementation?
- How well would this proposal work in courts of different sizes?

Rules 2.200, 8.32, 8.40, 8.204, 8.816, 8.883 and 8.928 of the California Rules of Court would be amended, effective January 1, 2013, to read:

1 **Title 2. Trial Court Rules** 2 3 **Division 3. Filing and Service** 4 5 **Chapter 1. General Provisions** 6 7 Rule 2.200. Service and filing of notice of change of address or other contact information 8 9 An party or attorney or self-represented party whose mailing address, telephone number, fax 10 number, or if it was provided under rule 2.111(1), e-mail address changes while an action is pending must serve on all parties and file a written notice of the change of address. 11 12 13 14 Title 8. Appellate Rules 15 16 Division 1. Rules Relating to the Supreme Court and Courts of Appeal 17 18 **Chapter 1. General Provisions** 19 20 Article 2. Service, Filing, Form, and Number of Documents 21 22 Rule 8.32. Address and telephone number other contact information of record; notice of 23 change 24 25 Address and telephone number other contact information of record (a) 26 27 In any case pending before the court, the court will use the mailing address, and telephone 28 number, fax number, and e-mail address that an attorney or unrepresented party provides 29 on the first document filed in that case as the mailing address, and telephone number, fax 30 number, and e-mail address of record unless the attorney or unrepresented party files a 31 notice under (b). 32 33 **(b)** Notice of change 34 35 (1) An attorney or unrepresented party whose mailing address, or telephone number, fax 36 number, or e-mail address changes while a case is pending must promptly serve and 37 file a written notice of the change in the reviewing court in which the case is pending.

1 2

3 4

5

6 7

8 9

10

11

12

13

14

15

16

17

18

19

20

21

22

23

24 25

26 27

28 29

30 31

32 33

34 35 36

> 37 38

39

40

(2) The notice must specify the title and number of the case or cases to which it applies. If an attorney gives the notice, the notice must include the attorney's California State Bar number.

(c) Matters affected by notice

If the notice under (b) does not identify the case or cases in which the new address telephone number applies, the clerk may use the new address, or telephone number as the person's address telephone number of record in all pending and concluded cases.

(d)(c)Multiple addresses or other contact information

If an attorney or an unrepresented party has more than one mailing address, telephone number, fax number, or e-mail address, only one mailing address, telephone number, fax number, or e-mail address for that attorney or unrepresented party may be used in a given case

Rule 8.40. Form of filed documents

Cover information (c)

(a)-(b)***

- Except as provided in (2), The cover—or first page if there is no cover—of every (1) document filed by an attorney in a reviewing court must comply with rule 8.204(b)(10)(D). include the name, mailing address, telephone number, fax number, e-mail address (if available), and California State Bar number of each attorney filing or joining in the document, or of the party, if he or she is unrepresented. The inclusion of a fax number or e-mail address on any document does not constitute consent to service by fax or e-mail unless otherwise provided by law.
- If more than one attorney from a law firm, corporation, or public law office is **(2)** joining in the document, the name and State Bar number of each attorney joining in the document must be provided on the cover, but the law firm, corporation, or public law office must designate one attorney to receive notices and other communication in the case by placing an asterisk before that attorney's name on the cover and need provide the contact information specified under (1) for only that attorney.

1							
2	Chapter 2. Civil Appeals						
3							
4	Article 3. Briefs in the Court of Appeal						
5	ъ.	0.204					
6	Rule 8.204. Contents and form of briefs						
7 8	(a)	* *	*				
9	(a)	4- 4-					
10	(b)	Forn	n				
11	(2)	1011	.				
12		(1)–(9)				
13							
14		(10)	The cover, preferably of recycled stock, must be in the color prescribed by rule				
15			8.40(b) and, in addition to providing the cover information required by rule 8.40(c)				
16			must state:				
17							
18			(A) The title of the brief;				
19							
20			(B) The title, trial court number, and Court of Appeal number of the case;				
21							
22			(C) The names of the trial court and each participating trial judge; and				
23							
24			(D) The name, address, telephone number, and California State Bar number of				
25			each attorney filing or joining in the brief, but the cover need not state the ba				
26			number of any supervisor of the attorney responsible for the brief; and				
27							
28			(E)(D) The name of the party that each attorney on the brief represents.				
29		(11)	* * *				
30		(11)	* * *				
31 32	(c) 4	(e) * *	*				
33	(C)-((E) · ·					
34							
J +							

1 2	Division 2. Rules Relating to the Superior Court Appellate Division						
3	Chapter 1. General Rules Applicable to Appellate Division Proceedings						
4	2						
5	Rule 8.816. Address and telephone number other contact information of record; notice of						
6		chan	nge				
7							
8	(a)	Addı	ress and telephone number <u>other contact information</u> of record				
9 10		(1)	Export as provided in (2) the cover or first page if there is no cover of every				
11		<u>(1)</u>	Except as provided in (2), the cover—or first page if there is no cover—of every document filed in the appellate division must include the name, mailing address,				
12			telephone number, fax number, e-mail address (if available), and California State				
13			Bar number of each attorney filing or joining in the document, or of the party, if he				
14			or she is unrepresented. The inclusion of a fax number or e-mail address on any				
15			document does not constitute consent to service by fax or e-mail unless otherwise				
16			provided by law.				
17			•				
18		<u>(2)</u>	If more than one attorney from a law firm, corporation, or public law office is				
19			joining in the document, the name and State Bar number of each attorney joining in				
20			the document must be provided on the cover, but the law firm, corporation, or public				
21			law office must designate one attorney to receive notices and other communication				
22			in the case by placing an asterisk before that attorney's name on the cover and need				
23			provide the contact information specified under (1) for only that attorney.				
24							
25		<u>(3)</u>	In any case pending before the appellate division, the appellate division will use the				
26			mailing address, and telephone number, fax number, and e-mail address that an				
27			attorney or unrepresented party provides on the first document filed in that case as				
28			the <u>mailing</u> address, <u>and</u> telephone number, <u>fax number</u> , <u>and e-mail address</u> of				
29			record unless the attorney or unrepresented party files a notice under (b).				
30	(I-)	NI - 43 -					
31 32	(b)	Notic	ce of change				
33		(1)	An attorney or unrepresented party whose <u>mailing</u> address, and telephone number,				
34		(1)	fax number, or e-mail address changes while a case is pending must promptly serve				
35			and file a written notice of the change in the appellate division in which the case is				
36			pending.				
37			penang.				
38		(2)	The notice must specify the title and number of the case or cases to which it applies.				
39		()	If an attorney gives the notice, the notice must include the attorney's California State				
40			Bar number.				
41							

1 (c) Matters affected by notice 2 3 If the notice under (b) does not identify the case or cases in which the new address, or 4 telephone number applies, the clerk may use the new addressor telephone number as the 5 person's address telephone number, of record in all pending and concluded cases. 6 7 (d)(c) Multiple addresses or other contact information 8 9 If an attorney or unrepresented party has more than one mailing address, telephone number, fax number, or e-mail address, only one mailing address, telephone number, fax 10 11 number, and e-mail address may be used in a given case. 12 13 14 Chapter 4. Briefs, Hearing, and Decision in Limited Civil and Misdemeanor Appeals 15 16 Rule 8.883. Contents and form of briefs 17 * * * 18 (a) 19 20 **(b)** Length 21 22 (1)–(2) *** 23 The information listed on the coverin rule 8.204(b)(10), any table of contents or table 24 (3) 25 of authorities, the certificate under (1), and any signature block are excluded from 26 the limits stated in (1) or (2). 27 28 **(4)** 29 30 (c) **Form** 31 (1)–(7) *** 32 33 34 The cover—or first page if there is no cover—must include the information required (8) 35 by rule 8.816(a)(1). 36 37 (8)(9)***38 39 (9)(10) *** 40 (10)(11) * * * 41

```
1
 2
      (d)
            * * *
 3
 4
 5
                                 Chapter 5. Appeals in Infraction Cases
 6
 7
                      Article 3. Briefs, Hearing, and Decision in Infraction Appeals
 8
 9
10
      Rule 8.928. Contents and form of briefs
11
            * * *
12
      (a)
13
14
      (b)
           Length
15
16
            (1)–(2) ***
17
18
            (3)
                  The information listed on the coverin rule 8.204(b)(10), any table of contents or table
19
                  of authorities, the certificate under (1), and any signature block are excluded from
20
                  the limits stated in (1) or (2).
21
                  * * *
22
            (4)
23
24
           Form
      (c)
25
26
            (1)–(7) ***
27
                  The cover—or first page if there is no cover—must include the information required
28
            (8)
29
                  by rule 8.816(a)(1).
30
31
            (8)(9)***
32
33
            <del>(9)</del>(10) * * *
34
35
            <del>(10)</del>(11) * * *
36
             * * *
37
      (d)
38
39
```

Information on Appeal Procedures for Limited Civil Cases

GENERAL INFORMATION

1 What does this information sheet cover?

This information sheet tells you about appeals in limited civil cases. These are civil cases in which the amount of money claimed is \$25,000 or less.

If you are the party who is appealing (asking for the trial court's decision to be reviewed), you are called the APPELLANT, and you should read Information for the Appellant, starting on page 2. If you received notice that another party in your case is appealing, you are called the RESPONDENT and you should read Information for the Respondent, starting on page 11.

This information sheet does not cover everything you may need to know about appeals in limited civil cases. It is meant only to give you a general idea of the appeal process. To learn more, you should read rules 8.800–8.843 and 8.880–8.891 of the California Rules of Court, which set out the procedures for limited civil appeals. You can get these rules at any courthouse or county law library or online at www.courts.ca.gov/rules.htm.

² What is an appeal?

An appeal is a request to a higher court to review a decision made by a judge or jury in a lower court. In a limited civil case, the court hearing the appeal is the appellate division of the superior court and the lower court—called the "trial court" in this information sheet—is the superior court.

It is important to understand that **an appeal is NOT a new trial**. The appellate division will not consider new evidence, such as the testimony of new witnesses or new exhibits. The appellate division's job is to review a record of what happened in the trial court and the trial court's decision to see if certain kinds of legal errors were made:

For information about appeal procedures in other kinds of cases, see:

- Information on Appeal Procedures for Unlimited Civil Cases (form APP-001)
- Information on Appeal Procedures for Infractions (form CR-141-INFO)
- Information on Appeal Procedures for Misdemeanors (form CR-131-INFO)

You can get these forms at any courthouse or county law library or online at www.courts.ca.gov/forms.htm.

Prejudicial error: The appellant (the party who is appealing) may ask the appellate division to determine if an error was made about either the law or court procedures in the case that caused substantial harm to the appellant (this is called "prejudicial error").

Prejudicial error can include things like errors made by the judge about the law, errors or misconduct by the lawyers, incorrect instructions given to the jury, and misconduct by the jury that harmed the appellant. When it conducts its review, the appellate division presumes that the judgment, order, or other decision being appealed is correct. It is the responsibility of the appellant to show the appellate division that an error was made and that the error was harmful.

• No substantial evidence: The appellant may also ask the appellate division to determine if there was substantial evidence supporting the judgment, order, or other decision being appealed. When it conducts its review, the appellate division only looks to see if there was evidence that reasonably supports the decision. The appellate division generally will not reconsider the jury's or trial court's conclusion about which side had more or stronger evidence or whether witnesses were telling the truth or lying.

The appellate division generally will not overturn the judgment, order, or other decision being appealed unless the record clearly shows that one of these legal errors was made.



Information on Appeal Procedures for Limited Civil Cases



Do I need a lawyer to represent me in an appeal?

You do not have to have a lawyer; if you are an individual (rather than a corporation, for example), you are allowed to represent yourself in an appeal in a limited civil case. But appeals can be complicated and you will have to follow the same rules that lawyers have to follow. If you have any questions about the appeal procedures, you should talk to a lawyer.

If you decide not to use a lawyer, you must put your address, telephone number, fax number, and e-mail address (if available) on the first page of every document you file with the court and let the court know if this contact information changes so that the court can contact you if needed.

4) Where can I find a lawyer to help me with my appeal?

You have to hire your own attorney if you want one. You can get information about finding an attorney on the California Courts Online Self-Help Center at www.courts.ca.gov/selfhelp.htm in the Getting Started section.

INFORMATION FOR THE APPELLANT

This part of the information sheet is written for the appellant—the party who is appealing the trial court's decision. It explains some of the rules and procedures relating to appealing a decision in a limited civil case. The information may also be helpful to the respondent. Additional information for respondents can be found starting on page 11 of this information sheet.



Who can appeal?

Only a party in the trial court case can appeal a decision in that case. You may not appeal on behalf of a friend, a spouse, a child, or another relative unless you are a legally appointed representative of that person (such as the person's guardian or conservator).

Can I appeal any decision the trial court made?

No. Generally, you can only appeal the final judgment the decision at the end that decides the whole case. Other rulings made by the trial court before the final judgment generally cannot be separately appealed but can be reviewed only later as part of an appeal of the final judgment. There are a few exceptions to this general rule. Code of Civil Procedure section 904.2 lists a few types of orders in a limited civil case that can be appealed right away. These include orders that:

- Change or refuse to change the place of trial (venue)
- Grant a motion to quash service of summons or grant a motion to stay or dismiss the action on the ground of inconvenient forum
- Grant a new trial or deny a motion for judgment notwithstanding the verdict
- Discharge or refuse to discharge an attachment or grant a right to attach
- Grant or dissolve an injunction or refuse to grant or dissolve an injunction
- Appoint a receiver
- Are made after final judgment in the case

(You can get a copy of Code of Civil Procedure section 904.2 at www.leginfo.ca.gov/calaw.html.)



How do I start my appeal?

First, you must serve and file a notice of appeal. The notice of appeal tells the other party or parties in the case and the trial court that you are appealing the trial court's decision. You may use Notice of Appeal/Cross-Appeal (Limited Civil Case) (form APP-102) to prepare a notice of appeal in a limited civil case. You can get form APP-102 at any courthouse or county law library or online at www.courts.ca.gov/forms.htm.



Information on Appeal Procedures for Limited Civil Cases



8) How do I "serve and file" the notice of appeal?

"Serve and file" means that you must:

- Have somebody over 18 years old who is not a party to the case—so not you—mail or deliver ("serve") the notice of appeal to the other party or parties in the way required by law.
- Make a record that the notice of appeal has been served. This record is called a "proof of service." Proof of Service (Appellate Division) (form APP-109) can be used to make this record. The proof of service must show who served the notice of appeal, who was served with the notice of appeal, how the notice of appeal was served (by mail or in person), and the date the notice of appeal was served.
- Bring or mail the original notice of appeal and the proof of service to the trial court that issued the judgment, order, or other decision you are appealing. You should make a copy of the notice of appeal you are planning to file for your own records before you file it with the court. It is a good idea to bring or mail an extra copy of the notice of appeal to the clerk when you file your original and ask the clerk to stamp this copy to show that the original has been filed.

You can get more information about how to serve court papers and proof of service from What Is Proof of Service? (form APP-109-INFO) and on the California Courts Online Self-Help Center at www.courts.ca.gov/selfhelp-serving.htm.

Is there a deadline to file my notice of appeal?

Yes. In a limited civil case, except in the very limited circumstances listed in rule 8.823, you must file your notice of appeal within 30 days after the trial court clerk mails or a party serves either a document called a "Notice of Entry" of the trial court judgment or a filestamped copy of the judgment or within 90 days after entry of the judgment, whichever is earlier. This deadline for filing the notice of appeal cannot be extended. If your notice of appeal is late, the appellate division will not be able to consider your appeal.

10) Do I have to pay to file an appeal?

Yes. Unless the court waives this fee, you must pay a fee for filing your notice of appeal. You can ask the clerk of the court where you are filing the notice of appeal what the fee is or look at Government Code section 70621. (You can get a copy of this law at www.leginfo.ca.gov .calaw.html.) If you cannot afford to pay the fee, you can ask the court to waive it. To do this, you must fill out and file a Request to Waive Court Fees (form FW-001). You can get form FW-001 at any courthouse or county law library or online at www.courts.ca.gov/forms.htm. You can file this application either before you file your notice of appeal or with your notice of appeal. The court will review this application to determine if you are eligible for a fee waiver.

(11) If I file a notice of appeal, do I still have to do what the trial court ordered me to do?

Filing a notice of appeal does NOT automatically postpone most judgments or orders, such as those requiring you to pay another party money or to deliver property to another party (see Code of Civil Procedure sections 917.1-917.9 and 1176; you can get a copy of these laws at www.leginfo.ca.gov.calaw.html). These kinds of judgments or orders will be postponed, or "stayed," only if you request a stay and the court grants your request. In most cases, other than unlawful detainer cases in which the trial court's judgment gives a party possession of the property, if the trial court denies your request for a stay, you can apply to the appellate division for a stay. If you do not get a stay and you do not do what the trial court ordered you to do, court proceedings to collect the money or otherwise enforce the judgment or order may be started against you.



What do I need to do after I file my notice of appeal?

You must ask the clerk of the trial court to prepare and send the official record of what happened in the trial court in your case to the appellate division.

Since the appellate division judges were not there to see what happened in the trial court, an official record of what happened must be prepared and sent to the appellate division for its review. You can use *Notice*



Information on Appeal Procedures for Limited Civil Cases

Designating Record on Appeal (Limited Civil Case) (form APP-103) to ask the trial court to prepare this record. You can get form APP-103 at any courthouse or county law library or online at www.courts.ca.gov/forms.htm.

You must serve and file this notice designating the record on appeal within 10 days after you file your notice of appeal. "Serving and filing" this notice means that you must:

- Have somebody over 18 years old who is not a party to the case—so not you—mail or deliver ("serve") the notice to the other party or parties in the way required by law.
- Make a record that the notice has been served. This record is called a "proof of service." *Proof of Service (Appellate Division)* (form APP-109) can be used to make this record. The proof of service must show who served the notice, who was served with the notice, how the notice was served (by mail or in person), and the date the notice was served.
- Bring or mail the original notice and the proof of service to the trial court that issued the judgment, order, or other decision you are appealing. You should make a copy of the notice you are planning to file for your own records before you file it with the court. It is a good idea to bring or mail an extra copy of the notice to the clerk when you file your original and ask the clerk to stamp this copy to show that the original has been filed.

You can get more information about how to serve court papers and proof of service from *What Is Proof of Service?* (form APP-109-INFO) and on the California Courts online Self-Help Center at www.courts.ca.gov/selfhelp-serving.htm.

(13) What is the official record of the trial court proceedings?

There are three parts of the official record:

- a. A record of the documents filed in the trial court (other than exhibits)
- b. A record of what was said in the trial court (this is called the "oral proceedings")

c. Exhibits that were admitted in evidence, refused, or lodged (temporarily placed with the court) in the trial court

Read below for more information about these parts of the record.

a. Record of the documents filed in the trial court

The first part of the official record of the trial court proceedings is a record of the documents that were filed in the trial court. There are three ways in which a record of the documents filed in the trial court can be prepared for the appellate division:

- (1) A clerk's transcript
- (2) The original trial court file or
- (3) An agreed statement

Read below for more information about these options.

(1) Clerk's transcript

Description: A clerk's transcript is a record of the documents filed in the trial court prepared by the clerk of the trial court.

Contents: Certain documents, such as the notice of appeal and the trial court judgment or order being appealed, must be included in the clerk's transcript. These documents are listed in rule 8.832(a) of the California Rules of Court and in Notice Designating Record on Appeal (Limited Civil Case) (form APP-103).

If you want any documents other than those listed in rule 8.832(a) to be included in the clerk's transcript, you must tell the trial court in your notice designating the record on appeal. You can use form APP-103 to do this. You will need to identify each document you want included in the clerk's transcript by its title and filing date or, if you do not know the filing date, the date the document was signed.



Information on Appeal Procedures for Limited Civil Cases

If you—the appellant—request a clerk's transcript, the respondent also has the right to ask the clerk to include additional documents in the clerk's transcript. If this happens, you will be served with a notice saying what other documents the respondent wants included in the clerk's transcript.

Cost: The appellant is responsible for paying for preparing a clerk's transcript. The trial court clerk will send you a bill for the cost of preparing an original and one copy of the clerk's transcript. You must do one of the following things within 10 days after the clerk sends this bill or the appellate division may dismiss your appeal:

- Pay the bill.
- Ask the court to waive the cost because you cannot afford to pay. To do this, you must fill out and file a *Request to Waive Court Fees* (form FW-001). You can get form FW-001 at any courthouse or county law library or online at www.courts.ca.gov/forms.htm. The court will review this application to determine if you are eligible for a fee waiver.
- Give the court a copy of a court order showing that your fees in this case have already been waived by the court.

Completion and delivery: After the cost of preparing the clerk's transcript has been paid or waived, the trial court clerk will compile the requested documents into a transcript format and forward the original clerk's transcript to the appellate division for filing. The trial court clerk will send you a copy of the transcript. If the respondent bought a copy, the clerk will also send a copy of the transcript to the respondent.

(2) Trial court file

When available: If the court has a local rule allowing this, the clerk can send the appellate division the original trial court file instead of a clerk's transcript (see rule 8.833 of the California Rules of Court).

Cost: As with a clerk's transcript, the appellant is responsible for paying for preparing the trial court file. The trial court clerk will send you a bill for this preparation cost. You must do one of the following things within 10 days after the clerk sends this bill or the appellate division may dismiss your appeal:

- Pay the bill.
- Ask the court to waive the cost because you cannot afford to pay. To do this, you must fill out and file a *Request to Waive Court Fees* (form FW-001). You can get form FW-001 at any courthouse or county law library or online at www.courts.ca.gov/forms.htm. The court will review this application to determine if you are eligible for a fee waiver.
- Give the court a copy of a court order showing that your fees in this case have already been waived by the court.

Completion and delivery: After the cost of preparing the trial court file has been paid or waived, the trial court clerk will send the file and a list of the documents in the file to the appellate division. The trial court clerk will also send a copy of the list of documents to the appellant and respondent so that you can put your own files of documents from the trial court in the correct order.

(3) Agreed statement

Description: An agreed statement is a summary of the trial court proceedings agreed to by the parties (see rule 8.836 of the California Rules of Court).

When available: If you and the respondent agree to this, you can use an agreed statement instead of a clerk's transcript. To do this, you must attach to your agreed statement all of the documents that are required to be included in a clerk's transcript. If you choose this alternative, you must file with your notice designating the record on appeal either the agreed statement or a written agreement with the respondent (a "stipulation"), stating that you are trying to



Information on Appeal Procedures for Limited Civil Cases

agree on a statement. Within the next 30 days, you must then file the agreed statement or tell the court that you were unable to agree on a statement and file a new notice designating the record.

b. Record of what was said in the trial court (the "oral proceedings")

The second part of the official record of the trial court proceedings is a record of what was said in the trial court (this is called a record of the "oral proceedings"). You do not *have* to send the appellate division a record of the oral proceedings. But if you want to raise any issue in your appeal that would require the appellate division to consider what was said in the trial court, the appellate division will need a record of those oral proceedings. For example, if you are claiming that there was not substantial evidence supporting the judgment, order, or other decision you are appealing, the appellate division will need a record of the oral proceedings.

You are responsible for deciding how the record of the oral proceedings will be provided and, depending on what option you select and your circumstances, you may also be responsible for paying for preparing this record or for preparing an initial draft of the record. If you do not take care of these responsibilities, a record of the oral proceedings in the trial court will not be prepared and sent to the appellate division. If the appellate division does not receive this record, it will not be able to review any issues that are based on what was said in the trial court.

In a limited civil case, you can use *Notice Designating Record on Appeal (Limited Civil Case)* (form APP-103) to tell the court whether you want a record of the oral proceedings and, if so, the form of the record that you want to use. You can get form APP-103 at any courthouse or county law library or online at www.courts.ca.gov/forms.htm.

There are four ways in which a record of the oral proceedings can be prepared for the appellate division:

(1) If you or the other party arranged to have a court reporter there during the trial court proceedings, the reporter can prepare a record, called a "reporter's transcript."

- (2) If the proceedings were officially electronically recorded, the trial court can have a transcript prepared from that recording or, if the court has a local rule permitting this and you and the other party agree ("stipulate") to this, you can use the *official electronic recording* itself instead of a transcript.
- (3) You can use an agreed statement.
- (4) You can use a statement on appeal.

Read below for more information about these options.

(1) Reporter's transcript

Description: A reporter's transcript is a written record (sometimes called a "verbatim" record) of the oral proceedings in the trial court prepared by a court reporter. Rule 8.834 of the California Rules of Court establishes the requirements relating to reporter's transcripts.

When available: If a court reporter was there in the trial court and made a record of the oral proceedings, you can choose ("elect") to have the court reporter prepare a reporter's transcript for the appellate division. In most limited civil cases, however, a court reporter will not have been there unless you or another party in your case made specific arrangements to have a court reporter there. Check with the court to see if a court reporter made a record of the oral proceedings in your case before choosing this option.

Contents: If you elect to use a reporter's transcript, you must identify by date (this is called "designating") what proceedings you want to be included in the reporter's transcript. You can use the same form you used to tell the court you wanted to use a reporter's transcript—Notice Designating Record on Appeal (Limited Civil Case) (form APP-103)—to do this.

If you elect to use a reporter's transcript, the respondent also has the right to designate additional proceedings to be included in the reporter's transcript. If you elect to proceed without a reporter's transcript, however, the

Information on Appeal Procedures for Limited Civil Cases

respondent may not designate a reporter's transcript without first getting an order from the appellate division.

Cost: The appellant is responsible for paying for preparing a reporter's transcript. The trial court clerk or the court reporter will notify you of the cost of preparing an original and one copy of the reporter's transcript. You must deposit payment for this cost with the trial court clerk within 10 days after this notice is sent.

Unlike the fee for filing the notice of appeal and the costs for preparing a clerk's transcript, the court cannot waive the fee for preparing a reporter's transcript. If you are represented by a lawyer in your appeal, a special fund, called the Transcript Reimbursement Fund, may be able to help pay for the transcript. However, there is no financial help available for parties who are not represented by lawyers. If you are unable to pay the cost of a reporter's transcript, a record of the oral proceedings can be prepared in other ways, by using an agreed statement or a statement on appeal, which are described below.

Completion and delivery: After the cost of preparing the reporter's transcript has been deposited, the court reporter will prepare the transcript and submit it to the trial court clerk. The trial court clerk will submit the original transcript to the appellate division and send you a copy of the transcript. If the respondent has purchased it, a copy of the reporter's transcript will also be mailed to the respondent.

(2) Official electronic recording or transcript

When available: In some limited civil cases, the trial court proceedings were officially recorded on approved electronic recording equipment. If your case was officially recorded, you can choose ("elect") to have a transcript prepared from the recording. Check with the trial court to see if the oral proceedings in your case were officially electronically recorded before you choose this option. If the court has a local rule permitting this and all the parties agree ("stipulate"), a copy of an official electronic recording itself can be used as the record, instead of preparing a transcript. If you

choose this option, you must attach a copy of this agreement ("stipulation") to your notice designating the record on appeal.

Cost: The appellant is responsible for paying for preparing this transcript or making a copy of the official electronic recording. If you cannot afford to pay this cost, you can ask the court to waive it. To do this, you must fill out and file a Request to Waive Court Fees (form FW-001). You can get form FW-001 at any courthouse or county law library or online at www.courts.ca.gov/forms.htm. The court will review this application to determine if you are eligible for a fee waiver.

Completion and delivery: After the estimated cost of the transcript or official electronic recording has been paid or waived, the clerk will have the transcript or copy of the recording prepared. When the transcript is completed or the copy of the official electronic recording is prepared, the clerk will send it to the appellate division.

(3) Agreed statement

Description: An agreed statement is a written summary of the trial court proceedings agreed to by all the parties.

When available: If the trial court proceedings were not recorded either by a court reporter or by official electronic recording equipment or if you do not want to use one of these options, you can choose ("elect") to use an agreed statement as the record of the oral proceedings (please note that it may take more of your time to prepare an agreed statement than to use either a reporter's transcript or official electronic recording, if they are available).

Contents: An agreed statement must explain what the trial court case was about, describe why the appellate division is the right court to consider an appeal in this case (why the appellate division has "jurisdiction"), and describe the rulings of the trial court relating to the points to be raised on appeal. The statement should include only those facts that you and the other parties think are needed to decide the appeal.



Information on Appeal Procedures for Limited Civil Cases

Preparation: If you elect to use this option, you must file the agreed statement with your notice designating the record on appeal or, if you and the other parties need more time to work on the statement, you can file a written agreement with the other parties (called a "stipulation") stating that you are trying to agree on a statement. If you file this stipulation, within the next 30 days you must either file the agreed statement or tell the court that you and the other parties were unable to agree on a statement and file a new notice designating the record.

(4) Statement on appeal

Description: A statement on appeal is a summary of the trial court proceedings that is approved by the trial court judge who conducted those proceedings (the term "judge" includes commissioners and temporary judges).

When available: If the trial court proceedings were not recorded either by a court reporter or by official electronic recording equipment or if you do not want to use one of these options, you can choose ("elect") to use a statement on appeal as the record of the oral proceedings (please note that it may take more of your time to prepare a statement on appeal than to use either a reporter's transcript or official electronic recording, if they are available).

Contents: A statement on appeal must include a summary of the oral proceedings that the appellant believes necessary for the appeal and a summary of the trial court's decision. It must also include a statement of the points the appellant is raising on appeal (see rule 8.837 of the California Rules of Court for more information about what must be included in a statement on appeal and the procedures for preparing a statement. You can get a copy of this rule at any courthouse or county law library or online at www.courts.ca.gov/rules.htm).

Preparing a proposed statement: If you elect to use a statement on appeal, you must prepare a proposed statement. If you are not represented by a lawyer, you must use *Proposed Statement on Appeal (Limited Civil Case)* (form APP-104) to prepare your proposed statement. You can get

form APP-104 at any courthouse or county law library or online at www.courts.ca.gov/forms.htm.

Serving and filing a proposed statement: You must serve and file the proposed statement with the trial court within 20 days after you file your notice designating the record. "Serve and file" means that you must:

- Have somebody over 18 years old who is not a
 party to the case—so not you—mail or deliver
 ("serve") the proposed statement to the
 respondent in the way required by law.
- Make a record that the proposed statement has been served. This record is called a "proof of service." *Proof of Service (Appellate Division)* (form APP-109) can be used to make this record. The proof of service must show who served the proposed statement, who was served with the proposed statement, how the proposed statement was served (by mail or in person), and the date the proposed statement was served.
- File the original proposed statement and the proof of service with the trial court. You should make a copy of the proposed statement you are planning to file for your own records before you file it with the court. It is a good idea to bring or mail an extra copy of the proposed statement to the clerk when you file your original and ask the clerk to stamp this copy to show that the original has been filed.

You can get more information about how to serve court papers and about proof of service from *What Is Proof of Service?* (form APP-109-INFO) and on the California Courts Online Self-Help Center at www.courts.ca.gov/selfhelp-serving.htm.

Review and modifications: The respondent has 10 days from the date you serve your proposed statement to serve and file proposed changes (called "amendments") to this statement. The trial court judge then reviews both your proposed statement and any proposed amendments filed by the respondent and makes any corrections or modifications to the statement that are needed to make sure that the statement provides a complete and accurate summary of the trial court proceedings.



Information on Appeal Procedures for Limited Civil Cases

Completion and certification: If the judge makes any corrections or modifications to the proposed statement, the corrected or modified statement will be sent to you and the respondent for your review. If you disagree with anything in the judge's statement, you have 10 days from the date the statement is sent to you to serve and file objections to the statement. The judge then reviews any objections, makes any additional corrections to the statement, and certifies the statement as a complete and accurate summary of the trial court proceedings.

Sending statement to the appellate division: Once the trial court judge certifies the statement on appeal, the trial court clerk will send the statement to the appellate division along with any record of the documents filed in the trial court.

c. Exhibits

The third part of the official record of the trial court proceeding is the exhibits, such as photographs, documents, or other items that were admitted in evidence, refused, or lodged (temporarily placed with the court) in the trial court. Exhibits are considered part of the record on appeal, but the clerk will not include any exhibits in the clerk's transcript unless you ask that they be included in your notice designating the record on appeal. *Notice Designating Record on Appeal (Limited Civil Case)* (form APP-103), includes a space for you to make this request.

You also can ask the trial court to send original exhibits to the appellate division at the time briefs are filed (see rule 8.843 for more information about this procedure and see below for information about briefs).

Sometimes, the trial court returns an exhibit to a party at the end of the trial. If the trial court returned an exhibit to you or another party and you or the other party ask for that exhibit to be included in the clerk's transcript or sent to the appellate division, the party who has the exhibit must deliver that exhibit to the trial court clerk as soon as possible.

14

What happens after the official record has been prepared?

As soon as the record on appeal is complete, the clerk of the trial court will send it to the appellate division. When the appellate division receives the record, it will send you a notice telling you when you must file your brief in the appellate division.

(15)

What is a brief?

Description: A "brief" is a party's written description of the facts in the case, the law that applies, and the party's argument about the issues being appealed. If you are represented by a lawyer in your appeal, your lawyer will prepare your brief. If you are not represented by a lawyer, you will have to prepare your brief yourself. You should read rules 8.882–8.884 of the California Rules of Court, which set out the requirements for preparing, serving, and filing briefs in limited civil appeals, including requirements for the format and length of these briefs. You can get copies of these rules at any courthouse or county law library or online at www.courts.ca.gov/rules.htm.

Contents: If you are the appellant, your brief, called an "appellant's opening brief," must clearly explain what you believe are the legal errors made in the trial court. Your brief must refer to the exact places in the clerk's transcript and the reporter's transcript (or the other forms of the record you are using) that support your argument. Remember that an appeal is not a new trial. The appellate division will not consider new evidence, such as the testimony of new witnesses or new exhibits so do not include any new evidence in your brief.

Serving and filing: You must serve and file your brief in the appellate division by the deadline the court set in the notice it sent you, which is usually 30 days after the record is filed in the appellate division. "Serve and file" means that you must:

- Have somebody over 18 years old who is not a party to the case—so not you—mail or deliver ("serve") the brief to the other parties in the way required by law.
- Make a record that the brief has been served. This
 record is called a "proof of service." *Proof of Service*(Appellate Division) (form APP-109) can be used to
 make this record. The proof of service must show



Information on Appeal Procedures for Limited Civil Cases

who served the brief, who was served with the brief, how the brief was served (by mail or in person), and the date the brief was served.

• File the original brief and the proof of service with the appellate division. You should make a copy of the brief you are planning to file for your own records before you file it with the court. It is a good idea to bring or mail an extra copy of the brief to the clerk when you file your original and ask the clerk to stamp this copy to show that the original has been filed.

You can get more information about how to serve court papers and about proof of service from *What Is Proof of Service?* (form APP-109-INFO) and on the California Courts Online Self-Help Center at www.courts.ca.gov/selfhelp-serving.htm.

You and the other parties can agree (stipulate) to extend the time for filing this brief by up to 30 days (see rule 8.882(b) for requirements for these agreements). You can also ask the court to extend the time for filing this brief if you can show good cause for an extension (see rule 8.811(b) for a list of the factors the court will consider in deciding whether there is good cause for an extension). You can use *Application for Extension of Time to File Brief (Limited Civil Case)* (form APP-106) to ask the court for an extension.

If you do not file your brief by the deadline set by the appellate division, the court may dismiss your appeal.

(16) What happens after I file my brief?

Within 30 days after you serve and file your brief, the respondent may, but is not required to, respond by serving and filing a respondent's brief. If the respondent does not file a brief, the appellant does not automatically win the appeal. The court will decide the appeal on the record, the appellant's brief, and any oral argument by the appellant.

If the respondent files a brief, within 20 days after the respondent's brief was filed, you may, but are not required to, file another brief replying to the respondent's brief. This is called a "reply brief."

17

What happens after all the briefs have been filed?

Once all the briefs have been filed or the time to file them has passed, the appellate division will notify you of the date for oral argument in your case.

(18) What is "oral argument?"

"Oral argument" is the parties' chance to explain their arguments to the appellate division judges in person. You do not have to participate in oral argument if you do not want to; you can notify the appellate division that you want to "waive" oral argument. If all parties waive oral argument, the judges will decide your appeal based on the briefs and the record that were submitted. But if one party waives oral argument and another party or parties does not, the appellate division will hold oral argument with the party or parties who did not waive it.

If you do choose to participate in oral argument, you will have up to 10 minutes for your argument unless the appellate division orders otherwise. Remember that the judges will have already read the briefs, so you do not need to read your brief to the judges. It is more helpful to tell the judges what you think is most important in your appeal or ask the judges if they have any questions you could answer.

(19) What happens after oral argument?

After oral argument is held (or the date it was scheduled passes if all the parties waive oral argument), the judges of the appellate division will make a decision about your appeal. The appellate division has 90 days after the date scheduled for oral argument to decide the appeal. The clerk of the court will mail you a notice of the appellate division's decision.

What should I do if I want to give up my appeal?

If you decide you do not want to continue with your appeal, you must file a written document with the appellate division notifying it that you are giving up (this is called "abandoning") your appeal. You can use *Abandonment of Appeal (Limited Civil Case)* (form APP-107) to file this notice in a limited civil case. You can get form APP-107 at any courthouse or county law library or online at www.courts.ca.gov/forms.htm.



Information on Appeal Procedures for Limited Civil Cases

INFORMATION FOR THE RESPONDENT

This section of this information sheet is written for the respondent—the party responding to an appeal filed by another party. It explains some of the rules and procedures relating to responding to an appeal in a limited civil case. The information may also be helpful to the appellant.

I have received a notice of appeal from another party. Do I need to do anything?

You do not *have* to do anything. The notice of appeal simply tells you that another party is appealing the trial court's decision. However, this would be a good time to get advice from a lawyer, if you want it. You do not *have* to have a lawyer; if you are an individual (not a corporation, for example), you are allowed to represent yourself in an appeal in a limited civil case. But appeals can be complicated and you will have to follow the same rules that lawyers have to follow. If you have any questions about the appeal procedures, you should talk to a lawyer. You must hire your own lawyer if you want one. You can get information about finding a lawyer on the California Courts Online Self-Help Center at *www.courts.ca.gov/selfhelp.htm*.

22 If the other party appealed, can I appeal too?

Yes. Even if another party has already appealed, you may still appeal the same judgment or order. This is called a "cross-appeal." To cross-appeal, you must serve and file a notice of appeal. You can use *Notice of Appeal/Cross-Appeal (Limited Civil Case)* (form APP-102) to file this notice in a limited civil case. Please read the information for appellants about filing a notice of appeal, starting on page 2 of this information sheet, if you are considering filing a cross-appeal.

23) Is there a deadline to file a crossappeal?

Yes. You must serve and file your notice of appeal within either the regular time for filing a notice of appeal (generally 30 days after mailing or service of Notice of Entry of the judgment or a file-stamped copy of the

judgment) or within 10 days after the clerk of the trial court mails notice of the first appeal, whichever is later.



I have received a notice designating the record on appeal from another party. Do I need to do anything?

You do not *have* to do anything. A notice designating the record on appeal lets you know what kind of official record the appellant has asked to be sent to the appellate division. Depending on the kind of record chosen by the appellant, however, you may have the option to:

- Add to what is included in the record
- Participate in preparing the record or
- Ask for a copy of the record

Look at the appellant's notice designating the record on appeal to see what kind of record the appellant has chosen and read about that form of the record in the response to question (13) above. Then read below for what your options are when the appellant has chosen that form of the record.

(a) Clerk's transcript

If the appellant is using a clerk's transcript, you have the option of asking the clerk to include additional documents in the clerk's transcript. To do this, within 10 days after the appellant serves its notice designating the record on appeal, you must serve and file a notice designating additional documents to be included in the clerk's transcript.

Whether or not you ask for additional documents to be included in the clerk's transcript, you must pay a fee if you want a copy of the clerk's transcript. The trial court clerk will send you a notice indicating the cost for a copy of the clerk's transcript. If you want a copy, you must deposit this amount with the court within 10 days after the clerk's notice was sent. If you cannot afford to pay this cost, you can ask the court to waive it. To do this, you must fill out and file a *Request to Waive Court Fees* (form FW-001). You can get form FW-001 at any courthouse or county law library or online at



Information on Appeal Procedures for Limited Civil Cases

www.courts.ca.gov/forms.htm. The court will review this application and determine if you are eligible for a fee waiver. The clerk will not prepare a copy of the clerk's transcript for you unless you deposit payment for the cost or obtain a fee waiver.

(b) Reporter's transcript

If the appellant is using a reporter's transcript, you have the option of asking for additional proceedings to be included in the reporter's transcript. To do this, within 10 days after the appellant files its notice designating the record on appeal, you must serve and file a notice designating additional proceedings to be included in the reporter's transcript.

Whether or not you ask for additional proceedings to be included in the reporter's transcript, you must pay a fee if you want a copy of the reporter's transcript. The trial court clerk or reporter will send you a notice indicating the cost of preparing a copy of the reporter's transcript. If you want a copy of the reporter's transcript, you must deposit this amount with the court within 10 days after the clerk's notice was sent. The reporter will not prepare a copy of the reporter's transcript for you unless you pay this deposit.

If the appellant elects not to use a reporter's transcript, you may not designate a reporter's transcript without first getting an order from the appellate division.

(c) Agreed statement

If you and the appellant agree to prepare an agreed statement (a summary of the trial court proceedings that is agreed to by the parties), you and the appellant will need to reach an agreement on that statement within 30 days after the appellant files its notice designating the record.

(d) Statement on appeal

If the appellant elects to use a statement on appeal (a summary of the trial court proceedings

that is approved by the trial court), the appellant will send you a proposed statement to review. You will have 10 days from the date the appellant sent you this proposed statement to serve and file suggested changes (called "amendments") that you think are needed to make sure that the statement provides a complete and accurate summary of the trial court proceedings. "Serve and file" means that you must:

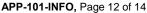
- Have somebody over 18 years old who is not a party to the case—so not you—mail or deliver ("serve") the proposed amendments to the appellant in the way required by law.
- Make a record that the proposed amendments have been served. This record is called a "proof of service." *Proof of Service (Appellate Division)* (form APP-109) can be used to make this record. The proof of service must show who served the proposed amendments, who was served with the proposed amendments were served (by mail or in person), and the date the proposed amendments were served.
- File the original proposed amendments and the proof of service with the trial court. You should make a copy of the proposed amendments you are planning to file for your own records before you file them with the court. It is a good idea to bring or mail an extra copy of the proposed amendments to the clerk when you file your original and ask the clerk to stamp this copy to show that the original has been filed.

You can get more information about how to serve court papers and proof of service from *What Is Proof of Service?* (form APP-109-INFO) and on the California Courts Online Self-Help Center at www.courts.ca.gov/selfhelp-serving.htm.

What happens after the official record has been prepared?

As soon as the record on appeal is complete, the clerk of the trial court will send it to the appellate division. When







Information on Appeal Procedures for Limited Civil Cases

the appellate division receives this record, it will send you a notice telling you when you must file your brief in the appellate division.

A brief is a party's written description of the facts in the case, the law that applies, and the party's argument about the issues being appealed. If you are represented by a lawyer, your lawyer will prepare your brief. If you are not represented by a lawyer in your appeal, you will have to prepare your brief yourself. You should read rules 8.882–8.884 of the California Rules of Court, which set out the requirements for preparing, serving, and filing briefs in limited civil appeals, including requirements for the format and length of these briefs. You can get these rules at any courthouse or county law library or online at www.courts.ca.gov/rules.htm.

The appellant serves and files the first brief, called an "appellant's opening brief." You may, but are not required to, respond by serving and filing a respondent's brief within 30 days after the appellant's opening brief is filed. "Serve and file" means that you must:

- Have somebody over 18 years old who is not a party to the case—so not you—mail or deliver ("serve") the brief to the other parties in the way required by law.
- Make a record that the brief has been served. This record is called a "proof of service." *Proof of Service* (*Appellate Division*) (form APP-109) can be used to make this record. The proof of service must show who served the brief, who was served with the brief, how the brief was served (by mail or in person), and the date the brief was served.
- File the original brief and the proof of service with the appellate division. You should make a copy of the brief you are planning to file for your own records before you file it with the court. It is a good idea to bring or mail an extra copy of the brief to the clerk when you file your original and ask the clerk to stamp this copy to show that the original has been filed.

You can get more information about how to serve court papers and proof of service from *What Is Proof of Service?* (form APP-109-INFO) and on the California Courts Online Self-Help Center at www.courts.ca.gov/selfhelp-serving.htm.

You and the other parties can agree (stipulate) to extend the time for filing this brief by up to 30 days (see rule 8.882(b) for requirements for these agreements). You can also ask the court to extend the time for filing this brief if you can show good cause for an extension (see rule 8.811(b) for a list of the factors the court will consider in deciding whether there is good cause for an extension). You can use *Application for Extension of Time to File Brief (Limited Civil Case)* (form APP-106) to ask the court for an extension.

If you do not file a respondent's brief, the appellant does not automatically win the appeal. The court will decide the appeal on the record, the appellant's brief, and any oral argument by the appellant. Remember that an appeal is not a new trial. The appellate division will not consider new evidence, such as the testimony of new witnesses or new exhibits, so do not include any new evidence in your brief.

If you file a respondent's brief, the appellant then has an opportunity to serve and file another brief within 20 days replying to your brief.

(26)

What happens after all the briefs have been filed?

Once all the briefs have been filed or the time to file them has passed, the court will notify you of the date for oral argument in your case.

"Oral argument" is the parties' chance to explain their arguments to appellate division judges in person. You do not have to participate in oral argument if you do not want to; you can notify the appellate division that you want to "waive" oral argument. If all parties waive oral argument, the judges will decide the appeal based on the briefs and the record that were submitted. But if one party waives oral argument and another party or parties does not, the appellate division will hold oral argument with the party or parties who did not waive it.

If you do choose to participate in oral argument, you will have up to 10 minutes for your argument unless the appellate division orders otherwise. Remember that the judges will have already read the briefs, so you do not need to read your brief to the judges. It is more helpful to tell the judges what you think is most important in the





Information on Appeal Procedures for Limited Civil Cases

appeal or ask the judges if they have any questions you could answer.

After oral argument is held (or the scheduled date passes if all parties waive argument), the judges of the appellate division will make a decision about the appeal. The appellate division has 90 days after oral argument to decide the appeal. The clerk of the court will mail you a notice of the appellate division's decision.

Information on Appeal Procedures for Misdemeanors



What does this information sheet cover?

This information sheet tells you about appeals in misdemeanor cases. It is only meant to give you a general idea of the appeal process, so it does not cover everything you may need to know about appeals in misdemeanor cases. To learn more, you should read rules 8.800–8.816 and 8.850–8.890 of the California Rules of Court, which set out the procedures for misdemeanor appeals. You can get these rules at any courthouse or county law library or online at www.courts.ca.gov/rules.htm.



What is a misdemeanor?

A misdemeanor is a crime that can be punished by jail time of up to one year, but not by time in state prison. (See Penal Code sections 17 and 19.2. You can get a copy of these laws at www.leginfo.ca.gov/calaw.html.) If you were also charged with or convicted of a felony, then your case is a felony case, not a misdemeanor case.

3

What is an appeal?

An appeal is a request to a higher court to review a decision made by a lower court. In a misdemeanor case, the court hearing the appeal is the appellate division of the superior court and the lower court—called the "trial court" in this information sheet—is the superior court.

It is important to understand that **an appeal is NOT a new trial**. The appellate division will not consider new evidence, such as the testimony of new witnesses or new exhibits. The appellate division's job is to review a record of what happened in the trial court and the trial court's decision to see if certain kinds of legal errors were made in the case:

• Prejudicial error: The party that appeals (called the "appellant") may ask the appellate division to determine if an error was made about either the law or court procedures in the case that caused substantial harm to the appellant (this is called "prejudicial error"). Prejudicial error can include things like errors made by the judge about the law, errors or misconduct by the lawyers, incorrect

For information about appeal procedures in other cases, see:

- Information on Appeal Procedures for Infractions (form CR-141-INFO)
- Information on Appeal Procedures for Limited Civil Cases (form APP-101-INFO)

You can get these forms at any courthouse or county law library or online at www.courts.ca.gov/forms.htm.

instructions given to the jury, and misconduct by the jury that harmed the appellant. When it conducts its review, the appellate division presumes that the judgment, order, or other decision being appealed is correct. It is the responsibility of the appellant to show the appellate division that an error was made and that the error was harmful.

• No substantial evidence: The appellant may also ask the appellate division to determine if there was substantial evidence supporting the judgment, order, or other decision being appealed. When it conducts its review, the appellate division only looks to see if there was evidence that reasonably supports the decision. The appellate division generally will not reconsider the jury's or trial court's conclusion about which side had more or stronger evidence or whether witnesses were telling the truth or lying.

The appellate division generally will not overturn the judgment, order, or other decision being appealed unless the record clearly shows that one of these legal errors was made.



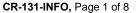
Do I need a lawyer to appeal?

You do not *have* to have a lawyer; you are allowed to represent yourself in an appeal in a misdemeanor case. But appeals can be complicated, and you will have to follow the same rules that lawyers have to follow. If you have any questions about the appeal procedures, you should talk to a lawyer.

If you are representing yourself, you must put your address, telephone number, fax number, and e-mail







Information on Appeal Procedures for Misdemeanors

address (if available) on the cover of every document you file with the court and let the court know if this contact information changes so that the court can contact you if needed.

(5)

How do I get a lawyer to represent me?

The court is required to appoint a lawyer to represent you if you are indigent (you cannot afford to pay for a lawyer) and:

- Your punishment includes going to jail or paying a fine of more than \$500 (including penalty and other assessments) or
- You are likely to suffer other significant harm as a result of being convicted.

The court may, but is not required to, appoint a lawyer to represent you on appeal in other circumstances if you are indigent. You are automatically considered indigent if you were represented by the public defender or other court-appointed lawyer in the trial court. You will also be considered indigent if you can show that your income and assets are too low to pay for a lawyer.

If you think you are indigent, you can ask the court to appoint a lawyer to represent you for your appeal. You may use *Request for Court-Appointed Lawyer in Misdemeanor Appeal* (form CR-133) to ask the court to appoint a lawyer to represent you on appeal in a misdemeanor case. You can get form CR-133 at any courthouse or county law library or online at www.courts.ca.gov/forms.htm.

If you want a lawyer and you are not indigent or if the court turns down your request to appoint a lawyer, you must hire a lawyer at your own expense. You can get information about finding a lawyer on the California Courts Online Self-Help Center at www.courts.ca.gov/selfhelp.htm in the Getting Started section.

6

Who can appeal?

Only a party in the trial court case can appeal a decision in that case. You may not appeal on behalf of a friend, a spouse, a child, or another relative.

The party that is appealing is called the APPELLANT; in a misdemeanor case, this is usually the party

convicted of committing the misdemeanor. The other party is called the RESPONDENT; in a misdemeanor case, this is usually the government agency that filed the criminal charges (on court papers, this party is called the People of the State of California).

7

Can I appeal *any* decision that the trial court made?

No. Generally, you may appeal only the final judgment—the decision at the end that decides the whole case. The final judgment includes the punishment that the court imposed. Other rulings made by the trial court before final judgment generally cannot be separately appealed, but can be reviewed only later as part of an appeal of the final judgment. In a misdemeanor case, the party convicted of committing a misdemeanor usually appeals that conviction or the sentence (punishment) ordered by the trial court. In a misdemeanor case, a party can also appeal from:

- An order granting or denying a motion to suppress evidence (Penal Code section 1538.5(j))
- An order made by the trial court after judgment that affects a substantial right of the appellant (Penal Code section 1466(2)(B))

You can get a copy of these laws at www.leginfo.ca.gov /calaw.html.



) How do I start my appeal?

First, you must file a notice of appeal. The notice of appeal tells the other party in the case and the trial court that you are appealing the trial court's decision. You may use *Notice of Appeal (Misdemeanor)* (form CR-132) to prepare and file a notice of appeal in a misdemeanor case. You can get form CR-132 at any courthouse or county law library or online at www.courts.ca.gov/forms.htm.



Is there a deadline for filing my notice of appeal?

Yes. Except in the very limited circumstances listed in rule 8.853(b), in a misdemeanor case, you must file your notice of appeal within **30 days** after the trial court makes ("renders") its final judgment in your case or issues the order you are appealing. (You can get a copy



Information on Appeal Procedures for Misdemeanors

of rule 8.853 at any courthouse or county law library or online at www.courts.ca.gov/rules.htm.) The date the trial court makes its judgment is normally the date the trial court issues its order saying what your punishment is (sentences you). This deadline for filing the notice of appeal cannot be extended. If your notice of appeal is late, the appellate division will not be able to consider your appeal.

10) How do I file my notice of appeal?

To file the notice of appeal in a misdemeanor case, you must bring or mail the original notice of appeal to the clerk of the trial court that made the judgment or issued the order you are appealing. It is a good idea to bring or mail an extra copy to the clerk and ask the clerk to stamp it to show that the original has been filed.

There is no fee for filing the notice of appeal in a misdemeanor case. You can ask the clerk of that court if there are any other requirements for filing your notice of appeal.

After you file your notice of appeal, the clerk will send a copy of your notice of appeal to the office of the prosecuting attorney (for example, the district attorney, county counsel, city attorney, or state Attorney General).

If I file a notice of appeal, do I still have to go to jail or complete other parts of my punishment?

Filing the notice of appeal does NOT automatically postpone your punishment, such as serving time in jail, paying fines, or probation conditions.

If you have been sentenced to jail in a misdemeanor case, you have a right to be released either with or without bail while your appeal is waiting to be decided, but you must ask the court to set bail or release you. If the trial court has not set bail or released you after your notice of appeal has been filed, you must ask the trial court to set bail or release you. If the trial court denies your release or sets the bail amount higher than you think it should be, you can apply to the appellate division for release or for lower bail.

Other parts of your punishment, such as fines or probation conditions, will be postponed ("stayed"), only if you request a stay and the court grants your request. If you want a stay, you must first ask the trial court for a stay. You can also apply to the appellate division for a stay, but you must show in your application to appellate division that you first asked the trial court a stay and that the trial court unjustifiably denied your request. If you do not get a stay and you do not pay your fine or complete another part of your punishment by the date ordered by the court, a warrant may be issued for your arrest or a civil collections process may be started against you, which could result in a civil penalty being added to your fine.

What do I need to do after I file my appeal?

You must tell the trial court whether you want a record of what was said in the trial court (this is called a record of the "oral proceedings") sent to the appellate division and, if so, what form of that record you want to use. You may use *Notice Regarding Record of Oral Proceedings* (*Misdemeanor*) (form CR-134) for this notice. (You can get form CR-134 at any courthouse or county law library or online at www.courts.ca.gov/forms.htm.) You must file this notice either:

- (1) within 20 days after you file your notice of appeal, or, if it is later
- (2) within 10 days after the court decides whether to appoint a lawyer to represent you (if you ask the court to appoint a lawyer within 20 days after you file your notice of appeal).
- In what cases does the appellate division need a record of what was said in the trial court?

You do not *have* to send the appellate division a record of what was said in the trial court. But if you want to raise any issue in your appeal that would require the appellate division to consider what was said in the trial court, the appellate division will need a record of these oral proceedings. For example, if you are claiming that there was not substantial evidence supporting the judgment, order, or other decision you are appealing, the appellate division will need a record of the oral



Information on Appeal Procedures for Misdemeanors

proceedings. Since the appellate division judges were not there for the proceedings in the trial court, an official record of these oral proceedings must be prepared and sent to the appellate division for its review.

Depending on what form of the record you choose to use, you will be responsible for paying to have the official record of the oral proceedings prepared (unless you are indigent) or for preparing an initial draft of this record yourself. If you do not take care of these responsibilities, a record of the oral proceedings in the trial court will not be prepared and sent to the appellate division. If the appellate division does not receive this record, it will not be able to consider what was said in the trial court in deciding whether a legal error was made.

14

What are the different forms of the record?

There are three ways a record of the oral proceedings in the trial court can be prepared and provided to the appellate division in a misdemeanor case:

- a. If a court reporter was there during the trial court proceedings, the reporter can prepare a record called a "reporter's transcript."
- b. If the proceedings were officially electronically recorded, the trial court can have a transcript prepared from that recording; or if the court has a local rule permitting this and you and the respondent (the prosecuting agency) agree ("stipulate") to this, you can use the *official electronic recording* itself as the record, instead of a transcript.
- c. You can use a *statement on appeal*.

Read below for more information about these options.

a. Reporter's transcript

When available: In some misdemeanor cases, a court reporter is there in the trial court and makes a record of the oral proceedings. If a court reporter made a record of your case, you can ask to have the court reporter prepare a transcript of those oral proceedings, called a "reporter's transcript." You should check with the trial court to see if a court

reporter made a record of your case before you choose this option.

Cost: Ordinarily, the appellant must pay for preparing a reporter's transcript. The court reporter will provide the clerk of the trial court with an estimate of the cost of preparing the transcript and the clerk will notify you of this estimate. If you want the reporter to prepare a transcript, you must deposit this estimated amount with the clerk within 10 days after the clerk sends you the estimate.

If, however, you are indigent (you cannot afford to pay the cost of a reporter's transcript), you may be able to get a free transcript. If you were represented by the public defender or another court-appointed lawyer in the trial court, you are automatically considered indigent. If you were not represented by a court-appointed lawyer in the trial court, you can complete and file Defendant's Financial Statement on Eligibility for Appointment of Counsel and Reimbursement and Record on Appeal at Public Expense (form MC-210), to show that you are indigent. You can get form MC-210 at any courthouse or county law library or online at www.courts.ca.gov/forms.htm. The court will review this form to decide whether you are indigent.

If you are indigent, a court reporter made a record of your case, and you show that you need a transcript, the court must provide you with a free transcript. Whether you need a transcript depends on the issues you are raising on appeal. If the issues you are raising on appeal include that there was not substantial evidence supporting the judgment, order, or other decision you are appealing or that there was misconduct in your case that harmed you, that is generally enough to show that you need a transcript. If you ask for a reporter's transcript, the court may ask you what issues you are raising on appeal and may decide that a statement on appeal or a transcript of only some of the oral proceedings will be a good enough record to consider the issues you are raising.





Information on Appeal Procedures for Misdemeanors

Completion and delivery: Once you deposit the estimated cost of the transcript or show the court you are indigent and need a transcript, the clerk will notify the reporter to prepare the transcript. When the reporter completes the transcript, the clerk will send the reporter's transcript to the appellate division.

b. Official electronic recording or transcript from an official recording

When available: In some misdemeanor cases, the trial court proceedings are officially recorded on approved electronic recording equipment. If your case was officially recorded, you can ask to have a transcript prepared from that official electronic recording. You should check with the trial court to see if your case was officially electronically recorded before you choose this option.

If the court has a local rule for the appellate division permitting this and all the parties agree ("stipulate"), a copy of the official electronic recording itself can be used as the record of the oral proceedings instead of preparing a transcript. You should check with the trial court to see if your case was officially electronically recorded and check to make sure there is a local rule permitting the use of the recording itself before choosing this option. If you choose this option, you must attach a copy of your agreement with the other parties (called a "stipulation") to your notice regarding the oral proceedings.

Cost: Ordinarily, the appellant must pay for preparing a transcript or making a copy of the official electronic recording. If, however, you are indigent (you cannot afford to pay the cost of the transcript or recording), you may be able to get a free transcript or recording. If you were represented by the public defender or another court-appointed attorney in the trial court, you are automatically considered indigent. If you were not represented by a court-appointed lawyer in the trial court, you can complete and file Defendant's Financial Statement on Eligibility for Appointment of Counsel and Reimbursement and Record on Appeal at Public Expense (form MC-210) to show that you are indigent. You can get form MC-210 at any courthouse or county law library or online at

www.courts.ca.gov/forms.htm. The court will review this form to decide whether you are indigent.

If you are indigent, an official electronic recording of your case was made, and you show that you need a transcript, the court must provide you with a free transcript. Whether you need a transcript depends on the issues you are raising on appeal. If the issues you are raising on appeal include that there was not substantial evidence supporting the judgment, order, or other decision you are appealing or that there was misconduct in your case that harmed you, that is generally enough to show that you need a transcript. If you ask for a transcript, the court may ask you what issues you are raising on appeal and may decide that a statement on appeal or a transcript of only some of the oral proceedings will be a good enough record to consider the issues you are raising.

Completion and delivery: Once you deposit the estimated cost of the transcript or the official electronic recording with the clerk or show the court you are indigent and need a transcript, the clerk will have the transcript or copy of the recording prepared. When the transcript is completed or the copy of the official electronic recording is prepared, the clerk will send the transcript or recording to the appellate division.

c. Statement on appeal

Description: A statement on appeal is a summary of the trial court proceedings approved by the trial court judge who conducted those proceedings (the term "judge" includes commissioners and temporary judges).

When available: If the trial court proceedings were not recorded either by a court reporter or by official electronic recording equipment, or if you do not want to use either of these forms of the record, you can choose ("elect") to use a statement on appeal as the record of the oral proceedings in the trial court (please note that it may take more of your time to prepare a statement on appeal than to use either a reporter's transcript or electronic recording, if they are available).



Information on Appeal Procedures for Misdemeanors

Contents: A statement on appeal must include a summary of the oral proceedings that the appellant believes necessary for the appeal and a summary of the trial court's decision. It must also include a statement of the points the appellant is raising on appeal. (See rule 8.869 of the California Rules of Court for more information about what must be included in a statement on appeal and the procedures for preparing a statement. You can get this rule at any courthouse or county law library or online at www.courts.ca.gov/rules.htm.)

Preparing a proposed statement: If you choose to use a statement on appeal, you must prepare a proposed statement. If you are not represented by a lawyer, you must use *Proposed Statement on Appeal (Misdemeanor)* (form CR-135) to prepare your proposed statement. You can get form CR-135 at any courthouse or county law library or online at www.courts.ca.gov/forms.htm.

Serving and filing a proposed statement: You must serve and file your proposed statement in the trial court within 20 days after you file your notice regarding the record of the oral proceedings. "Serve and file" means that you must:

- Have somebody over 18 years old who is not a
 party to the case—so not you—mail or deliver
 ("serve") a copy of the proposed statement to
 the prosecuting attorney and any other party in
 the way required by law.
- Make a record that the proposed statement has been served. This record is called a "proof of service." *Proof of Service (Appellate Division)* (form APP-109) can be used to make this record. The proof of service must show who served the proposed statement, who was served with the proposed statement, how the proposed statement was served (by mail or in person), and the date the proposed statement was served.
- File the original proposed statement and the proof of service with the trial court. You should make a copy of the proposed statement you are planning to file for your own records before you file it with the court. It is a good idea to bring or mail an extra copy of the

proposed statement to the clerk when you file your original and ask the clerk to stamp this copy to show that the original has been filed.

You can get more information about how to serve court papers and proof of service from *What Is Proof of Service?* (form APP-109-INFO) and on the California Courts Online Self-Help Center at www.courts.ca.gov/selfhelp-serving.htm.

Review and modifications: The prosecuting attorney and any other party have 10 days from the date you serve your proposed statement to serve and file proposed changes (called "amendments") to this statement. The trial court judge then reviews both your proposed statement and any proposed amendments and makes any corrections or modifications to the statement needed to make sure that the statement provides a complete and accurate summary of the trial court proceedings.

Completion and certification: If the judge makes any corrections or modifications to the proposed statement, the corrected or modified statement will be sent to you, the prosecuting attorney, and any other party for your review. If you disagree with anything in the judge's statement, you will have 10 days from the date the statement is sent you to serve and file objections to the statement. The judge then reviews any objections, makes any additional corrections to the statement, and certifies the statement as a complete and accurate summary of the trial court proceedings.

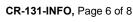
Sending the statement to appellate division: Once the trial court judge certifies the statement on appeal, the trial court clerk will send the statement to the appellate division along with the clerk's transcript.

ls there any other part of the record that needs to be sent to the appellate division?

Yes. There are two other parts of the official record that need to be sent to the appellate division:

• **Documents filed in the trial court:** The trial court clerk is responsible for preparing a record of the





Information on Appeal Procedures for Misdemeanors

written documents filed in your case, called a "clerk's transcript," and sending this to the appellate division. (The documents the clerk must include in this transcript are listed in rule 8.861 of the California Rules of Court. You can get a copy of this rule at any courthouse or county law library or online at www.courts.ca.gov/rules.htm.)

Exhibits submitted during trial: Exhibits, such as photographs, that were admitted in evidence. refused, or lodged (temporarily placed with the court) in the trial court are considered part of the record on appeal. If you want the appellate division to consider such an exhibit, however, you must ask the trial court clerk to send the original exhibit to the appellate division within 10 days after the last respondent's brief is filed in the appellate division. (See rule 8.870 of the California Rules of Court for more information about this procedure. You can get a copy of this rule at any courthouse or county law library or online at <u>www.courts.ca.gov/rules.htm</u>.) Sometimes, the trial court returns an exhibit to a party at the end of the trial. If the trial court returned an exhibit to you or another party and you or the other party ask for the exhibit to be sent to the appellate division, the party who has the exhibit must deliver that exhibit to the appellate division as soon as possible.

What happens after the record is prepared?

As soon as the record of the oral proceeding is ready, the clerk of the trial court will send it to the appellate division along with the clerk's transcript. When the appellate division receives this record, it will send you a notice telling you when you must file your brief in the appellate division.

What is a brief?

A brief is a party's written description of the facts in the case, the law that applies, and the party's argument about the issues being appealed. If you are represented by a lawyer in your appeal, your lawyer will prepare your brief. If you are not represented by a lawyer in your appeal, you will have to prepare your brief yourself. You should read rules 8.880-8.891 of the California Rules of Court, which set out the requirements for preparing,

serving, and filing briefs in misdemeanor appeals, including requirements for the format and length of those briefs. You can get copies of these rules at any courthouse or county law library or online at www.courts.ca.gov/rules.htm.

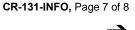
Contents: If you are the appellant (the party who is appealing), your brief, called the "appellant's opening brief," must clearly explain what you believe are the legal errors made in the trial court. Your brief must refer to the exact places in the clerk's transcript and the reporter's transcript (or other record of the oral proceedings) that support your argument. Remember that an appeal is not a new trial. The appellate division will not consider new evidence, such as the testimony of new witnesses or new exhibits, so do not include any new evidence in your brief.

Serving and filing: You must serve and file your brief in the appellate division by the deadline the court set in the notice it sent you, which is usually 30 days after the record is filed in the appellate division. "Serve and file" means that you must:

- Have somebody over 18 years old who is not a party to the case—so not you—mail or deliver ("serve") the brief to the respondent (the prosecuting agency) and any other party in the way required by law.
- Make a record that the brief has been served. This record is called a "proof of service." Proof of Service (Appellate Division) (form APP-109) can be used to make this record. The proof of service must show who served the brief, who was served with the brief, how the brief was served (by mail or in person), and the date the brief was served.
- File the original brief and the proof of service with the appellate division. You should make a copy of the brief you are planning to file for your own records before you file it with the court. It is a good idea to bring or mail an extra copy of the brief to the clerk when you file your original and ask the clerk to stamp this copy to show that the original has been

You can get more information about how to serve court papers and proof of service from What Is Proof of Service? (form APP-109-INFO) and at www.courts.ca.gov/selfhelp-serving.htm.





Information on Appeal Procedures for Misdemeanors

If you do not file your brief by the deadline set by the appellate division, the court may dismiss your appeal.

(18)

What happens after I file my brief?

Within 30 days after you serve and file your brief, the respondent (the prosecuting agency) may, but is not required to, respond by serving and filing a respondent's brief. If the respondent does not file a brief, the appellant does not automatically win the appeal. The court will decide the appeal on the record, the appellant's brief, and any oral argument by the appellant.

If the respondent serves and files a brief, within 20 days after the respondent's brief was served, you may, but are not required to, serve and file another brief replying to the respondent's brief. This is called a "reply brief."

19

What happens after all the briefs have been filed?

Once all the briefs have been served and filed or the time to serve and file them has passed, the court will notify you of the date for oral argument in your case.

(20)

What is oral argument?

"Oral argument" is the parties' chance to explain their arguments to the appellate division judges in person. You do not have to participate in oral argument if you do not want to; you can notify the appellate division that you want to "waive" oral argument. If all parties waive oral argument, the judges will decide your appeal based on the briefs and the record that were submitted. But if one party waives oral argument and another party or parties does not, the appellate division will hold oral argument with the party or parties who did not waive it.

If you choose to participate in oral argument, you will have up to 10 minutes for your argument, unless the court orders otherwise. Remember that the judges will already have read the briefs, so you do not need to read your brief to the judges. It is more helpful to tell the judges what you think is most important in your appeal or ask the judges if they have any questions you could answer.

21

What happens after oral argument?

After the oral argument is held (or the date it was scheduled passes if all the parties waive oral argument), the judges of the appellate division will make a decision about your appeal. The appellate division has 90 days after the date scheduled for oral argument to decide the appeal. The clerk of the court will mail you a notice of that decision.



What should I do if I want to give up my appeal?

If you decide you do not want to continue with your appeal, you must file a written document with the appellate division notifying it that you are giving up (this is called "abandoning") your appeal. You can use *Abandonment of Appeal (Misdemeanor)* (form CR-137) to file this notice in a misdemeanor case. You can get form CR-137 at any courthouse or county law library or online at www.courts.ca.gov/forms.htm.

If you decide not to continue your appeal and it is dismissed, you will (with only very rare exceptions) permanently give up the chance to raise any objections to your conviction, sentence, or other matter that you could have raised on the appeal. If you were released from custody with or without bail or your sentence or any probation conditions were stayed during the appeal, you may be required to start serving your sentence or complying with your probation conditions immediately after your appeal is dismissed.

Information on Appeal Procedures for Infractions



What does this information sheet cover?

This information sheet tells you about appeals in infraction cases. It is only meant to give you a general idea of the appeal process, so it does not cover everything you may need to know about appeals in infraction cases. To learn more, you should read rules 8.900–8.929 of the California Rules of Court, which set out the procedures for infraction appeals. You can get these rules at any courthouse or county law library or online at www.courts.ca.gov/rules.htm.



What is an infraction?

Infractions are crimes that can be punished by a fine, traffic school, or some form of community service but not by time in jail or prison. (See Penal Code sections 17, 19.6, and 19.8. You can get a copy of these laws at www.leginfo.ca.gov/calaw.html.) Examples of infractions are many traffic violations for which you can get a ticket or violations of some city or county ordinances for which you can get a citation. If you were also charged with or convicted of a misdemeanor, then your case is a misdemeanor case, not an infraction case.

(3)

What is an appeal?

An appeal is a request to a higher court to review a ruling or decision made by a lower court. In an infraction case, the court hearing the appeal is the appellate division of the superior court, and the lower court—called the "trial court" in this information sheet—is the superior court.

It is important to understand that **an appeal is NOT a new trial**. The appellate division will not consider new evidence, such as the testimony of new witnesses or new exhibits. The appellate division's job is to review a record of what happened in the trial court and the trial court's decision to see if certain kinds of legal errors were made in the case:

• *Prejudicial error:* The party that appeals (called the "appellant") may ask the appellate division to determine if an error was made about either the law or court procedures in the case that caused substantial harm to the appellant (this is called "prejudicial error"). Prejudicial error can include

For information about appeal procedures in other cases, see:

- Information on Appeal Procedures for Misdemeanors (form CR-131-INFO)
- Information on Appeal Procedures for Limited Civil Cases (form APP-101-INFO)

You can get these forms at any courthouse or county law library or online at www.courts.ca.gov/forms.
httm.

things like errors made by the judge about the law or errors or misconduct by the lawyers that harmed the appellant. When it conducts its review, the appellate division presumes that the judgment, order, or other decision being appealed is correct. It is the responsibility of the appellant to show the appellate division that an error was made and that the error was harmful.

• No substantial evidence: The appellant may also ask the appellate division to determine if there was substantial evidence supporting the judgment, order, or other decision being appealed. When it conducts its review, the appellate division only looks to see if there was evidence that reasonably supports the decision. The appellate division generally will not reconsider the trial court's conclusion about which side had more or stronger evidence or whether witnesses were telling the truth or lying.

The appellate division generally will not overturn the judgment, order, or other decision being appealed unless the record clearly shows that one of these legal errors was made.



Do I need a lawyer to appeal?

You do not *have* to have a lawyer; you are allowed to represent yourself in an appeal in an infraction case. But appeals can be complicated, and you will have to follow the same rules that lawyers have to follow. If you have any questions about the appeal procedures, you should talk to a lawyer. You will need to hire a lawyer yourself if you want one. You can get information about finding a lawyer on the California Courts Online Self-Help Center at www.courts.ca.gov/selfhelp-lowcosthelp.htm.



Information on Appeal Procedures for Infractions

If you are representing yourself, you must put your address, telephone number, fax number, and e-mail address (if available) on the cover of every document you file with the court and let the court know if this contact information changes so that the court can contact vou if needed.

Who can appeal?

Only a party in the trial court case can appeal a decision in that case. You may not appeal on behalf of a friend, a spouse, a child, or another relative.

The party that is appealing is called the APPELLANT; in an infraction case, this is usually the party convicted of committing the infraction. The other party is called the RESPONDENT; in an infraction case, this is usually the government agency that filed the criminal charges (on court papers, this party is called the People of the State of California).

Can I appeal any decision that the trial court made?

No. Generally, you may appeal only a final judgment of the trial court—the decision at the end that decides the whole case. The final judgment includes the punishment that the court imposed. Other rulings made by the trial court before final judgment cannot be separately appealed, but can be reviewed only later as part of an appeal of the final judgment. In an infraction case, the party that was convicted of committing an infraction usually appeals that conviction or the sentence (the fine or other punishment) ordered by the trial court. In an infraction case, a party can also appeal from an order made by the trial court after judgment that affects a substantial right of the appellant (Penal Code section 1466(2)(B). You can get a copy of this law at www.leginfo.ca.gov/calaw.html.)



How do I start my appeal?

First, you must file a notice of appeal. The notice of appeal tells the other party in the case and the trial court that you are appealing the trial court's decision. You may use Notice of Appeal and Record of Oral Proceedings (Infraction) (form CR-142) to prepare and file a notice of appeal in an infraction case. You can get

form CR-142 at any courthouse or county law library or online at www.courts.ca.gov/forms.htm.

Is there a deadline for filing my notice of appeal?

Yes. In an infraction case, you must file your notice of appeal within 30 days after the trial court makes ("renders") its judgment in your case or issues the order you are appealing. The date the trial court makes its judgment is normally the date the trial court orders you to pay a fine or orders other punishment in your case (sentences you). This deadline for filing the notice of appeal cannot be extended. If your notice of appeal is late, the appellate division will not be able to consider your appeal.

9) How do I file my notice of appeal?

To file the notice of appeal in an infraction case, you must bring or mail the original notice of appeal to the clerk of the trial court in which you were convicted of the infraction. It is a good idea to bring or mail an extra copy to the clerk and ask the clerk to stamp it to show that the original has been filed.

There is no fee for filing the notice of appeal in an infraction case. You can ask the clerk of that court if there are any other requirements for filing your notice of appeal.

After you file your notice of appeal, the clerk will send a copy of your notice to the office of the prosecuting attorney (for example, the district attorney, county counsel, city attorney, or state Attorney General).



(10) If I file a notice of appeal, do I still have to pay my fine or complete other parts of my punishment?

Filing the notice of appeal does NOT automatically postpone the deadline for paying your fine or completing any other part of your sentence. To postpone your sentence, you must ask the trial court for a "stay" of the judgment. If you want a stay, you must first ask the trial court for a stay. You can also apply to the appellate division for a stay, but you must show in



Information on Appeal Procedures for Infractions

your application to appellate division that you first asked the trial court a stay and that the trial court unjustifiably denied your request. Your fine or other parts of your punishment will not be postponed unless the trial court or appellate division grants a stay. If you do not get a stay and you do not pay your fine or satisfy another part of your sentence by the date ordered by the court, a warrant may be issued for your arrest or a civil collections process may be started against you, which could result in a civil penalty being added to your fine.

11) Is there anything else I need to do when I file my notice of appeal?

Yes. When you file your notice of appeal, you must tell the trial court whether you want a record of what was said in the trial court (this is called a record of the "oral proceedings") sent to the appellate division and, if so, what form of that record you want to use. *Notice of Appeal and Record of Oral Proceedings (Infraction)* (form CR-142) includes boxes you can check to tell the court whether and how you want to provide this record.

In what cases does the appellate division need a record of the oral proceedings?

You do not *have* to send the appellate division a record of what was said in the trial court. But if you want to raise any issue in your appeal that would require the appellate division to consider what was said in the trial court, the appellate division will need a record of these oral proceedings. For example, if you are claiming that there was not substantial evidence supporting the judgment, order, or other decision you are appealing, the appellate division will need a record of the oral proceedings. Since the appellate division judges were not there for the proceedings in the trial court, an official record of these proceedings must be prepared and sent to the appellate court for its review.

Depending on what form of the record you choose to use, you will be responsible for paying to have the official record of the oral proceedings prepared (unless you are indigent) or for preparing an initial draft of the record yourself. If you do not take care of these responsibilities, a record of the oral proceedings in the trial court will not be prepared and sent to the appellate

division. If the appellate division does not receive the record, it will not be able to consider what was said in the trial court in deciding whether a legal error was made.

(13) What are the different forms of the record?

There are three ways a record of the oral proceedings in a trial court can be prepared and provided to the appellate division in an infraction case:

- a. You can use a statement on appeal.
- b. If the proceedings were officially electronically recorded, the trial court can have a transcript prepared from the recording or, if the court has a local rule permitting this and all the parties agree ("stipulate"), you can use the official electronic recording itself as the record, instead of a transcript.
- c. If a court reporter was there during the trial court proceedings, the reporter can prepare a record called a "reporter's transcript."

Read below for more information about these options.

a. Statement on appeal

Description: A statement on appeal is a summary of the trial court proceedings approved by the trial court judge who conducted the trial court proceedings (the term "judge" includes commissioners and temporary judges).

When available: If the trial court proceedings were not recorded either by a court reporter or by official electronic recording equipment or if you do not want to use either of these forms of the record, you can choose ("elect") to use a statement on appeal as the record of the oral proceedings in the trial court (please note that it may take more of your time to prepare a statement on appeal than to use either a reporter's transcript or electronic recording, if they are available).

Contents: A statement on appeal must include a summary of the oral proceedings that the appellant believes necessary for the appeal and a summary of



Information on Appeal Procedures for Infractions

the trial court's decision. It must also include a statement of the points the appellant is raising on appeal (see rule 8.916 of the California Rules of Court for more information about what must be included in a statement on appeal and the procedures for preparing a statement. You can get a copy of this rule at any courthouse or county law library or online at www.courts.ca.gov/rules.htm.)

Preparing a proposed statement: If you choose to use a statement on appeal, you must prepare a proposed statement. If you are not represented by a lawyer, you must use *Proposed Statement on Appeal (Infraction)* (form CR-143) to prepare your proposed statement. You can get form CR-143 at any courthouse or county law library or online at www.courts.ca.gov/forms.htm.

Serving and filing a proposed statement: You must serve and file your proposed statement within 20 days after you file your notice of appeal. "Serve and file" means that you must:

- Have somebody over 18 years old who is not a
 party to the case—so not you—mail or deliver
 ("serve") the proposed statement to the
 prosecuting attorney and any other party in the
 way required by law. If the prosecuting attorney
 did not appear in your case, you do not need to
 serve the prosecuting attorney.
- Make a record that the proposed statement has been served. This record is called a "proof of service." *Proof of Service (Appellate Division)* (form APP-109) can be used to make this record. The proof of service must show who served the proposed statement, who was served with the proposed statement, how the proposed statement was served (by mail or in person), and the date the proposed statement was served.
- File the original proposed statement and the proof of service with the trial court. You should make a copy of the proposed statement you are planning to file for your own records before you file it with the court. It is a good idea to bring or mail an extra copy of the proposed statement to the clerk when you file your original and ask the clerk to stamp this copy to show that the original has been filed.

You can get more information about how to serve court papers and proof of service from *What Is Proof of Service?* (form APP-109-INFO) and on the California Courts Online Self-Help Center at www.courts.ca.gov/selfhelp-serving.htm.

Review and modifications: The prosecuting attorney and any other party have 10 days from the date you serve your proposed statement to serve and file proposed changes (called "amendments") to this statement. The trial judge then reviews both your proposed statement and any proposed amendments and makes any corrections or modifications to the proposed statement that are needed to make sure that the statement provides a complete and accurate summary of the trial court proceedings.

Completion and certification: If the judge makes any corrections or modifications to the proposed statement, the corrected or modified statement will be sent to you, the prosecuting attorney, and any other party for your review. If you disagree with anything in the judge's statement, you will have 10 days from the date the statement is sent to you to serve and file objections to the statement. The judge then reviews any objections, makes any additional corrections to the statement, and certifies the statement as a complete and accurate summary of the trial court proceedings.

Sending the statement to the appellate division: Once the trial judge certifies the statement on appeal, the trial court clerk will send the statement to the appellate division along with the clerk's transcript.

Official electronic recording or transcript from official recording

When available: In some infraction cases, the trial court proceedings are officially recorded on approved electronic recording equipment. If your case was officially recorded, you can ask to have a transcript prepared for the appellate division from the official electronic recording of the proceedings. You should check with the trial court to see if your case was officially electronically recorded before you choose this option.



Information on Appeal Procedures for Infractions

If the court has a local rule for the appellate division permitting this and all the parties agree ("stipulate"), a copy of the official electronic recording itself can be used as the record of these oral proceedings instead of preparing a transcript. You should check with the trial court to see if your case was officially electronically recorded and check to make sure that there is a local rule permitting the use of the recording itself before choosing this option. If you choose this option, you must attach a copy of your agreement with the other parties (called a "stipulation") to your notice regarding the oral proceedings.

Cost: Ordinarily, the appellant must pay for preparing the transcript or making a copy of the official electronic recording. If, however, you are indigent (you cannot afford to pay the cost of the transcript or electronic recording), you may be able to get a free transcript or official electronic recording. You can complete and file Defendant's Financial Statement on Eligibility for Appointment of Counsel and Reimbursement and Record on Appeal at Public Expense (form MC-210) to show that you are indigent. You can get form MC-210 at any courthouse or county law library or online at www.courts.ca.gov/forms.htm. The court will review this form to decide whether you are indigent.

If you are indigent, an official electronic recording of your case was made, and you show that you need a transcript, the court must provide you with a free transcript. Whether you need a transcript depends on the issues you are raising on appeal. If the issues you are raising on appeal include that there was not substantial evidence supporting the judgment, order, or other decision you are appealing or that there was misconduct in your case that harmed you, that is generally enough to show that you need a transcript. If you ask for a transcript, the court may ask you what issues you are raising on appeal and may decide that a statement on appeal or a transcript of only some of the oral proceedings will be a good enough record to consider the issues you are raising.

Completion and delivery: Once you deposit the estimated cost of the transcript or official electronic recording with the clerk or show the court you are indigent and need a transcript, the clerk will have the transcript or copy of the recording prepared. When

the transcript is completed or the copy of the official electronic recording is prepared, the clerk will send the transcript or recording to the appellate division along with the clerk's transcript.

c. Reporter's transcript

When available: In some infraction cases, a court reporter is there in the trial court and makes a record of the oral proceedings. If a court reporter made a record of your case, you can ask to have the court reporter prepare a transcript of those oral proceedings, called a "reporter's transcript." You should check with the trial court to see if a court reporter made a record of your case before you choose this option.

Cost: Ordinarily, the appellant must pay for preparing a reporter's transcript. The court reporter will provide the clerk of the trial court with an estimate of the cost of preparing the transcript, and the clerk will notify you of this estimate. If you want the reporter to prepare the transcript, you must deposit this estimated amount with the clerk within 10 days after the clerk sends you the estimate.

If, however, you are indigent (you cannot afford to pay the cost of the reporter's transcript), you may be able to get a free transcript. You can complete and file *Defendant's Financial Statement on Eligibility for Appointment of Counsel and Reimbursement and Record on Appeal at Public Expense* (form MC-210) to show that you are indigent. You can get form MC-210 at any courthouse or county law library or online at www.courts.ca.gov/forms.htm. The court will review this form to decide whether you are indigent.

If you are indigent, a court reporter made a record of your case, and you show that you need a transcript, the court must provide you with a free transcript. Whether you need a transcript depends on the issues you are raising on appeal. If the issues you are raising on appeal include that there was not substantial evidence supporting the judgment, order, or other decision you are appealing or that there was misconduct in your case that harmed you, that is generally enough to show that you need a transcript. If you ask for a reporter's transcript, the court may ask you what issues you are raising on appeal and



Information on Appeal Procedures for Infractions

may decide that a statement on appeal or a transcript of only some of the oral proceedings will be a good enough record to consider the issues you are raising.

Completion and delivery: Once you deposit the estimated cost of the transcript or show the court you are indigent and need a transcript, the clerk will notify the reporter to prepare the transcript. When the reporter completes the transcript, the clerk will send both the reporter's transcript and clerk's transcript to the appellate division.

14 Is there any other part of the record that needs to be sent to the appellate division?

Yes. There are two other parts of the official record that need to be sent to the appellate division:

- Documents filed in the trial court: The trial court clerk is responsible for preparing a record of the written documents filed in your case, called a "clerk's transcript," and sending this to the appellate division. (The documents the clerk must include in this transcript are listed in rule 8.912 of the California Rules of Court. You can get a copy of this rule at any courthouse or county law library or online at www.courts.ca.gov/rules.htm.)
- exhibits submitted during trial: Exhibits, such as photographs or maps, that were admitted in evidence, refused, or lodged (temporarily placed with the court) in the trial court are considered part of the record on appeal. If you want the appellate division to consider an exhibit, however, you must ask the trial court clerk to send the original exhibit to the appellate division within 10 days after the last respondent's brief is filed in the appellate division. (See rule 8.921 of the California Rules of Court for more information about this procedure. You can get a copy of this rule at any courthouse or county law library or online at www.courts.ca.gov/rules.htm.)

Sometimes, the trial court returns an exhibit to a party at the end of the trial. If the trial court returned an exhibit to you or another party and you or the other party ask for the exhibit to be sent to the appellate division, the party who has the exhibit must deliver that exhibit to the appellate division as soon as possible.

(15) What happens after the record is prepared?

As soon as the record of the oral proceeding is ready, the clerk of the trial court will send it to the appellate division along with the clerk's transcript. When the appellate division receives this record, it will send you a notice telling you when you must file your brief in the appellate division.

(16) What is a brief?

A brief is a party's written description of the facts in the case, the law that applies, and the party's argument about the issues being appealed. If you are represented by a lawyer in your appeal, your lawyer will prepare your brief. If you are not represented by a lawyer in your appeal, you will have to prepare your brief yourself. You should read rules 8.927–8.928 of the California Rules of Court, which set out the requirements for preparing, serving, and filing briefs in infraction appeals, including requirements for the format and length of these briefs. You can get these rules at any courthouse or county law library or online at www.courts.ca.gov/rules.htm.

Contents: If you are the appellant (the party who is appealing), your brief, called the "appellant's opening brief," must clearly explain what you believe are the legal errors made in the trial court. Your brief must refer to the exact places in the clerk's transcript and the statement on appeal (or other record of the oral proceedings) that support your argument. Remember that an appeal is not a new trial. The appellate division will not consider new evidence, such as the testimony of new witnesses or new exhibits, so do not include any new evidence in your brief.

Serving and filing: You must serve and file your brief in the appellate division by the deadline the court set in the notice it sent you, which is usually 30 days after the record is filed in the appellate division. If you do not file your brief by the deadline set by the appellate division, the court may dismiss your appeal.

"Serve and file" means that you must:

 Have somebody over 18 years old who is not a party to the case—so not you—mail or deliver ("serve") the brief to the respondent (the prosecuting agency) and any other party in the way required by law.



Information on Appeal Procedures for Infractions

- Make a record that the brief has been served. This record is called a "proof of service." *Proof of Service* (*Appellate Division*) (form APP-109) can be used to make this record. The proof of service must show who served the brief, who was served with the brief, how the brief was served (by mail or in person), and the date the brief was served.
- File the original brief and the proof of service with the appellate division. You should make a copy of the brief you are planning to file for your own records before you file it with the court. It is a good idea to bring or mail an extra copy of the brief to the clerk when you file your original and ask the clerk to stamp this copy to show that the original has been filed.

You can get more information about how to serve court papers and proof of service from *What Is Proof of Service?* (form APP-109-INFO) and at www.courts.ca.gov/selfhelp-serving.htm.

(17) What happens after I file my brief?

Within 30 days after you serve and file your brief, the respondent (the prosecuting agency) may, but is not required to, respond by serving and filing a respondent's brief. If the respondent does not file a brief, the appellant does not automatically win the appeal. The court will decide the appeal on the record, the appellant's brief, and any oral argument by the appellant.

If the respondent serves and files a brief, within 20 days after the respondent's brief was served, you may, but are not required to, serve and file another brief replying to the respondent's brief. This is called a "reply brief."

What happens after all the briefs have been filed?

Once all the briefs have been served and filed or the time to serve and file them has passed, the court will notify you of the date for oral argument in your case.

(19) What is oral argument?

"Oral argument" is the parties' chance to explain their arguments to the appellate division judges in person.

You do not have to participate in oral argument, if you do not want to; you can notify the appellate division that you want to "waive" oral argument. If all parties waive oral argument, the judges will decide your appeal based on the briefs and the record that were submitted. But if one party waives oral argument and another party or parties does not, the appellate division will hold oral argument with the party or parties who did not waive it.

If you do choose to participate in oral argument, you will have up to five minutes for your argument, unless the court orders otherwise. Remember that the judges will already have read the briefs, so you do not need to read your brief to the judges. It is more helpful to tell the judges what you think is most important in your appeal or ask the judges if they have any questions you could answer.

(20) What happens after oral argument?

After oral argument is held (or the date it was scheduled passes if all the parties waive oral argument), the judges of the appellate division will make a decision about your appeal. The appellate division has 90 days after the date scheduled for oral argument to decide the appeal. The clerk of the court will mail you a notice of that decision.

What should I do if I want to give up my appeal?

If you decide you do not want to continue with your appeal, you must file a written document with the appellate division notifying it that you are giving up (this is called "abandoning") your appeal. You can use *Abandonment of Appeal (Infraction)* (form CR-145) to file this notice in an infraction case. You can get form CR-145 at any courthouse or county law library or online at www.courts.ca.gov/forms.htm.

If you decide not to continue your appeal and it is dismissed, you will (with only very rare exceptions) permanently give up the chance to raise any objections to your conviction, sentence, or other matter that you could have raised in the appeal. If your punishment was stayed during the appeal, you may be required to start complying with your punishment immediately after your appeal is dismissed.

ATTORNEY OR PARTY WITHOUT ATTORNEY (Name, State Bar number, and address):	FOR COURT USE ONLY			
	DRAFT			
TELEPHONE NO.: FAX NO. (Optional):				
E-MAIL ADDRESS (Optional): ATTORNEY FOR (Name):	02/24/2012			
	02/24/2012			
SUPERIOR COURT OF CALIFORNIA, COUNTY OF STREET ADDRESS:	l EC			
MAILING ADDRESS:				
CITY AND ZIP CODE:				
BRANCH NAME:				
	CASE NUMBER:			
PLAINTIFF/PETITIONER:				
DEFENDANT/DECRONDENT.	JUDICIAL OFFICER:			
DEFENDANT/RESPONDENT:				
	DEPT.:			
NOTICE OF CHANGE OF ADDRESS OR OTHER	DEFT			
CONTACT INFORMATION				
1. Please take notice that, as of (date):				
the following self-represented party or				
the attorney for:				
a. plaintiff (name):				
b. defendant (name):				
c. petitioner (name):				
d. respondent (name):				
e other (describe):				
has changed his or her address for service of notices and documents or other conta	ct information in the above-captioned			
A list of additional parties represented is provided in Attachment 1.				
2. The new address or other contact information for <i>(name):</i>				
is as follows:				
a. Street:				
b. City:				
c. Mailing address (if different from above):				
d. State and zip code:				
e. Telephone number:				
f. Fax number (if available):				
g. E-mail address (if available):				
3. All notices and documents regarding the action should be sent to the above address.				
Date:				
.				
<u> </u>				
(TYPE OR PRINT NAME) (SIGNA	ATURE OF PARTY OR ATTORNEY) Page 1 o			

PLAINTIFF:	CASE NUMBER:
DEFENDANT:	

PROOF OF SERVICE BY FIRST-CLASS MAIL NOTICE OF CHANGE OF ADDRESS OR OTHER CONTACT INFORMATION								
(NOTE: You cannot serve the Notice of Change of Address or Other Contact Information if you are a party in the action. T person who served the notice must complete this proof of service.)								
1.	I am at least 18 years old and not a party to place, and my residence or business address	this action. I am a resident of or employed in the county where the mailing took is (specify):						
2.	I served a copy of the <i>Notice of Change of Ac</i> postage fully prepaid and <i>(check one):</i> a deposited the sealed envelope with	ddress or Other Contact Information by enclosing it in a sealed envelope with the United States Postal Service.						
	with which I am readily familiar. On	ection and processing for mailing, following this business's usual practices, the same day correspondence is placed for collection and mailing, it is business with the United States Postal Service.						
3.	The Notice of Change of Address or Other Coa. on (date): b. from (city and state):	ontact Information was mailed:						
4.	The envelope was addressed and mailed as follows:							
	a. Name of person served:	c. Name of person served:						
	Street address:	Street address:						
	City:	City:						
	State and zip code:	State and zip code:						
	b. Name of person served:	d. Name of person served:						
	Street address:	Street address:						
	City:	City:						
	State and zip code:	State and zip code:						
	Names and addresses of additional persons	s served are attached. (You may use form POS-030(P).)						
I de	eclare under penalty of perjury under the laws o	of the State of California that the foregoing is true and correct.						
	ite:	Ç Ç						
		•						
	(TYPE OR PRINT NAME OF DECLARANT)	(SIGNATURE OF DECLARANT)						