### **Child Welfare County Data Profiles for the Courts**

Produced for
The Center For Families, Children & the Courts
Judicial Council of California
455 Golden Gate Avenue
San Francisco, CA 94102

Contact: Don Will, Manager, Operations & Programs Division <u>Don.Will@jud.ca.gov</u>

by
Bill Dawson Consulting
Technical questions: billcdawson@gmail.com

All charts and tables in this report are drawn from publically accessible child welfare data. These reports will have limited utility in counties with small caseloads (50 cases or fewer), however we will make them available for use in all 58 counties in California. Caution should be exercised in the interpretation of the contents of these reports when caseloads are small. Attempts to extrapolate, infer or generalize may lead to erroneous conclusions when cell sizes are small.

# San Luis Obispo County Dependency Dashboard

	D	ependency D	asnboard			
Jan 1, 2016	Children with cases	443	Preceding Year <b>Entries</b>	204	Preceding Year <b>Exits</b>	193
	Court dependent/court ordered		In care 8+ days		n care 8+ days	
Children with cases			Court depend	ent out-of-home	e placements (I	N=332)
Total court	443		Family setting	- kin		49
FC court dependent	332		Family setting	- non kin		197
FM court ordered	111		County, FFA, GuardDep.,	and Pre-Adopt		
			Congregate ca	are		23
			SILP			35
			Other			28
			•	er-Care, Transitional Housing, y, Trial Home Visit, and Other		
All Preceding Year Exits						
Reunified	Adopted	Kin-GAP	Other Guardianship	Emancipated	Other	Total
97	62	3	7	10	14	193
Regardless of length of time in care						

Area I	San Luis Obispo
Area 2	California

#### I. Court: Children in Court Ordered Family Maintenance (FM) and Court Dependent, Child Welfare Supervised Foster Care (FC), and Total

Interval	
Jan I	

	2006	2007	2008	2009	2010	2011	2012	2013	2014	2015	2016	
San Luis Obispo	San Luis Obispo											
FM	100	87	75	137	99	91	93	108	105	80	111	
FC	311	352	340	289	297	305	302	334	328	326	332	
Total	411	439	415	426	396	396	395	442	433	406	443	
California												
FM	15,221	16,251	17,428	16,795	16,096	16,348	17,604	18,040	18,574	18,787	17,900	
FC	66,750	65,350	62,241	55,995	51,401	49,138	47,408	49,095	53,486	55,475	55,390	
Total	81,971	81,601	79,669	72,790	67,497	65,486	65,012	67,135	72,060	74,262	73,290	

22.0%
8.9%
11.9%
9.5%
12.7%
11.9%

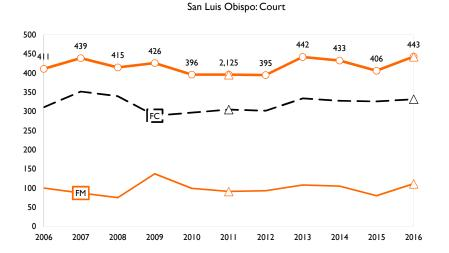
Point in Time

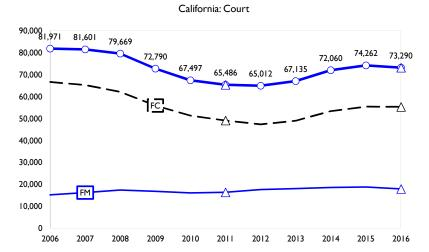
2011

2016

Time I:

Time 2:





Note: These data do not include voluntary cases in either family maintenance or foster care. See chart 2 for voluntary cases and endnotes for definition of voluntary foster care cases.

http://cssr.berkeley.edu/ucb\_childwelfare/CaseServiceComponents.aspx for FM http://cssr.berkeley.edu/ucb\_childwelfare/PIT.aspx for FC

Area I	San Luis Obispo
Area 2	California

#### 2. Voluntary: Children in Voluntary Family Maintenance (FM) and Non Court Dependent, Child Welfare Supervised Foster Care (FC), and Total

Jan	I				
	_	_	_	-	

Interval

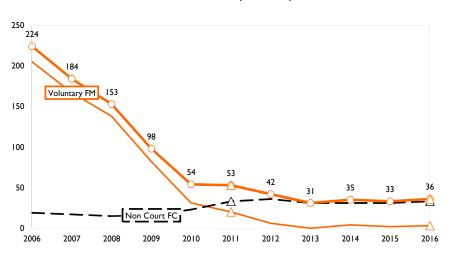
	2006	2007	2008	2009	2010	2011	2012	2013	2014	2015	i
San Luis Obispo											
Voluntary FM	205	167	138	82	31	20	6	0	4	2	2
Non Court FC	19	17	15	16	23	33	36	31	31	31	
Total	224	184	153	98	54	53	42	31	35	33	i
California											-
Voluntary FM	13,614	13,934	13,478	11,395	9,891	10,497	10,917	9,314	8,488	7,287	i
Non Court FC	9,016	8,692	7,862	7,398	6,980	6,603	6,290	6,400	6,474	6,338	3
Total	22,630	22,626	21,340	18,793	16,871	17,100	17,207	15,714	14,962	13,625	,

	Point in Time
Time I:	201
Time 2:	2016
	% Change
	-85.0%
	0.0%
	-32.19
	-43.4%
	-9.4%
	-30.3%

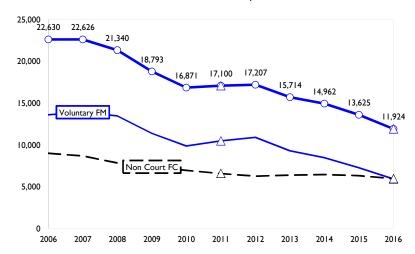
2016

5,944 5,980 11,924

#### San Luis Obispo:Voluntary



#### California:Voluntary



http://cssr.berkeley.edu/ucb\_childwelfare/CaseServiceComponents.aspx for FM http://cssr.berkeley.edu/ucb\_childwelfare/PIT.aspx for FC

### 3. Juvenile Dependency Filings Original, Subsequent, and Total

Interval Jul 1-Jun 30



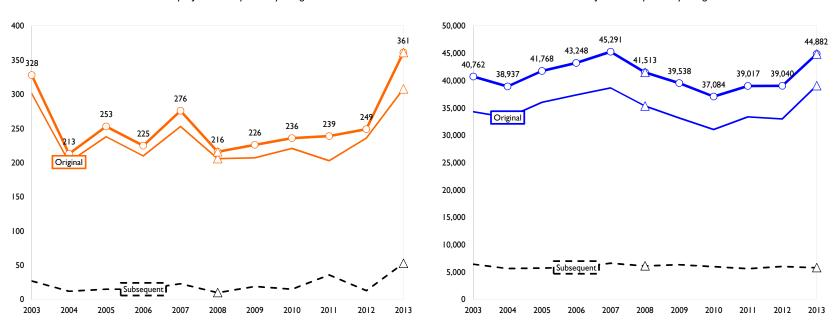
*	2003	2004	2005	2006	2007	2008	2009	2010	2011	2012	2013
San Luis Obispo	San Luis Obispo										
Original	301	201	238	210	253	206	207	221	203	236	308
Subsequent	27	12	15	15	23	10	19	15	36	13	53
Total	328	213	253	225	276	216	226	236	239	249	361
California											
Original	34,326	33,264	36,024	37,384	38,658	35,372	33,170	31,063	33,386	32,990	39,069
Subsequent	6,436	5,673	5,744	5,864	6,633	6,141	6,368	6,021	5,631	6,050	5,813
Total	40,762	38,937	41,768	43,248	45,291	41,513	39,538	37,084	39,017	39,040	44,882

Yr. Ending\*
Time 1: 2008
Time 2: 2013
% Change
49.5%
430.0%
67.1%

10.5%
-5.3%
8.1%

San Luis Obispo: Juvenile Dependency Filings

California: Juvenile Dependency Filings



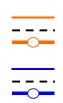
Source: Judicial Branch Statistical Information System (JBSIS) data warehouse, data submitted and amended by the courts and loaded into the JBSIS database as of June 28, 2013.

Note: Data include filings of original and subsequent petitions. Discrepancies between these data and data in the Court Statistics Report are a result of the fact that JBSIS data are continually updated as data become available. \*Listed years represent end year of interval. For example, interval Jul 1-Jun 30 and year 2006 represents data from Jul 1, 2005-Jun 30, 2006.

Area I	San Luis Obispo
Area 2	California

### 4. Children in Court-Ordered Family Maintenance (FM) Pre-Placement, Post-Placement, and Total

Interval	
lan I	

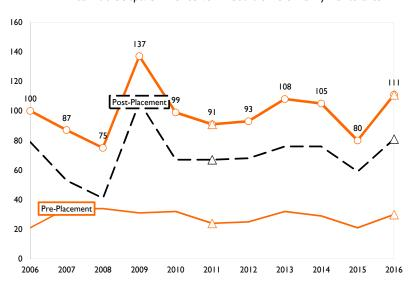


	2006	2007	2008	2009	2010	2011	2012	2013	2014	2015	2016
San Luis Obispo											
Pre-Placement	21	34	34	31	32	24	25	32	29	21	30
Post-Placement	79	53	41	106	67	67	68	76	76	59	81
FM Total	100	87	75	137	99	91	93	108	105	80	111
California											
Pre-Placement	4,977	5,373	5,725	5,493	5,784	7,039	7,919	9,112	9,492	9,699	9,602
Post-Placement	10,244	10,878	11,703	11,302	10,312	9,309	9,685	8,928	9,082	9,088	8,298
FM Total	15,221	16,251	17,428	16,795	16,096	16,348	17,604	18,040	18,574	18,787	17,900

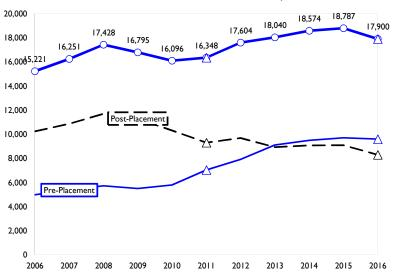
	FOILL III TIIIIe
Time I:	2011
Time 2:	2016
	% Change
	25.0%
	20.9%
	22.0%
	36.4%

36.4%	
-10.9%	
9.5%	

#### San Luis Obispo: Children Served in Court-Ordered Family Maintenance



### California: Children Served in Court-Ordered Family Maintenance



Note: Family Maintenance case services provided after Family Reunification and/or Permanent Placement case services that were provided during the same case opening are classed as Post-Placement Family Maintenance case services. Otherwise Family Maintenance case services are classed as Pre-Placement Family Maintenance services.

http://cssr.berkeley.edu/ucb\_childwelfare/CaseServiceComponents.aspx

Area I	San Luis Obispo
Area 2	California

#### 5. Children Entering and Exiting Child Welfare Supervised Foster Care

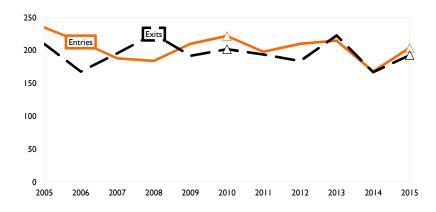
Interval Jan I-Dec 31	

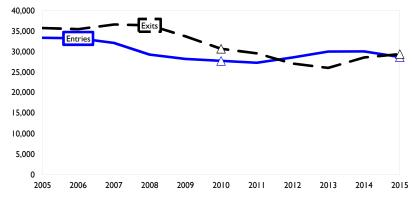
	* 2005	2006	2007	2008	2009	2010	2011	2012	2013	2014	2015
San Luis Obispo											
Entries	235	213	188	184	210	222	198	210	215	168	204
Exits	210	168	196	225	192	202	194	184	223	167	193
California											
Entries	33,354	33,204	32,096	29,245	28,186	27,715	27,253	28,528	29,978	30,016	28,636
Exits	35,737	35,458	36,600	36,395	33,723	30,671	29,583	27,078	26,009	28,549	29,378

Yr. Ending\*
Time 1: 2010
Time 2: 2015
% Change
-8.1%
-4.5%
3.3%
-4.2%

San Luis Obispo: Children Entering and Exiting Foster Care

California: Children Entering and Exiting Foster Care



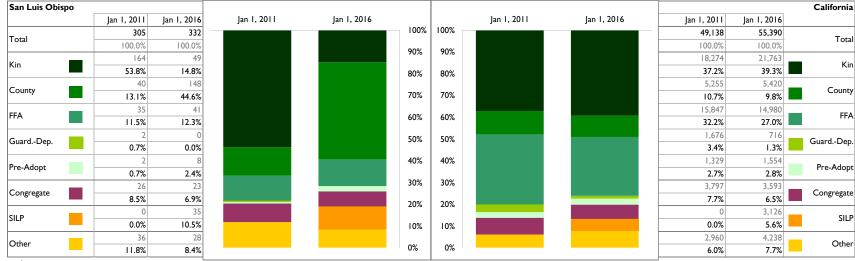


Notes: Data are limited to children in foster care for eight days or more. Children entering or exiting care more than once during the period are counted once. These data include child-welfare-supervised foster children (and exclude those supervised by probation and other agencies). An exit is defined as the end of a foster care placement episode, not necessarily termination of jurisdiction. See endnotes for more information.

http://cssr.berkeley.edu/ucb\_childwelfare/Entries.aspx for Entries
http://cssr.berkeley.edu/ucb\_childwelfare/Exits.aspx for Exits

<sup>\*</sup>Listed years represent end year of interval. For example, interval Jul 1-Jun 30 and year 2006 represents data from Jul 1, 2005-Jun 30, 2006.

#### 6. Children in Court Dependent, Child Welfare Supervised Foster Care, by Placement Type http://cssr.berkeley.edu/ucb\_childwelfare/PIT.aspx Interval Time I: 2011 2011 2016 Jan I 2006 2007 2008 2009 2010 2012 2013 2014 2015 2016 Time 2: San Luis Obispo % Change 181 204 212 166 163 164 163 173 156 97 49 -70.1% Kin 40 108 County 42 53 33 37 44 48 56 68 148 270.0% Family 35 FFA 51 55 52 38 41 38 28 35 41 17.1% 45 Setting Guardian-Dep. 0 2 0 -100.0% -1 0 0 0 0 2 5 Pre-Adopt 3 2 3 4 11 7 300.0% 20 26 23 -11.5% Congregate Care 13 15 17 15 20 18 18 23 0 0 18 33 35 SILP 0 0 0 0 0 3 N.A. 24 36 23 Other 20 23 23 28 21 32 32 28 -22.2% 297 Total 311 352 340 289 305 302 334 328 326 332 8.9% California Kin 25,497 25,359 24,353 20,762 18,462 18,274 18,525 19,688 21,206 21,521 21,763 19.1% 5,255 3.1% County 7,980 7,310 6,565 5,904 5,218 5,022 4,961 5,206 5,396 5,420 Family FFA 16,749 15,847 14,375 15,279 14,980 -5.5% 17,724 18,116 17,705 16,914 14,075 14,903 Setting Guardian-Dep. 3,028 2,841 2,760 2,420 2,066 1,676 1,406 1,233 1,022 841 716 -57.3% Pre-Adopt 1,852 1,950 1,959 2,065 1,855 1,329 1,348 1,174 1,276 1,427 1,554 16.9% Congregate Care 6,239 5,683 5,164 4,427 3,816 3,797 3,645 3,678 3.732 3,743 3,593 -5.4% N.A. SILP 0 0 0 0 22 1,017 2,616 3,219 3,126 Other 4,430 4,091 3,735 3,503 3,235 2,960 3,065 3,269 3,525 4,049 4,238 43.2% 65,350 62,241 51,401 49,138 47,408 49,095 53,486 55,475 55,390 12.7% Total 66,750 55,995



See endnotes for additional information.

Data Source: California Child Welfare Indicators Project (CCWIP). University of California at Berkeley. CWS/CMS 2016 Quarter | Extract. http://cssr.berkeley.edu/ucb\_childwelfare/

Area 2 San Luis Obispo

California

#### 7. In Care Rates, by Race and Ethnicity

#### Number of Children in the Population (For Children Ages 0-17)

Interval

Jul I

2005	2006	2007	2008	2009	2010	2011	2012	2013	2014	2015
580	582	566	544	454	477	451	429	403	399	385
32,419	32,880	32,896	32,451	28,437	28,890	28,447	28,049	27,766	27,483	27,330
16,397	16,951	17,449	17,856	17,554	17,978	17,842	17,737	17,650	17,693	17,709
1,349	1,488	1,615	1,624	1,159	1,220	1,230	1,257	1,284	1,338	1,402
245	240	243	243	226	232	224	217	211	203	198
50,990	52,141	52,769	52,718	47,830	48,797	48,194	47,689	47,314	47,116	47,024
607,462	595,062	583,892	573,526	545,047	527,695	516,416	503,885	493,035	487,981	483,405
2,974,859	2,911,834	2,855,496	2,796,296	2,654,374	2,560,676	2,526,028	2,505,391	2,486,123	2,465,851	2,459,294
4,598,698	4,658,641	4,711,232	4,748,172	4,718,325	4,747,973	4,722,627	4,697,887	4,669,624	4,675,027	4,675,761
980,526	983,849	987,544	989,273	965,249	1,006,311	1,001,196	999,957	1,008,249	1,017,657	1,026,960
41,780	40,917	40,437	40,154	39,093	37,975	37,148	36,289	35,620	35,119	34,626
9,203,325	9,190,303	9,178,601	9,147,421	8,922,088	8,880,630	8,803,415	8,743,409	8,692,651	8,681,635	8,680,046
	32,419 16,397 1,349 245 50,990 607,462 2,974,859 4,598,698 980,526 41,780	580 582 32,419 32,880 16,397 16,951 1,349 1,488 245 240 50,990 52,141 607,462 595,062 2,974,859 2,911,834 4,598,698 4,658,641 980,526 983,849 41,780 40,917	580         582         566           32,419         32,880         32,896           16,397         16,951         17,449           1,349         1,488         1,615           245         240         243           50,990         52,141         52,769           607,462         595,062         583,892           2,974,859         2,911,834         2,855,496           4,598,698         4,658,641         4,711,232           980,526         983,849         987,544           41,780         40,917         40,437	580         582         566         544           32,419         32,880         32,896         32,451           16,397         16,951         17,449         17,856           1,349         1,488         1,615         1,624           245         240         243         243           50,990         52,141         52,769         52,718           607,462         595,062         583,892         573,526           2,974,859         2,911,834         2,855,496         2,796,296           4,598,698         4,658,641         4,711,232         4,748,172           980,526         983,849         987,544         989,273           41,780         40,917         40,437         40,154	580         582         566         544         454           32,419         32,880         32,896         32,451         28,437           16,397         16,951         17,449         17,856         17,554           1,349         1,488         1,615         1,624         1,159           245         240         243         243         226           50,990         52,141         52,769         52,718         47,830           607,462         595,062         583,892         573,526         545,047           2,974,859         2,911,834         2,855,496         2,796,296         2,654,374           4,598,698         4,658,641         4,711,232         4,748,172         4,718,325           980,526         983,849         987,544         989,273         965,249           41,780         40,917         40,437         40,154         39,093	580         582         566         544         454         477           32,419         32,880         32,896         32,451         28,437         28,890           16,397         16,951         17,449         17,856         17,554         17,978           1,349         1,488         1,615         1,624         1,159         1,220           245         240         243         243         226         232           50,990         52,141         52,769         52,718         47,830         48,797           607,462         595,062         583,892         573,526         545,047         527,695           2,974,859         2,911,834         2,855,496         2,796,296         2,654,374         2,560,676           4,598,698         4,658,641         4,711,232         4,748,172         4,718,325         4,747,973           980,526         983,849         987,544         989,273         965,249         1,006,311           41,780         40,917         40,437         40,154         39,093         37,975	580         582         566         544         454         477         451           32,419         32,880         32,896         32,451         28,437         28,890         28,447           16,397         16,951         17,449         17,856         17,554         17,978         17,842           1,349         1,488         1,615         1,624         1,159         1,220         1,230           245         240         243         243         226         232         224           50,990         52,141         52,769         52,718         47,830         48,797         48,194           607,462         595,062         583,892         573,526         545,047         527,695         516,416           2,974,859         2,911,834         2,855,496         2,796,296         2,654,374         2,560,676         2,526,028           4,598,698         4,658,641         4,711,232         4,748,172         4,718,325         4,747,973         4,722,627           980,526         983,849         987,544         989,273         965,249         1,006,311         1,001,196           41,780         40,917         40,437         40,154         39,093         37,975 <t< td=""><td>580         582         566         544         454         477         451         429           32,419         32,880         32,896         32,451         28,437         28,890         28,447         28,049           16,397         16,951         17,449         17,856         17,554         17,978         17,842         17,737           1,349         1,488         1,615         1,624         1,159         1,220         1,230         1,257           245         240         243         243         226         232         224         217           50,990         52,141         52,769         52,718         47,830         48,797         48,194         47,689           607,462         595,062         583,892         573,526         545,047         527,695         516,416         503,885           2,974,859         2,911,834         2,855,496         2,796,296         2,654,374         2,560,676         2,526,028         2,505,391           4,598,698         4,658,641         4,711,232         4,748,172         4,718,325         4,747,973         4,722,627         4,697,887           980,526         983,849         987,544         989,273         965,249         <td< td=""><td>580         582         566         544         454         477         451         429         403           32,419         32,880         32,896         32,451         28,437         28,890         28,447         28,049         27,766           16,397         16,951         17,449         17,856         17,554         17,978         17,842         17,737         17,650           1,349         1,488         1,615         1,624         1,159         1,220         1,230         1,257         1,284           245         240         243         243         226         232         224         217         211           50,990         52,141         52,769         52,718         47,830         48,797         48,194         47,689         47,314           607,462         595,062         583,892         573,526         545,047         527,695         516,416         503,885         493,035           2,974,859         2,911,834         2,855,496         2,796,296         2,654,374         2,560,676         2,526,028         2,505,391         2,486,123           4,598,698         4,658,641         4,711,232         4,748,172         4,718,325         4,747,973         4,722,62</td><td>580         582         566         544         454         477         451         429         403         399           32,419         32,880         32,896         32,451         28,437         28,890         28,447         28,049         27,766         27,483           16,397         16,951         17,449         17,856         17,554         17,978         17,842         17,737         17,650         17,693           1,349         1,488         1,615         1,624         1,159         1,220         1,230         1,257         1,284         1,338           245         240         243         243         226         232         224         217         211         203           50,990         52,141         52,769         52,718         47,830         48,797         48,194         47,689         47,314         47,116           607,462         595,062         583,892         573,526         545,047         527,695         516,416         503,885         493,035         487,981           2,974,859         2,911,834         2,855,496         2,796,296         2,654,374         2,560,676         2,526,028         2,505,391         2,486,123         2,465,851</td></td<></td></t<>	580         582         566         544         454         477         451         429           32,419         32,880         32,896         32,451         28,437         28,890         28,447         28,049           16,397         16,951         17,449         17,856         17,554         17,978         17,842         17,737           1,349         1,488         1,615         1,624         1,159         1,220         1,230         1,257           245         240         243         243         226         232         224         217           50,990         52,141         52,769         52,718         47,830         48,797         48,194         47,689           607,462         595,062         583,892         573,526         545,047         527,695         516,416         503,885           2,974,859         2,911,834         2,855,496         2,796,296         2,654,374         2,560,676         2,526,028         2,505,391           4,598,698         4,658,641         4,711,232         4,748,172         4,718,325         4,747,973         4,722,627         4,697,887           980,526         983,849         987,544         989,273         965,249 <td< td=""><td>580         582         566         544         454         477         451         429         403           32,419         32,880         32,896         32,451         28,437         28,890         28,447         28,049         27,766           16,397         16,951         17,449         17,856         17,554         17,978         17,842         17,737         17,650           1,349         1,488         1,615         1,624         1,159         1,220         1,230         1,257         1,284           245         240         243         243         226         232         224         217         211           50,990         52,141         52,769         52,718         47,830         48,797         48,194         47,689         47,314           607,462         595,062         583,892         573,526         545,047         527,695         516,416         503,885         493,035           2,974,859         2,911,834         2,855,496         2,796,296         2,654,374         2,560,676         2,526,028         2,505,391         2,486,123           4,598,698         4,658,641         4,711,232         4,748,172         4,718,325         4,747,973         4,722,62</td><td>580         582         566         544         454         477         451         429         403         399           32,419         32,880         32,896         32,451         28,437         28,890         28,447         28,049         27,766         27,483           16,397         16,951         17,449         17,856         17,554         17,978         17,842         17,737         17,650         17,693           1,349         1,488         1,615         1,624         1,159         1,220         1,230         1,257         1,284         1,338           245         240         243         243         226         232         224         217         211         203           50,990         52,141         52,769         52,718         47,830         48,797         48,194         47,689         47,314         47,116           607,462         595,062         583,892         573,526         545,047         527,695         516,416         503,885         493,035         487,981           2,974,859         2,911,834         2,855,496         2,796,296         2,654,374         2,560,676         2,526,028         2,505,391         2,486,123         2,465,851</td></td<>	580         582         566         544         454         477         451         429         403           32,419         32,880         32,896         32,451         28,437         28,890         28,447         28,049         27,766           16,397         16,951         17,449         17,856         17,554         17,978         17,842         17,737         17,650           1,349         1,488         1,615         1,624         1,159         1,220         1,230         1,257         1,284           245         240         243         243         226         232         224         217         211           50,990         52,141         52,769         52,718         47,830         48,797         48,194         47,689         47,314           607,462         595,062         583,892         573,526         545,047         527,695         516,416         503,885         493,035           2,974,859         2,911,834         2,855,496         2,796,296         2,654,374         2,560,676         2,526,028         2,505,391         2,486,123           4,598,698         4,658,641         4,711,232         4,748,172         4,718,325         4,747,973         4,722,62	580         582         566         544         454         477         451         429         403         399           32,419         32,880         32,896         32,451         28,437         28,890         28,447         28,049         27,766         27,483           16,397         16,951         17,449         17,856         17,554         17,978         17,842         17,737         17,650         17,693           1,349         1,488         1,615         1,624         1,159         1,220         1,230         1,257         1,284         1,338           245         240         243         243         226         232         224         217         211         203           50,990         52,141         52,769         52,718         47,830         48,797         48,194         47,689         47,314         47,116           607,462         595,062         583,892         573,526         545,047         527,695         516,416         503,885         493,035         487,981           2,974,859         2,911,834         2,855,496         2,796,296         2,654,374         2,560,676         2,526,028         2,505,391         2,486,123         2,465,851

Time 2:	2015
	% Change
	-19.3%
	-5.4%
	-1.5%
	14.9%
	-14.7%
	-3.6%
•	
	-8.4%
	-4.0%
	-1.5%
	2.1%
	-8.8%
	-2.3%
•	

Time I:

Time I:

Time 2:

2010

2010

2015
% Change
-47.8%
-12.0%
1.0%
-50.0%
150.0%
-9.5%
-15.0%
-3.6%
9.4%
-19.5%
-0.6%

#### Number of Children in Child Welfare Supervised Foster Care (For Children Ages 0-17)

Interval

Jul I

	2005	2006	2007	2008	2009	2010	2011	2012	2013	2014	2015
San Luis Obispo											
Black	13	14	20	17	16	23	16	15	17	12	12
White	217	229	232	214	185	183	199	225	222	187	161
Latino	106	107	104	124	91	105	115	110	105	89	106
Asian / P.I.	2	2	1	I	2	2	- 1	0	I	0	I
Native American	- 1	I	1	3	2	2	- 1	0	2	2	5
Total	339	353	358	359	296	315	332	350	347	290	285
California											
Black	22,170	20,495	18,880	16,999	15,214	13,683	12,792	11,788	11,644	11,697	11,637
White	19,949	18,829	17,776	15,508	13,994	13,148	13,020	12,576	12,553	12,731	12,681
Latino	31,771	32,071	32,642	29,960	27,527	25,651	25,500	25,296	26,739	28,170	28,058
Asian / P.I.	1,671	1,675	1,702	1,643	1,510	1,366	1,267	1,240	1,218	1,178	1,100
Native American	936	991	966	883	775	778	802	789	806	772	800
Total	76,497	74,061	71,966	64,993	59,020	54,626	53,381	51,689	52,960	54,548	54,276

http://cssr.berkeley.edu/ucb\_childwelfare/InCareRates.aspx for In Care Rates http://cssr.berkeley.edu/ucb\_childwelfare/DisparityIndices.aspx for Disparity Indices

Note: These data include children in foster care regardless of court status.

#### 7. (cont'd) In Care Rates, by Race and Ethnicity

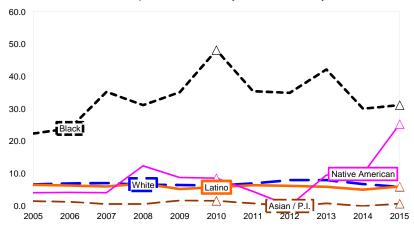
Number of Children in Child Welfare Supervised Foster Care per 1,000 Children in the Population (For Children Ages 0-17)

Interval
Jul I

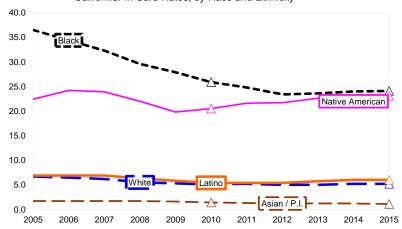
	2005	2006	2007	2008	2009	2010	2011	2012	2013	2014	2015
San Luis Obispo											
Black	22.4	24.0	35.3	31.2	35.2	48.2	35.5	35.0	42.2	30.1	31.2
White	6.7	7.0	7.1	6.6	6.5	6.3	7.0	8.0	8.0	6.8	5.9
Latino	6.5	6.3	6.0	6.9	5.2	5.8	6.4	6.2	5.9	5.0	6.0
Asian / P.I.	1.5	1.3	0.6	0.6	1.7	1.6	0.8	0.0	0.8	0.0	0.7
Native American	4.1	4.2	4.1	12.4	8.8	8.6	4.5	0.0	9.5	9.9	25.3
California											
Black	36.5	34.4	32.3	29.6	27.9	25.9	24.8	23.4	23.6	24.0	24.1
White	6.7	6.5	6.2	5.5	5.3	5.1	5.2	5.0	5.0	5.2	5.2
Latino	6.9	6.9	6.9	6.3	5.8	5.4	5.4	5.4	5.7	6.0	6.0
Asian / P.I.	1.7	1.7	1.7	1.7	1.6	1.4	1.3	1.2	1.2	1.2	1.1
Native American	22.4	24.2	23.9	22.0	19.8	20.5	21.6	21.7	22.6	22.0	23.1

Time I:	2010
Time 2:	2015
_	% Change
	-35.3%
	-6.3%
	3.4%
	-56.3%
	194.2%
· · · · · · · · · · · · · · · ·	
	-6.9%
	2.0%
	11.1%
	-21.4%
	12.7%

#### San Luis Obispo: In Care Rates, by Race and Ethnicity



#### California: In Care Rates, by Race and Ethnicity



Note: These data include children in foster care regardless of court status.

http://cssr.berkeley.edu/ucb\_childwelfare/InCareRates.aspx for In Care Rates http://cssr.berkeley.edu/ucb\_childwelfare/DisparityIndices.aspx for Disparity Indices

#### 8. Percent Recurrence of Maltreatment within Twelve Months

For Children with a Substantiated Allegation during Twelve-month Period

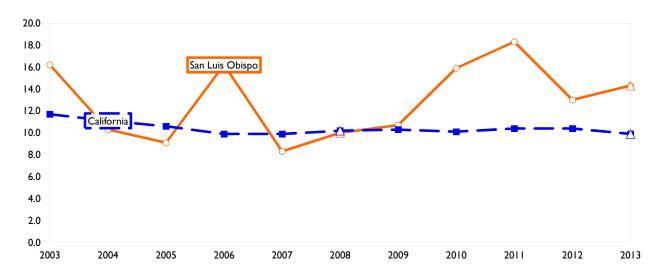
Interval Jan I-Dec 31



	* 2004	2005	2006	2007	2008	2009	2010	2011	2012	2013	2014
San Luis Obispo	16.2	10.3	9.1	16.2	8.3	10.0	10.7	15.9	18.3	13.0	14.3
California	11.7	11.1	10.6	9.9	9.9	10.2	10.3	10.1	10.4	10.4	9.9

Yr. Ending\*
Time 1: 2009
Time 2: 2014
% Change
43.0%
-2.9%

### San Luis Obispo and California: Percent Recurrence of Maltreatment within Twelve Months



If there is a subsequent report of maltreatment within 14 days of the earlier report, it is not counted as recurrent maltreatment. Youth who are age 18 or more are excluded from the calculation of the indicator. See endnotes for additional information.

\*Listed years represent end year of interval. For example, interval Jul I-Jun 30 and year 2006 represents an initial 12-month period of Jul I, 2005-Jun 30, 2006.

\*Listed years represent end year of interval. For example, interval Jul I-Jun 30 and year 2006 represents an initial 12-month period of Jul I, 2005-Jun 30, 2006.

Area I	San Luis Obispo
Area 2	California

#### 9. Percent of Children with Re-entries within Twelve Months

For Children with Entries during Twelve-month Period and Subsequent Exits to Reunification or Guardianship within Twelve Months

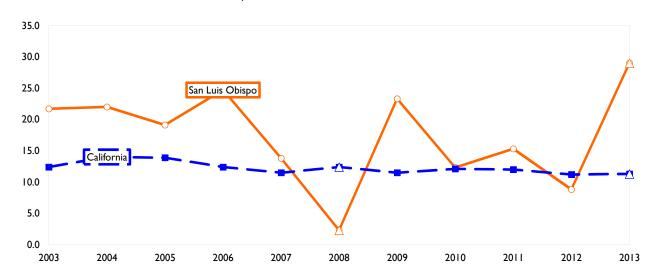
Interval
Jan I-Dec 31



*	2003	2004	2005	2006	2007	2008	2009	2010	2011	2012	2013
San Luis Obispo	21.7	22.0	19.1	24.7	13.8	2.3	23.3	12.3	15.3	8.8	29.0
California	12.4	14.0	13.9	12.4	11.5	12.4	11.5	12.1	12.0	11.2	11.3

Yr. Ending\*
Time 1: 2008
Time 2: 2013
% Change
1160.9%
-8.9%

#### San Luis Obispo and California: Percent with Re-entries within Twelve Months



Note: These data include children in foster care regardless of court status. An exit to reunification may or may not correspond with termination of jurisdiction. Exits to reunification remain as open court cases if families are receiving court ordered post-placement family maintenance services. See endnotes for additional information. \*Listed years represent end year of interval. For example, interval Jul 1-Jun 30 and year 2006 represents data from Jul 1, 2005-Jun 30, 2006.

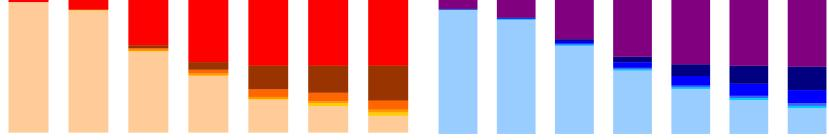
http://cssr.berkeley.edu/ucb\_childwelfare/P4.aspx

Area I	San Luis Obispo
Area 2	California

Data Source: California Child Welfare Indicators Project (CCWIP). University of California at Berkeley. CWS/CMS 2016 Quarter I Extract. http://cssr.berkeley.edu/ucb\_childwelfare/

10.a. Percent Exiting Placement to Permanency Over Time by Exit Type For Children Entering Child Welfare Supervised Foster Care January 1, 2012 to December 31, 2012

	3 MONTHS	6 MONTHS	12 MONTHS	18 MONTHS	24 MONTHS	30 MONTHS	36 MONTHS	3 MONTHS	6 MONTHS	12 MONTHS	18 MONTHS	24 MONTHS	30 MONTHS	36 MONTHS
	San Luis Obispo (N=2	03)						California (I	N=27,431)					
Reunified	7.9	13.3	38.4	50.2	52.7	52.7	52.7	13.2	19.2	34.2	46.4	51.6	52.7	53.3
Adopted			2.0	5.4	16.7	19.2	24.6	0.1	0.2	1.3	3.8	8.1	12.6	16.2
Guardianship			1.0	2.5	5.4	5.9	6.4	0.3	0.6	1.9	3.9	6.6	8.3	9.
Emancipated			1.0	1.5	1.5	1.5	2.0	0.1	0.3	0.7	1.0	1.3	1.6	1.1
Other		0.5	0.5	0.5	0.5	2.0	2.5	0.3	0.6	0.8	0.9	1.1	1.4	1.6
In Care	92.1	86.2	57.1	39.9	23.2	18.7	11.8	85.9	79.1	61.2	44.0	31.3	23.5	17.9



3 MONTHS 6 MONTHS 12 MONTHS 18 MONTHS 24 MONTHS 30 MONTHS 36 MONTHS 37 MONTHS 6 MONTHS 12 MONTHS 18 MONTHS 24 MONTHS 30 MONTHS 36 MONTHS 37 MONTHS 6 MONTHS 12 MONTHS 18 MONTHS 18 MONTHS 38 MONTHS

Note: These data are limited to cases in which a child spent eight days or more in foster care. These data include children in foster care regardless of court status.

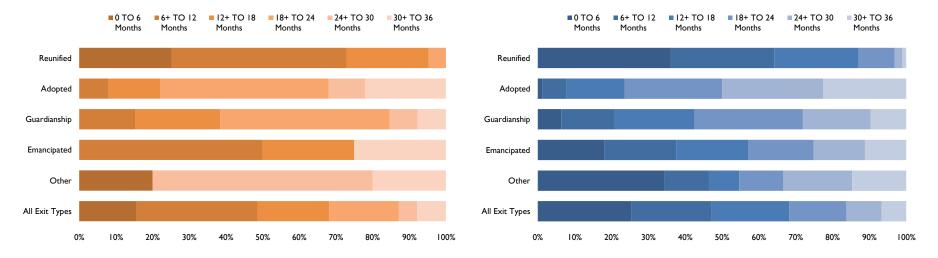
http://cssr.berkeley.edu/ucb\_childwelfare/P1.aspx

Area 2 California

10.b. Percent Exiting Placement Within Specified Time Frames by Exit Type

For Children Entering Child Welfare Supervised Foster Care January 1, 2012 to December 31, 2012 and Exiting Within 36 Months

	0 TO 6	6+ TO 12	12+ TO 18	18+ TO 24	24+ TO 30			0 TO 6	6+ TO 12	12+ TO 18	18+ TO 24	24+ TO 30	30+ TO 36	
	Months	Months	Months	Months	Months	Months	Total (n)	Months	Months	Months	Months	Months	Months	Total (n)
	San I	_uis Obispo: 2	03 entries: 179	(88%) exited	+ 24 (12%) in	care at 36 mos	<b>5.</b>	(	California: 27	,431 entries: 2	22,510 (82%) e	exited + 4,921 (189	6) in care at 36	mos.
Reunified (%)	25.2	47.7	22.4	4.7	0.0	0.0	107	36.0	28.1	22.8	9.9	2.1	1.0	14,616
Adopted (%)	0.0	8.0	14.0	46.0	10.0	22.0	50	1.2	6.5	15.9	26.4	27.4	22.6	4,454
Guardianship (%)	0.0	15.4	23.1	46.2	7.7	7.7	13	6.4	14.5	21.7	29.5	18.3	9.7	2,508
Emancipated (%)	0.0	50.0	25.0	0.0	0.0	25.0	4	18.0	19.5	19.5	17.8	13.9	11.2	482
Other (%)	20.0	0.0	0.0	0.0	60.0	20.0	5	34.4	12.0	8.2	12.0	18.7	14.7	450
All Exit Types (%)	15.6	33.0	19.6	19.0	5.0	7.8	179	25.4	21.8	21.0	15.5	9.5	6.7	22,510
Still in Care							24							4,921



Note: These data are limited to cases in which a child spent eight days or more in foster care. These data include children in foster care regardless of court status.

http://cssr.berkeley.edu/ucb\_childwelfare/P1.aspx

Data Source: California Child Welfare Indicators Project (CCWIP). University of California at Berkeley. CWS/CMS 2016 Quarter 1 Extract.

http://cssr.berkeley.edu/ucb\_childwelfare/

### Area 2 San Luis Obispo Area 2 California

## 10.c. Percent Exiting Placement to Permanency Over Time by Exit Type For Children Entering Child Welfare Supervised Foster Care January 1, 2012 to December 31, 2012

	3 MONTHS	6 MONTHS	12 MONTHS	18 MONTHS	24 MONTHS	30 MONTHS	36 MONTHS	3 MONTHS	6 MONTHS	12 MONTHS	18 MONTHS	24 MONTHS	30 MONTHS	36 MONTHS
	San Luis Obispo: Rela	itive Placeme	nt (N=87)					California: R	elative Place	ement (N=11,2	268)			
Reunified	9.2	18.4	50.6	65.5	67.8	67.8	67.8	8.3	14.3	31.0	44.6	50.2	51.3	51.7
Adopted			2.3	2.3	11.5	11.5	17.2	0.0	0.1	0.6	2.7	6.8	12.0	16.4
Guardianship			2.3	3.4	9.2	9.2	9.2	0.4	0.8	3.6	7.7	13.3	16.7	18.5
Emancipated								0.0	0.1	0.2	0.3	0.4	0.5	0.6
Other								0.1	0.2	0.3	0.4	0.4	0.5	0.6
In Care	90.8	81.6	44.8	28.7	11.5	11.5	5.7	91.1	84.4	64.3	44.3	28.9	18.9	12.3

	3 MONTHS	6 MONTHS	12 MONTHS	18 MONTHS	24 MONTHS	30 MONTHS	36 MONTHS	3 MONTHS	6 MONTHS	12 MONTHS	18 MONTHS	24 MONTHS	30 MONTHS	36 MONTHS
	San Luis Obispo: Non	-Relative Plac	cement (N=10	9)				California: N	Non-Relative	Placement (N	=15,472)			
Reunified	7.3	10.1	31.2	41.3	44.0	44.0	44.0	17.3	23.6	38.0	49.7	55.0	56.1	56.8
Adopted			1.8	8.3	22.0	26.6	32.1	0.2	0.3	1.8	4.8	9.5	13.6	16.9
Guardianship				1.8	2.8	3.7	4.6	0.3	0.5	0.8	1.3	2.0	2.5	2.7
Emancipated			1.8	2.8	2.8	2.8	2.8	0.2	0.5	1.0	1.5	1.9	2.2	2.4
Other		0.9	0.9	0.9	0.9	0.9	0.9	0.5	0.8	1.1	1.3	1.6	1.9	2.2
In Care	92.7	89.0	64.2	45.0	27.5	22.0	15.6	81.5	74.4	57.3	41.4	30.1	23.7	19.0

Note: These data are limited to cases in which a child spent eight days or more in foster care. These data include children in foster care regardless of court status.

http://cssr.berkeley.edu/ucb\_childwelfare/P1.aspx

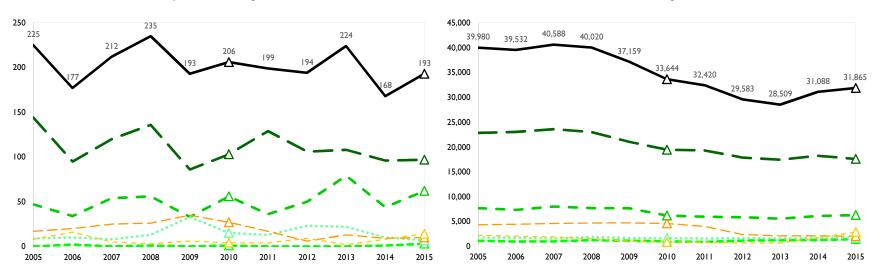
Point in Time

#### II. Exits From Child Welfare Supervised Foster Care

														1 Ollit III Tillie
Interval													Time I:	2010
Jan I-Dec 31	*	2005	2006	2007	2008	2009	2010	2011	2012	2013	2014	2015	Time 2:	2015
														% Change
	San Luis Obispo												_	
	Reunified	144	95	120	136	86	103	129	106	108	96	97		-5.8%
	Adopted	47	34	54	56	33	56	36	50	79	44	62		10.7%
	Kin-GAP	0	2	0	1	0	1	0	0	0	I	3		200.0%
	Other Guardianship	9	10	8	13	33	15	13	23	22	10	7		-53.3%
	Emancipated	17	20	25	26	35	27	17	6	13	9	10		-63.0%
	Other	8	16	5	3	6	4	4	9	2	8	14		250.0%
	Total	225	177	212	235	193	206	199	194	224	168	193		-6.3%
	California												_	
	Reunified	22,853	23,036	23,583	22,992	21,047	19,440	19,284	17,867	17,427	18,238	17,598		-9.5%
	Adopted	7,704	7,344	8,004	7,703	7,647	6,173	5,956	5,844	5,546	6,099	6,282		1.8%
	Kin-GAP	1,103	938	972	1,238	1,100	975	862	1,155	1,199	1,244	1,444		48.1%
	Other Guardianship	1,767	1,735	1,556	1,871	1,644	1,623	1,556	1,660	1,581	1,707	1,671		3.0%
	Emancipated	4,331	4,427	4,582	4,696	4,711	4,611	3,982	2,380	2,088	2,120	2,015		-56.3%
	Other	2,222	2,052	1,891	1,520	1,010	822	780	677	668	1,680	2,855		247.3%
	Total	39,980	39,532	40,588	40,020	37,159	33,644	32,420	29,583	28,509	31,088	31,865		-5.3%

### San Luis Obispo: Children Exiting From Foster Care

### California: Children Exiting From Foster Care



Notes: These data include child-welfare-supervised foster children (and exclude those supervised by probation and other agencies). These data include children regardless of length of stay in foster care and regardless of court status.

\*Listed years represent end year of interval. For example, interval Jul 1-Jun 30 and year 2006 represents data from Jul 1, 2005-Jun 30, 2006.

http://cssr.berkeley.edu/ucb\_childwelfare/Exits.aspx



I. Court: Children in Court Ordered Family Maintenance (FM) and Court Dependent, Child Welfare Supervised Foster Care (FC), and Total							
Data: FM: <a href="http://cssr.berkeley.edu/ucb_childwelfare/CaseServiceComponents.aspx">http://cssr.berkeley.edu/ucb_childwelfare/CaseServiceComponents.aspx</a>							
	FC:	http://cssr.berkeley.edu/ucb_childwelfare/PIT.aspx					
Methodology:	FM:	http://cssr.berkeley.edu/cwscmsreports/methodologies/default.aspx?report=CaseServiceComponents					
	FC:	http://cssr.berkeley.edu/cwscmsreports/methodologies/default.aspx?report=PIT					

2.Voluntary: Childr	en in Voluntary	Family Maintenance (FM) and Non Court Dependent, Child Welfare Supervised Foster Care (FC), and Total
Notes:	must be re	placement in foster care is both a federal IV-E and a state-funded option to court-ordered foster care. It is, however, time limited, no more than 180 days. At day 180, either the child sturned to the custodial parent or a petition must be filed. California statute defines voluntary placement in WIC 16507.4,16507.6, and 11401.1. Federal authority to pay IV-E for blacements is in 42 USC 672 (a)(2)(A) and in (f) and (g). In California, a voluntary placement is considered voluntary Family Reunification (FR). A case plan is required and the parent is R services in order to resolve the issue requiring placement in the 180-day period.
Data:	FM:	http://cssr.berkeley.edu/ucb_childwelfare/CaseServiceComponents.aspx
	FC:	http://cssr.berkeley.edu/ucb_childwelfare/PIT.aspx
Methodology:	FM:	http://cssr.berkeley.edu/cwscmsreports/methodologies/default.aspx?report=CaseServiceComponents
	FC:	http://cssr.berkeley.edu/cwscmsreports/methodologies/default.aspx?report=PIT

	3. Juvenile Dependency Filings									
Original, Subsequent, an	Original, Subsequent, and Total									
Data:	Source: Judicial Branch Statistical Information System (JBSIS) data warehouse, data submitted and amended by the courts and loaded into the JBSIS database as of August 2014.									
Methodology:										

4. Children in Court-Ordered Family Maintenance (FM)	
Pre-Placement, Post-Placement, and Total	
Data:	http://cssr.berkeley.edu/ucb_childwelfare/CaseServiceComponents.aspx
Methodology:	http://cssr.berkeley.edu/cwscmsreports/methodologies/default.aspx?report=CaseServiceComponents

5. Children Entering and Exiting Child Welfare Supervised Foster Care		
Notes:	Children Ente	ring and Exiting are child-level counts. Children entering care more than once during the period will be counted once in entries. Similarly, if a child exits foster care more than once
	during the per	riod he or she is counted once. These analyses can be replicated on the dynamic site using the 'Children Entering' and 'Children Exiting' options.
Data:	Entries:	http://cssr.berkeley.edu/ucb_childwelfare/Entries.aspx
	Exits:	http://cssr.berkeley.edu/ucb_childwelfare/Exits.aspx
Methodology:	Entries:	http://cssr.berkeley.edu/cwscmsreports/methodologies/default.aspx?report=Entries
	Exits:	http://cssr.berkeley.edu/cwscmsreports/methodologies/default.aspx?report=Exits

6. Children in C	ourt Dependent, Child Welfare Supervised Foster Care, by Placement Type
Notes:	Includes only those children in court-ordered foster care. Placements are grouped into three categories: placements in family settings, placements in congregate care, Supervised Independent Living Program (SILP), and other placements. Family settings include Kin, County, Foster Family Agency (FFA), Guardian Dependent (GuardDep.), and Pre-Adopt. Placements in congregate care include Group Home and Shelter. With the November 2014 version of these reports, SILP has been separated from the 'Other' category due to the increase in non-minor dependents. Other placements include Court Specified, Non-Foster-Care, Transitional Housing, Guardian - Other, Runaway, Trial Home Visit, and Other.  Foster Family Agencies (FFAs) are private, nonprofit corporations that certify and provide placements for children in foster family homes. FFAs assign their own social workers to provide services to children and foster parents. For children placed in FFAs, county social workers retain case management responsibilities, including reports and recommendations to the juvenile dependency court. Although counties are required to find placements based on the child's needs, some counties turn to facilities such as FFAs due to a lack of alternative placement resources in
Data:	other less restrictive facilities.  http://cssr.berkeley.edu/ucb_childwelfare/PIT.aspx
Methodology:	http://cssr.berkeley.edu/cwscmsreports/methodologies/default.aspx?report=PIT
	by Race and Ethnicity
Number of	Children in the Population (For Children Ages 0-17)
Number of	Children in Child Welfare Supervised Foster Care (For Children Ages 0-17)
Number of	Children in Child Welfare Supervised Foster Care per 1,000 Children in the Population (For Children Ages 0-17)
Notes:	Population Data Source:
	2004-2009 - CA Dept. of Finance: 2000-2010 - Estimates of Race/Hispanics Population with Age & Gender Detail.
	2010-2015 - CA Dept. of Finance: 2010-2060 - Pop. Projections by Race/Ethnicity, Detailed Age, & Gender.
1	

Data:	In Care Rates:	http://cssr.berkeley.edu/ucb_childwelfare/InCareRates.aspx
	Disparity Indices:	http://cssr.berkeley.edu/ucb_childwelfare/DisparityIndices.aspx
Methodology:	In Care Rates:	http://cssr.berkeley.edu/cwscmsreports/methodologies/default.aspx?report=InCareRates
	Disparity Indices:	http://cssr.berkeley.edu/cwscmsreports/methodologies/default.aspx?report=DisparityIndices

8. Percent Recurrence	ce of Maltreatment within Twelve Months
For Children wit	th a Substantiated Allegation during Twelve-month Period
Notes:	This is Federal/CWS Outcomes Measure: Of all children who were victims of a substantiated maltreatment allegation during a 12-month reporting period, what percent were victims of another substantiated maltreatment allegation within 12 months of their initial report?  Denominator: The denominator is the number of children with at least one substantiated maltreatment allegation in a 12-month period.  Numerator: The numerator is the number of children in the denominator that had another substantiated maltreatment allegation within 12 months of their initial report. If there is a subsequent report of maltreatment within 14 days of the earlier report, it is not counted as recurrent maltreatment. Youth who are age 18 or more are excluded from the calculation of the indicator.  Performance: Performance for this measure is the numerator divided by the denominator, expressed as a percentage.
Data:	http://cssr.berkeley.edu/ucb_childwelfare/S2.aspx
Methodology:	http://cssr.berkeley.edu/cwscmsreports/methodologies/default.aspx?report=S2

For Children v	vith Entries during Twelve-month Period and Subsequent Exits to Reunification or Guardianship within Twelve Months
Notes:	This is a Federal/CWS Outcomes Measure: Of all children who enter foster care in a 12-month period who discharged within 12 months to reunification, living with a relative(s), or guardianship what percent re-enter foster care within 12 months of their discharge?
	Denominator: The denominator is the number of children who entered foster care in a 12-month period who discharged within 12 months to reunification, or guardianship. Please note that this
	denominator does not include children discharged to adoption, who re-enter within 12 months. Children in foster care for less than 8 days or who enter or exit foster care at age 18 or more a excluded from the denominator.
	Numerator: The numerator is the number of children in the denominator who re-entered foster care within 12 months of their discharge from foster care. If a child re-enters foster care multip times within 12 months of when they left, only the first re-entry into foster care is selected.
	Performance: Performance for this measure is the numerator divided by the denominator, expressed as a percentage. A decrease in the percentage indicates an improvement in performance.
Data:	http://cssr.berkeley.edu/ucb_childwelfare/P4.aspx
Methodology:	http://cssr.berkeley.edu/cwscmsreports/methodologies/default.aspx?report=P4

10. Percent Exiting Placement to Permanency Over Time by Exit Type			
For Children Ente	For Children Entering Child Welfare Supervised Foster Care January I, 2012 to December 31, 2012		
a. Total			
b. Within Specifie	ed Time Frames		
c. By Relative Pla	cement and Non-Relative Placement		
Notes:	Exits are based on end dates for placement episodes. Generally, exits to adoption, guardianship and emancipation coincide with termination of jurisdiction. Exits to reunification remain as open court cases if families are receiving court ordered post-placement family maintenance services.  For part (b), note that children and youth still in care at 36 months may exit in subsequent months. Once additional data become available, an updated lookadding '36+ to 42 months', for examplewould likely show different proportions within the specified time frames for some or all exit types and the total.  The analyses in part (c) can be replicated on the dynamic site: select both the 'Relative Guardian' and 'Relative Nonguardian' Last Caregiver Relationship options to match the 'Relative Placement' values reported here. Select Last Caregiver Relationships 'Nonrelative Guardian' and 'Nonrelative Nonguardian' to reproduce the 'Non-Relative Placement' values.		
Data:	http://cssr.berkeley.edu/ucb_childwelfare/P1.aspx		
Methodology:	http://cssr.berkeley.edu/cwscmsreports/methodologies/default.aspx?report=P1		

II. Exits From Chil	I I. Exits From Child Welfare Supervised Foster Care	
Notes:	Children Exiting to Emancipation is a child-level count. Children exiting care more than once during the period will be counted once. This analysis can be replicated on the dynamic site using the	
	'Children Exiting' option.	
Data:	http://cssr.berkeley.edu/ucb_childwelfare/Exits.aspx	
Methodology:	http://cssr.berkeley.edu/cwscmsreports/methodologies/default.aspx?report=Exits	