### **Child Welfare County Data Profiles for the Courts**

Produced for
The Center For Families, Children & the Courts
Judicial Council of California
455 Golden Gate Avenue
San Francisco, CA 94102

Contact: Don Will, Manager, Operations & Programs Division <u>Don.Will@jud.ca.gov</u>

by
Bill Dawson Consulting
Technical questions: billcdawson@gmail.com

All charts and tables in this report are drawn from publically accessible child welfare data. These reports will have limited utility in counties with small caseloads (50 cases or fewer), however we will make them available for use in all 58 counties in California. Caution should be exercised in the interpretation of the contents of these reports when caseloads are small. Attempts to extrapolate, infer or generalize may lead to erroneous conclusions when cell sizes are small.

# Trinity County Dependency Dashboard


	D	ependency D	Dashboard			
Jan 1, 2016	Children with cases	68	Preceding Year <b>Entries</b>	37	Preceding Year <b>Exits</b>	25
	Court dependent/court ordered		In care 8+ days	1	In care 8+ days	
Children with cases			Court depend	lent out-of-home	e placements (f	N=57)
Total court	68		Family setting	g - kin		14
FC court dependent	57		Family setting	g - non kin		36
FM court ordered	11		County, FFA, GuardDep.	, and Pre-Adopt		
			Congregate c	are		2
			SILP			2
			Other			3
			•	er-Care, Transitional Housing, y, Trial Home Visit, and Other		
All Preceding Year Exits						
Reunified	Adopted	Kin-GAP	Other Guardianship	Emancipated	Other	Total
19	3	0	2	0	I	25
Regardless of length of time in care						

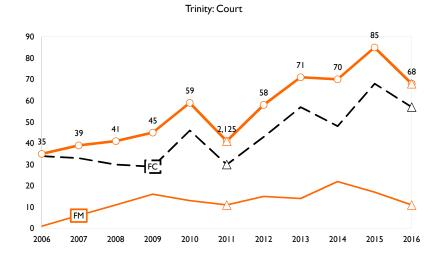
Area I	Trinity
Area 2	California

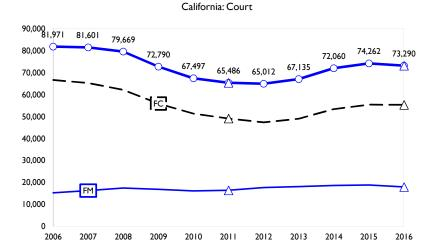
#### I. Court: Children in Court Ordered Family Maintenance (FM) and Court Dependent, Child Welfare Supervised Foster Care (FC), and Total

Interval Jan I	

	2006	2007	2008	2009	2010	2011	2012	2013	2014	2015	2016
Trinity											
FM	I	6	П	16	13	П	15	14	22	17	П
FC	34	33	30	29	46	30	43	57	48	68	57
Total	35	39	41	45	59	41	58	71	70	85	68
California											
FM	15,221	16,251	17,428	16,795	16,096	16,348	17,604	18,040	18,574	18,787	17,900
FC	66,750	65,350	62,241	55,995	51,401	49,138	47,408	49,095	53,486	55,475	55,390
Total	81,971	81,601	79,669	72,790	67,497	65,486	65,012	67,135	72,060	74,262	73,290







Note: These data do not include voluntary cases in either family maintenance or foster care. See chart 2 for voluntary cases and endnotes for definition of voluntary foster care cases.

http://cssr.berkeley.edu/ucb\_childwelfare/CaseServiceComponents.aspx for FM http://cssr.berkeley.edu/ucb\_childwelfare/PIT.aspx for FC

Area I	Trinity
Area 2	California

#### 2. Voluntary: Children in Voluntary Family Maintenance (FM) and Non Court Dependent, Child Welfare Supervised Foster Care (FC), and Total

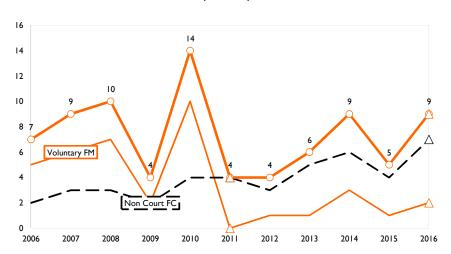
Inter	val
Jan	I



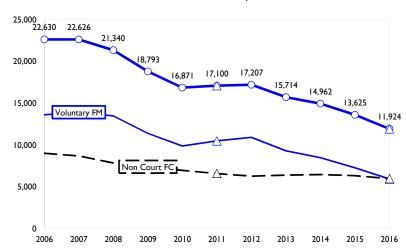
	2006	2007	2008	2009	2010	2011	2012	2013	2014	2015	2016
Trinity											
Voluntary FM	5	6	7	2	10	0	I	I	3	I	2
Non Court FC	2	3	3	2	4	4	3	5	6	4	7
Total	7	9	10	4	14	4	4	6	9	5	9
California											
Voluntary FM	13,614	13,934	13,478	11,395	9,891	10,497	10,917	9,314	8,488	7,287	5,944
Non Court FC	9,016	8,692	7,862	7,398	6,980	6,603	6,290	6,400	6,474	6,338	5,980
Total	22,630	22,626	21,340	18,793	16,871	17,100	17,207	15,714	14,962	13,625	11,924

	Point in Time
Time I:	2011
Time 2:	2016
	% Change
	N.A.
	75.0%
	125.0%
-	
	-43.4%
	-9.4%
	-30.3%

#### Trinity: Voluntary



#### California:Voluntary



http://cssr.berkeley.edu/ucb\_childwelfare/CaseServiceComponents.aspx for FM http://cssr.berkeley.edu/ucb\_childwelfare/PIT.aspx for FC

Area I	Trinity
Area 2	California

### 3. Juvenile Dependency Filings Original, Subsequent, and Total

Interval Jul 1-Jun 30

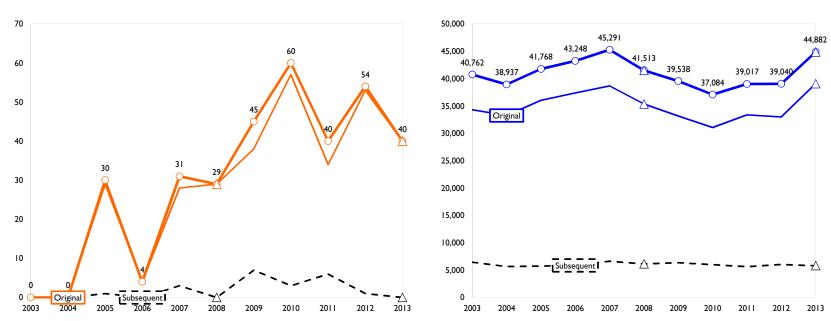


*	2003	2004	2005	2006	2007	2008	2009	2010	2011	2012	2013
Trinity											
Original	0	0	29	4	28	29	38	57	34	53	40
Subsequent	0	0	- 1	0	3	0	7	3	6	I	0
Total	0	0	30	4	31	29	45	60	40	54	40
California											_
Original	34,326	33,264	36,024	37,384	38,658	35,372	33,170	31,063	33,386	32,990	39,069
Subsequent	6,436	5,673	5,744	5,864	6,633	6,141	6,368	6,021	5,631	6,050	5,813
Total	40,762	38,937	41,768	43,248	45,291	41,513	39,538	37,084	39,017	39,040	44,882

Yr. Ending\*
Time 1: 2008
Time 2: 2013
% Change
37.9%
N.A.
37.9%
10.5%
-5.3%
8.1%

Trinity: Juvenile Dependency Filings

California: Juvenile Dependency Filings



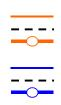
Source: Judicial Branch Statistical Information System (JBSIS) data warehouse, data submitted and amended by the courts and loaded into the JBSIS database as of June 28, 2013.

Note: Data include filings of original and subsequent petitions. Discrepancies between these data and data in the Court Statistics Report are a result of the fact that JBSIS data are continually updated as data become available. \*Listed years represent end year of interval. For example, interval |ul | I-|un 30 and year 2006 represents data from |ul | 1, 2005-|un 30, 2006.

Area I	Trinity
Area 2	California

### 4. Children in Court-Ordered Family Maintenance (FM) Pre-Placement, Post-Placement, and Total

Interval	
Jan I	

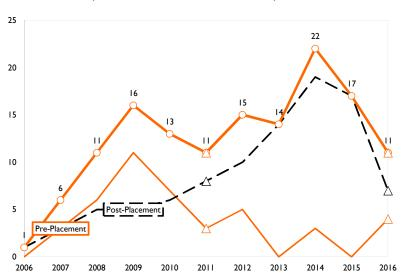


	2006	2007	2008	2009	2010	2011	2012	2013	2014	2015	2016
Trinity											
Pre-Placement	0	3	6	П	7	3	5	0	3	0	4
Post-Placement	I	3	5	5	6	8	10	14	19	17	7
FM Total	I	6	11	16	13	11	15	14	22	17	11
California											
Pre-Placement	4,977	5,373	5,725	5,493	5,784	7,039	7,919	9,112	9,492	9,699	9,602
Post-Placement	10,244	10,878	11,703	11,302	10,312	9,309	9,685	8,928	9,082	9,088	8,298
FM Total	15,221	16,251	17,428	16,795	16,096	16,348	17,604	18,040	18,574	18,787	17,900

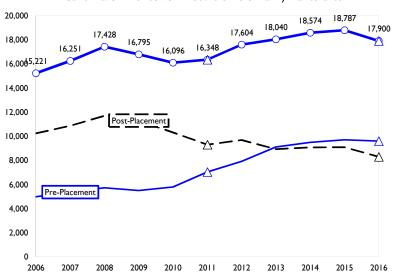
Point in Time
Time 1: 2011
Time 2: 2016
% Change
33.3%
-12.5%
0.0%

36.4%
-10.9%
9.5%

#### Trinity: Children Served in Court-Ordered Family Maintenance



#### California: Children Served in Court-Ordered Family Maintenance



Note: Family Maintenance case services provided after Family Reunification and/or Permanent Placement case services that were provided during the same case opening are classed as Post-Placement Family Maintenance case services. Otherwise Family Maintenance case services are classed as Pre-Placement Family Maintenance services.

 $\underline{http://cssr.berkeley.edu/ucb\_childwelfare/CaseServiceComponents.aspx}$ 

Area I	Trinity
Area 2	California

#### 5. Children Entering and Exiting Child Welfare Supervised Foster Care

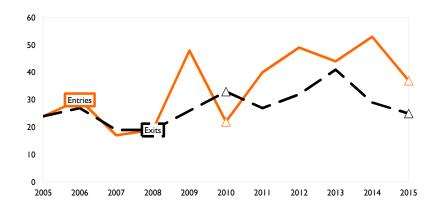
 erva I-l	l Dec	: 31	
_	_	-	

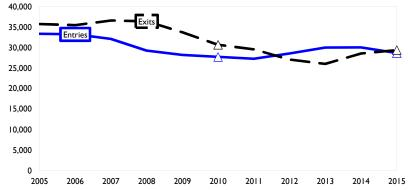
*	2005	2006	2007	2008	2009	2010	2011	2012	2013	2014	2015
Trinity											
Entries	24	30	17	19	48	22	40	49	44	53	37
Exits	24	27	19	19	26	33	27	32	41	29	25
California											
Entries	33,354	33,204	32,096	29,245	28,186	27,715	27,253	28,528	29,978	30,016	28,636
Exits	35,737	35,458	36,600	36,395	33,723	30,671	29,583	27,078	26,009	28,549	29,378

	Yr. Ending*
Time I:	2010
Time 2:	2015
	% Change
	68.2%
	-24.2%
•	
	3.3%
	-4.2%

Trinity: Children Entering and Exiting Foster Care

California: Children Entering and Exiting Foster Care





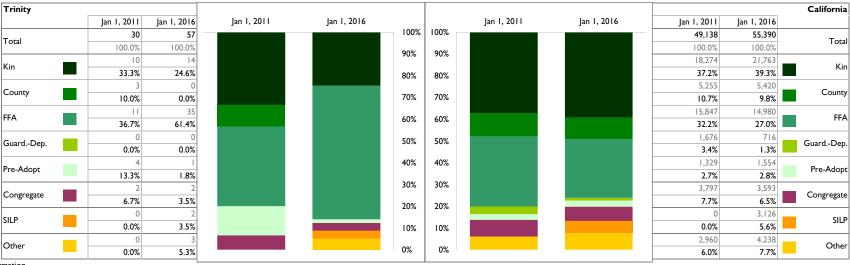
Notes: Data are limited to children in foster care for eight days or more. Children entering or exiting care more than once during the period are counted once. These data include child-welfare-supervised foster children (and exclude those supervised by probation and other agencies). An exit is defined as the end of a foster care placement episode, not necessarily termination of jurisdiction. See endnotes for more information.

\*Listed years represent end year of interval. For example, interval Jul 1-Jun 30 and year 2006 represents data from Jul 1, 2005-Jun 30, 2006.

http://cssr.berkeley.edu/ucb\_childwelfare/Entries.aspx for Entries
http://cssr.berkeley.edu/ucb\_childwelfare/Exits.aspx for Exits

Area I Trinity
Area 2 California

#### 6. Children in Court Dependent, Child Welfare Supervised Foster Care, by Placement Type http://cssr.berkeley.edu/ucb\_childwelfare/PIT.aspx Interval Time I: 2011 2011 2016 2016 Jan I 2006 2007 2008 2009 2010 2012 2013 2014 2015 Time 2: Trinity % Change 14 9 8 12 10 19 40.0% Kin 7 11 14 13 14 3 County 12 3 2 3 2 0 0 0 -100.0% Family П FFA 0 Ш 12 22 26 26 41 35 218.2% 6 25 Setting Guardian-Dep. 0 -1 1 2 0 0 0 N.A. 0 -75.0% Pre-Adopt 2 2 0 1 0 5 3 Congregate Care 3 2 3 5 2 3 0.0% 0 0 0 N.A. SILP 0 0 0 0 0 Other 9 5 3 0 0 0 5 2 2 N.A. 30 Total 34 33 30 29 46 43 57 48 68 57 90.0% California Kin 25,497 25,359 24,353 20,762 18,462 18,274 18,525 19,688 21,206 21,521 21,763 19.1% 5,255 County 7,980 7,310 6,565 5,904 5,218 5,022 4,961 5,206 5,396 5,420 3.1% Family FFA 15,847 14,375 15,279 14,980 -5.5% 17,724 18,116 17,705 16,914 16,749 14,075 14,903 Setting Guardian-Dep. 3,028 2,841 2,760 2,420 2,066 1,676 1,406 1,233 1,022 841 716 -57.3% Pre-Adopt 1,852 1,950 1,959 2,065 1,855 1,329 1,348 1,174 1,276 1,427 1,554 16.9% Congregate Care 6,239 5,683 5,164 4,427 3,816 3,797 3,645 3,678 3,732 3,743 3,593 -5.4% SILP 0 0 0 0 22 1,017 2,616 3,219 3,126 N.A. Other 4,430 4,091 3,735 3,503 3,235 2,960 3,065 3,269 3,525 4,049 4,238 43.2% 62,241 51,401 49,138 47,408 49,095 53,486 55,475 55,390 12.7% Total 66,750 65,350 55,995



See endnotes for additional information.

Data Source: California Child Welfare Indicators Project (CCWIP). University of California at Berkeley. CWS/CMS 2016 Quarter | Extract. http://cssr.berkeley.edu/ucb\_childwelfare/

Time I:

Time 2:

Time I:

Time 2:

2010

2015
% Change
-42.9%
-8.3%
-19.5%
-28.1%
-10.4%
-10.5%

-8.4%
-4.0%
-1.5%
2.1%
-8.8%
-2.3%

2010

2015
% Change
N.A.
27.8%
400.0%
N.A.
20.0%
54.5%
-15.0%
-3.6%
9.4%
-19.5%
-0.6%

Area I	Trinity
Area 2	California

#### 7. In Care Rates, by Race and Ethnicity

#### Number of Children in the Population (For Children Ages 0-17)

Interval

Jul I

2005	2006	2007	2008	2009	2010	2011	2012	2013	2014	2015
6	6	6	6	6	7	7	7	6	4	4
1,988	1,971	1,950	1,938	1,932	1,836	1,762	1,734	1,713	1,693	1,683
278	279	295	303	319	343	332	315	296	290	276
23	24	26	27	29	32	32	32	29	25	23
149	145	145	140	141	135	127	125	129	119	121
2,444	2,425	2,422	2,414	2,427	2,353	2,260	2,213	2,173	2,131	2,107
607,462	595,062	583,892	573,526	545,047	527,695	516,416	503,885	493,035	487,981	483,405
2,974,859	2,911,834	2,855,496	2,796,296	2,654,374	2,560,676	2,526,028	2,505,391	2,486,123	2,465,851	2,459,294
4,598,698	4,658,641	4,711,232	4,748,172	4,718,325	4,747,973	4,722,627	4,697,887	4,669,624	4,675,027	4,675,761
980,526	983,849	987,544	989,273	965,249	1,006,311	1,001,196	999,957	1,008,249	1,017,657	1,026,960
41,780	40,917	40,437	40,154	39,093	37,975	37,148	36,289	35,620	35,119	34,626
9,203,325	9,190,303	9,178,601	9,147,421	8,922,088	8,880,630	8,803,415	8,743,409	8,692,651	8,681,635	8,680,046
	6 1,988 278 23 149 2,444 607,462 2,974,859 4,598,698 980,526 41,780	6 6 6 1,988 1,971 278 279 23 24 149 145 2,444 2,425 607,462 595,062 2,974,859 2,911,834 4,598,698 4,658,641 980,526 983,849 41,780 40,917	6 6 6 6 1,988 1,971 1,950 278 279 295 23 24 26 149 145 145 2,444 2,425 2,422  607,462 595,062 583,892 2,974,859 2,911,834 2,855,496 4,598,698 4,658,641 4,711,232 980,526 983,849 987,544 41,780 40,917 40,437	6 6 6 6 6 6 6 6 1,988 1,971 1,950 1,938 278 279 295 303 23 24 26 27 149 145 145 145 140 2,444 2,425 2,422 2,414 607,462 595,062 583,892 573,526 2,974,859 2,911,834 2,855,496 2,796,296 4,598,698 4,658,641 4,711,232 4,748,172 980,526 983,849 987,544 989,273 41,780 40,917 40,437 40,154	6         6         6         6         6         6           1,988         1,971         1,950         1,938         1,932           278         279         295         303         319           23         24         26         27         29           149         145         145         140         141           2,444         2,425         2,422         2,414         2,427           607,462         595,062         583,892         573,526         545,047           2,974,859         2,911,834         2,855,496         2,796,296         2,654,374           4,598,698         4,658,641         4,711,232         4,748,172         4,718,325           980,526         983,849         987,544         989,273         965,249           41,780         40,917         40,437         40,154         39,093	6         6         6         6         6         7           1,988         1,971         1,950         1,938         1,932         1,836           278         279         295         303         319         343           23         24         26         27         29         32           149         145         145         140         141         135           2,444         2,425         2,422         2,414         2,427         2,353           607,462         595,062         583,892         573,526         545,047         527,695           2,974,859         2,911,834         2,855,496         2,796,296         2,654,374         2,560,676           4,598,698         4,658,641         4,711,232         4,748,172         4,718,325         4,747,973           980,526         983,849         987,544         989,273         965,249         1,006,311           41,780         40,917         40,437         40,154         39,093         37,975	6         6         6         6         6         7         7           1,988         1,971         1,950         1,938         1,932         1,836         1,762           278         279         295         303         319         343         332           23         24         26         27         29         32         32           149         145         145         140         141         135         127           2,444         2,425         2,422         2,414         2,427         2,353         2,260           607,462         595,062         583,892         573,526         545,047         527,695         516,416           2,974,859         2,911,834         2,855,496         2,796,296         2,654,374         2,560,676         2,526,028           4,598,698         4,658,641         4,711,232         4,748,172         4,718,325         4,747,973         4,722,627           980,526         983,849         987,544         989,273         965,249         1,006,311         1,001,196           41,780         40,917         40,437         40,154         39,093         37,975         37,148	6         6         6         6         6         6         7         7         7           1,988         1,971         1,950         1,938         1,932         1,836         1,762         1,734           278         279         295         303         319         343         332         315           23         24         26         27         29         32         32         32           149         145         145         140         141         135         127         125           2,444         2,425         2,422         2,414         2,427         2,353         2,260         2,213           607,462         595,062         583,892         573,526         545,047         527,695         516,416         503,885           2,974,859         2,911,834         2,855,496         2,796,296         2,654,374         2,560,676         2,526,028         2,505,391           4,598,698         4,658,641         4,711,232         4,748,172         4,718,325         4,747,973         4,722,627         4,697,887           980,526         983,849         987,544         989,273         965,249         1,006,311         1,001,196         999,95	6         6         6         6         6         7         7         7         7         6           1,988         1,971         1,950         1,938         1,932         1,836         1,762         1,734         1,713           278         279         295         303         319         343         332         315         296           23         24         26         27         29         32         32         32         32         29           149         145         145         140         141         135         127         125         129           2,444         2,425         2,422         2,414         2,427         2,353         2,260         2,213         2,173           607,462         595,062         583,892         573,526         545,047         527,695         516,416         503,885         493,035         2,974,859         2,911,834         2,855,496         2,796,296         2,654,374         2,560,676         2,526,028         2,505,391         2,486,123         4,598,698         4,658,641         4,711,232         4,748,172         4,718,325         4,747,973         4,722,627         4,697,887         4,669,624         980,526	6

Number of Children in Child Welfare Supervised Foster Care (For Children Ages 0-17)

Interval

Jul I

	2005	2006	2007	2008	2009	2010	2011	2012	2013	2014	2015
Trinity											
Black	0	0	0	0	0	0	0	0	1	0	0
White	21	35	33	30	21	36	33	54	56	42	46
Latino	5	3	7	7	2	3	2	4	- 1	22	15
Asian / P.I.	0	0	0	0	0	0	0	0	2	I	I
Native American	3	2	1	0	8	5	4	5	0	I	6
Total	29	40	41	37	31	44	39	63	60	66	68
California											-
Black	22,170	20,495	18,880	16,999	15,214	13,683	12,792	11,788	11,644	11,697	11,637
White	19,949	18,829	17,776	15,508	13,994	13,148	13,020	12,576	12,553	12,731	12,681
Latino	31,771	32,071	32,642	29,960	27,527	25,651	25,500	25,296	26,739	28,170	28,058
Asian / P.I.	1,671	1,675	1,702	1,643	1,510	1,366	1,267	1,240	1,218	1,178	1,100
Native American	936	991	966	883	775	778	802	789	806	772	800
Total	76,497	74,061	71,966	64,993	59,020	54,626	53,381	51,689	52,960	54,548	54,276

Note: These data include children in foster care regardless of court status.

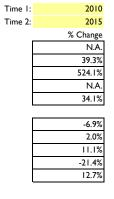
http://cssr.berkeley.edu/ucb\_childwelfare/lnCareRates.aspx for In Care Rates http://cssr.berkeley.edu/ucb\_childwelfare/DisparityIndices.aspx for Disparity Indices Area 2 California

#### 7. (cont'd) In Care Rates, by Race and Ethnicity

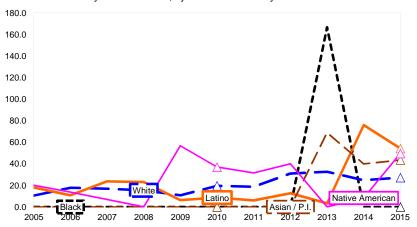
Number of Children in Child Welfare Supervised Foster Care per 1,000 Children in the Population (For Children Ages 0-17)

Interval <b>Jul I</b>

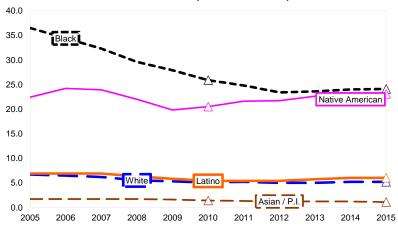
	2005	2006	2007	2008	2009	2010	2011	2012	2013	2014	2015
Trinity											
Black	0.0	0.0	0.0	0.0	0.0	0.0	0.0	0.0	166.7	0.0	0.0
White	10.6	17.8	16.9	15.5	10.9	19.6	18.7	31.1	32.7	24.8	27.3
Latino	18.0	10.7	23.7	23.1	6.3	8.7	6.0	12.7	3.4	75.9	54.3
Asian / P.I.	0.0	0.0	0.0	0.0	0.0	0.0	0.0	0.0	69.0	40.0	43.5
Native American	20.1	13.8	6.9	0.0	56.8	37.0	31.5	40.0	0.0	8.4	49.6
California											
Black	36.5	34.4	32.3	29.6	27.9	25.9	24.8	23.4	23.6	24.0	24.1
White	6.7	6.5	6.2	5.5	5.3	5.1	5.2	5.0	5.0	5.2	5.2
Latino	6.9	6.9	6.9	6.3	5.8	5.4	5.4	5.4	5.7	6.0	6.0
Asian / P.I.	1.7	1.7	1.7	1.7	1.6	1.4	1.3	1.2	1.2	1.2	1.1
Native American	22.4	24.2	23.9	22.0	19.8	20.5	21.6	21.7	22.6	22.0	23.1



#### Trinity: In Care Rates, by Race and Ethnicity



California: In Care Rates, by Race and Ethnicity



Note: These data include children in foster care regardless of court status.

http://cssr.berkeley.edu/ucb\_childwelfare/InCareRates.aspx for In Care Rates http://cssr.berkeley.edu/ucb\_childwelfare/DisparityIndices.aspx for Disparity Indices

Area I	Trinity
Area 2	California

#### 8. Percent Recurrence of Maltreatment within Twelve Months

For Children with a Substantiated Allegation during Twelve-month Period

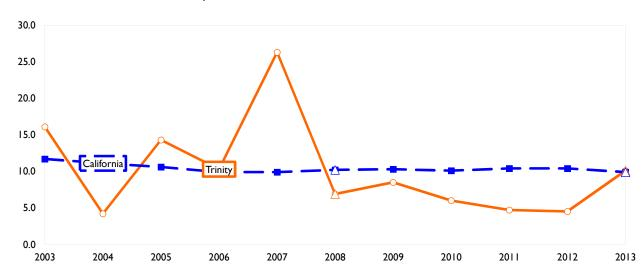
Jan I-Dec 31

*	2004	2005	2006	2007	2008	2009	2010	2011	2012	2013	2014
Trinity	16.1	4.2	14.3	10.3	26.3	6.9	8.5	6.0	4.7	4.5	10.1
California	11.7	11.1	10.6	9.9	9.9	10.2	10.3	10.1	10.4	10.4	9.9

Yr. Ending\*
Time 1: 2009
Time 2: 2014
% Change

% Change 46.4% -2.9%

### Trinity and California: Percent Recurrence of Maltreatment within Twelve Months



If there is a subsequent report of maltreatment within 14 days of the earlier report, it is not counted as recurrent maltreatment. Youth who are age 18 or more are excluded from the calculation of the indicator. See endnotes for additional information.

\*Listed years represent end year of interval. For example, interval Jul 1-Jun 30 and year 2006 represents an initial 12-month period of Jul 1, 2005-Jun 30, 2006.

http://cssr.berkeley.edu/ucb\_childwelfare/S2.aspx

Area I	Trinity
Area 2	California

#### 9. Percent of Children with Re-entries within Twelve Months

For Children with Entries during Twelve-month Period and Subsequent Exits to Reunification or Guardianship within Twelve Months

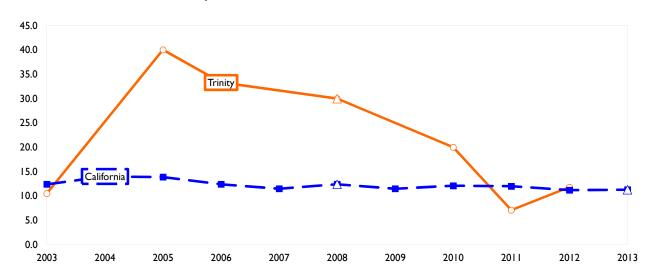
Interval
Jan I-Dec 31



*	2003	2004	2005	2006	2007	2008	2009	2010	2011	2012	2013
Trinity	10.5		40.0	33.3		30.0		20.0	7.1	11.8	
California	12.4	14.0	13.9	12.4	11.5	12.4	11.5	12.1	12.0	11.2	11.3

Yr. Ending\*
Time 1: 2008
Time 2: 2013
% Change
N.A.
-8.9%

#### Trinity and California: Percent with Re-entries within Twelve Months



Note: These data include children in foster care regardless of court status. An exit to reunification may or may not correspond with termination of jurisdiction. Exits to reunification remain as open court cases if families are receiving court ordered post-placement family maintenance services. See endnotes for additional information. \*Listed years represent end year of interval. For example, interval Jul 1-Jun 30 and year 2006 represents data from Jul 1, 2005-Jun 30, 2006.

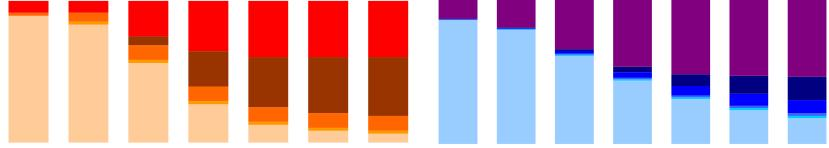
http://cssr.berkeley.edu/ucb\_childwelfare/P4.aspx

Area I	Trinity
Area 2	California

Data Source: California Child Welfare Indicators Project (CCWIP). University of California at Berkeley. CWS/CMS 2016 Quarter I Extract. http://cssr.berkeley.edu/ucb\_childwelfare/

10.a. Percent Exiting Placement to Permanency Over Time by Exit Type For Children Entering Child Welfare Supervised Foster Care January 1, 2012 to December 31, 2012

	3 MON	HS 6	MONTHS	12 MONTHS	18 MONTHS	24 MONTHS	30 MONTHS	36 MONTHS	3 MONTHS	6 MONTHS	12 MONTHS	18 MONTHS	24 MONTHS	30 MONTHS	36 MONTH
	Trinity (N=48)								California (I	N=27,431)					
Reunified		8.3	8.3	25.0	35.4	39.6	39.6	39.6	13.2	19.2	34.2	46.4	51.6	52.7	53.3
Adopted				6.3	25.0	35.4	39.6	41.7	0.1	0.2	1.3	3.8	8.1	12.6	16.3
Guardianship		2.1	6.3	10.4	10.4	10.4	10.4	10.4	0.3	0.6	1.9	3.9	6.6	8.3	9.
Emancipated			2.1	2.1	2.1	2.1	2.1	2.1	0.1	0.3	0.7	1.0	1.3	1.6	1.1
Other									0.3	0.6	0.8	0.9	1.1	1.4	1.0
In Care		9.6	83.3	56.3	27.1	12.5	8.3	6.3	85.9	79.1	61.2	44.0	31.3	23.5	17.9



3 MONTHS 6 MONTHS 12 MONTHS 18 MONTHS 24 MONTHS 30 MONTHS 36 MONTHS 37 MONTHS 6 MONTHS 12 MONTHS 18 MONTHS 24 MONTHS 30 MONTHS 36 MONTHS 37 MONTHS 6 MONTHS 12 MONTHS 18 MONTHS 18 MONTHS 30 MONTHS 36 MONTHS 36 MONTHS 6 MONTHS 12 MONTHS 18 MONTHS 18 MONTHS 30 MONTHS 36 MONTHS 36 MONTHS 6 MONTHS 12 MONTHS 18 MONTHS 18 MONTHS 30 MONTHS 36 MONTHS 36 MONTHS 6 MONTHS 12 MONTHS 18 MONTHS 18 MONTHS 30 MONTHS 36 MONTHS 36 MONTHS 6 MONTHS 12 MONTHS 18 MONTHS 18 MONTHS 30 MONTHS 36 MONTHS 36 MONTHS 6 MONTHS 12 MONTHS 18 MONTHS 18 MONTHS 30 MONTHS 36 MONTHS 36 MONTHS 6 MONTHS 12 MONTHS 18 MONTHS 18 MONTHS 30 MONTHS 36 MONTHS 36 MONTHS 6 MONTHS 12 MONTHS 18 MONTHS 18 MONTHS 30 MONTHS 36 MONTHS 36 MONTHS 6 MONTHS 18 MONTHS 18 MONTHS 30 MONTHS 36 MONTHS 36 MONTHS 6 MONTHS 18 MONTHS 18 MONTHS 30 MONTHS

Note: These data are limited to cases in which a child spent eight days or more in foster care. These data include children in foster care regardless of court status.

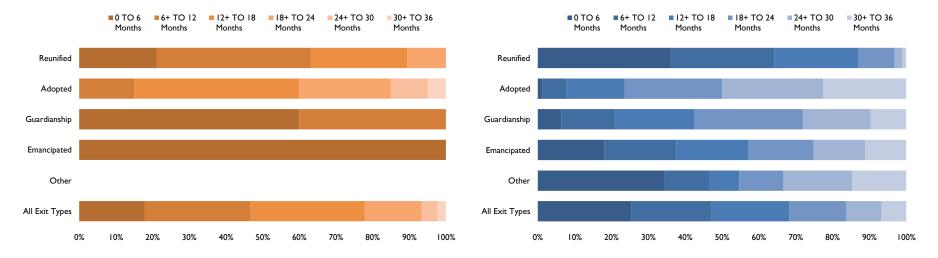
http://cssr.berkeley.edu/ucb\_childwelfare/P1.aspx

Area 2 Trinity
Area 2 California

10.b. Percent Exiting Placement Within Specified Time Frames by Exit Type

For Children Entering Child Welfare Supervised Foster Care January 1, 2012 to December 31, 2012 and Exiting Within 36 Months

	0 TO 6	6+ TO 12	12+ TO 18	18+ TO 24	24+ TO 30	30+ TO 36		0 TO 6		12+ TO 18			30+ TO 36	
	Months	Months	Months	Months	Months	Months	Total (n)	Months	Months	Months	Months	Months	Months	Total (n)
		Trinity: 48 e	entries: 45 (94%	6) exited + 3 (	6%) in care at	36 mos.			California: 27	,431 entries: 2	.2,510 (82%) e	exited + 4,921 (189	6) in care at 36	mos.
Reunified (%)	21.1	42.1	26.3	10.5	0.0	0.0	19	36.0	28.1	22.8	9.9	2.1	1.0	14,616
Adopted (%)	0.0	15.0	45.0	25.0	10.0	5.0	20	1.2	6.5	15.9	26.4	27.4	22.6	4,454
Guardianship (%)	60.0	40.0	0.0	0.0	0.0	0.0	5	6.4	14.5	21.7	29.5	18.3	9.7	2,508
Emancipated (%)	100.0	0.0	0.0	0.0	0.0	0.0	I	18.0	19.5	19.5	17.8	13.9	11.2	482
Other (%)							0	34.4	12.0	8.2	12.0	18.7	14.7	450
All Exit Types (%)	17.8	28.9	31.1	15.6	4.4	2.2	45	25.4	21.8	21.0	15.5	9.5	6.7	22,510
Still in Care							3							4,921



Note: These data are limited to cases in which a child spent eight days or more in foster care. These data include children in foster care regardless of court status.

http://cssr.berkeley.edu/ucb\_childwelfare/P1.aspx

Data Source: California Child Welfare Indicators Project (CCWIP). University of California at Berkeley. CWS/CMS 2016 Quarter 1 Extract.

http://cssr.berkeley.edu/ucb\_childwelfare/

Area 2 California

## 10.c. Percent Exiting Placement to Permanency Over Time by Exit Type For Children Entering Child Welfare Supervised Foster Care January 1, 2012 to December 31, 2012

	3 MONTHS	6 MONTHS	12 MONTHS	18 MONTHS	24 MONTHS	30 MONTHS	36 MONTHS	3 MONTHS	6 MONTHS	12 MONTHS	18 MONTHS	24 MONTHS	30 MONTHS	36 MONTHS
	Trinity: Relative Place	ement (N=I4)	)					California: R	elative Place	ement (N=II,2	68)			
Reunified	7.1	7.1	28.6	28.6	28.6	28.6	28.6	8.3	14.3	31.0	44.6	50.2	51.3	51.7
Adopted				7.1	28.6	42.9	50.0	0.0	0.1	0.6	2.7	6.8	12.0	16.4
Guardianship		7.1	21.4	21.4	21.4	21.4	21.4	0.4	0.8	3.6	7.7	13.3	16.7	18.5
Emancipated								0.0	0.1	0.2	0.3	0.4	0.5	0.6
Other								0.1	0.2	0.3	0.4	0.4	0.5	0.6
In Care	92.9	85.7	50.0	42.9	21.4	7.1		91.1	84.4	64.3	44.3	28.9	18.9	12.3

	3 MONTHS	6 MONTHS	12 MONTHS	18 MONTHS	24 MONTHS	30 MONTHS	36 MONTHS	3 MONTHS	6 MONTHS	12 MONTHS	18 MONTHS	24 MONTHS	30 MONTHS	36 MONTHS
	Trinity: Non-Relative	Placement (I	N=34)					California: N	Ion-Relative	Placement (N	=15,472)			
Reunified	8.8	8.8	23.5	38.2	44.1	44.1	44.1	17.3	23.6	38.0	49.7	55.0	56.1	56.8
Adopted			8.8	32.4	38.2	38.2	38.2	0.2	0.3	1.8	4.8	9.5	13.6	16.9
Guardianship	2.9	5.9	5.9	5.9	5.9	5.9	5.9	0.3	0.5	0.8	1.3	2.0	2.5	2.7
Emancipated		2.9	2.9	2.9	2.9	2.9	2.9	0.2	0.5	1.0	1.5	1.9	2.2	2.4
Other								0.5	0.8	1.1	1.3	1.6	1.9	2.2
In Care	88.2	82.4	58.8	20.6	8.8	8.8	8.8	81.5	74.4	57.3	41.4	30.1	23.7	19.0

Note: These data are limited to cases in which a child spent eight days or more in foster care. These data include children in foster care regardless of court status.

http://cssr.berkeley.edu/ucb\_childwelfare/P1.aspx

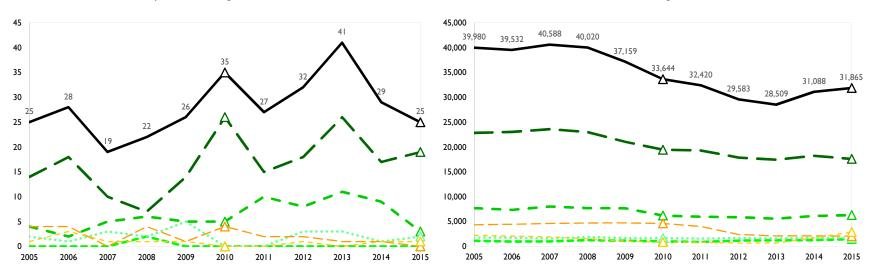
Point in Time

#### II. Exits From Child Welfare Supervised Foster Care

													1 Onit in Time
					_							Time I:	2010
	* 2005	2006	2007	2008	2009	2010	2011	2012	2013	2014	2015	Time 2:	2015
													% Change
Trinity													
Reunified	14	18	10	7	14	26	15	18	26	17	19		-26.9%
Adopted	4	2	5	6	5	5	10	8	11	9	3		-40.0%
Kin-GAP	0	0	0	2	0	0	0	0	0	0	0		N.A.
Other Guardianship	2	I	3	2	5	0	0	3	3	I	2		N.A.
Emancipated	4	4	0	4	1	4	2	2	1	ı	0		-100.0%
Other	1	3	- 1	1	I	0	0	I	0	I	I		N.A.
Total	25	28	19	22	26	35	27	32	41	29	25		-28.6%
			·										<u> </u>
California													
Reunified	22,853	23,036	23,583	22,992	21,047	19,440	19,284	17,867	17,427	18,238	17,598		-9.5%
Adopted	7,704	7,344	8,004	7,703	7,647	6,173	5,956	5,844	5,546	6,099	6,282		1.8%
Kin-GAP	1,103	938	972	1,238	1,100	975	862	1,155	1,199	1,244	1,444		48.1%
Other Guardianship	1,767	1,735	1,556	1,871	1,644	1,623	1,556	1,660	1,581	1,707	1,671		3.0%
Emancipated	4,331	4,427	4,582	4,696	4,711	4,611	3,982	2,380	2,088	2,120	2,015		-56.3%
Other	2,222	2,052	1,891	1,520	1,010	822	780	677	668	1,680	2,855		247.3%
Total	39,980	39,532	40,588	40,020	37,159	33,644	32,420	29.583	28.509	31.088	31,865		-5.3%
	Reunified Adopted Kin-GAP Other Guardianship Emancipated Other Total  California Reunified Adopted Kin-GAP Other Guardianship Emancipated Other	Trinity           Reunified         14           Adopted         4           Kin-GAP         0           Other Guardianship         2           Emancipated         4           Other         1           Total         25           California           Reunified         22,853           Adopted         7,704           Kin-GAP         1,103           Other Guardianship         1,767           Emancipated         4,331           Other         2,222	Trinity           Reunified         14         18           Adopted         4         2           Kin-GAP         0         0           Other Guardianship         2         1           Emancipated         4         4           Other         1         3           Total         25         28    California  Reunified  22,853  23,036  Adopted  7,704  7,344  Kin-GAP  1,103  938  Other Guardianship  1,767  1,735  Emancipated  4,331  4,427  Other  2,222  2,052	Trinity           Reunified         14         18         10           Adopted         4         2         5           Kin-GAP         0         0         0           Other Guardianship         2         1         3           Emancipated         4         4         0           Other         1         3         1           Total         25         28         19           California           Reunified         22,853         23,036         23,583           Adopted         7,704         7,344         8,004           Kin-GAP         1,103         938         972           Other Guardianship         1,767         1,735         1,556           Emancipated         4,331         4,427         4,582           Other         2,222         2,052         1,891	Trinity           Reunified         14         18         10         7           Adopted         4         2         5         6           Kin-GAP         0         0         0         2           Other Guardianship         2         1         3         2           Emancipated         4         4         0         4           Other         1         3         1         1           Total         25         28         19         22           California           Reunified         22,853         23,036         23,583         22,992           Adopted         7,704         7,344         8,004         7,703           Kin-GAP         1,103         938         972         1,238           Other Guardianship         1,767         1,735         1,556         1,871           Emancipated         4,331         4,427         4,582         4,696           Other         2,222         2,052         1,891         1,520	Trinity           Reunified         14         18         10         7         14           Adopted         4         2         5         6         5           Kin-GAP         0         0         0         2         0           Other Guardianship         2         1         3         2         5           Emancipated         4         4         0         4         1           Other         1         3         1         1         1         1           Total         25         28         19         22         26           California           Reunified         22,853         23,036         23,583         22,992         21,047           Adopted         7,704         7,344         8,004         7,703         7,647           Kin-GAP         1,103         938         972         1,238         1,100           Other Guardianship         1,767         1,735         1,556         1,871         1,644           Emancipated         4,331         4,427         4,582         4,696         4,711           Other         2,222         2,052         1,891	Trinity           Reunified         14         18         10         7         14         26           Adopted         4         2         5         6         5         5           Kin-GAP         0         0         0         2         0         0           Other Guardianship         2         1         3         2         5         0           Emancipated         4         4         0         4         1         4           Other         1         3         1         1         1         0           Total         25         28         19         22         26         35           California           Reunified         22,853         23,036         23,583         22,992         21,047         19,440           Adopted         7,704         7,344         8,004         7,703         7,647         6,173           Kin-GAP         1,103         938         972         1,238         1,100         975           Other Guardianship         1,767         1,735         1,556         1,871         1,644         1,623           Emancipated         4,331 <td>Trinity           Reunified         14         18         10         7         14         26         15           Adopted         4         2         5         6         5         5         10           Kin-GAP         0         0         0         2         0         0         0           Other Guardianship         2         1         3         2         5         0         0           Emancipated         4         4         4         0         4         1         4         2           Other         1         3         1         1         1         0         0         0           Total         25         28         19         22         26         35         27           California           Reunified         22,853         23,036         23,583         22,992         21,047         19,440         19,284           Adopted         7,704         7,344         8,004         7,703         7,647         6,173         5,956           Kin-GAP         1,103         938         972         1,238         1,100         975         862</td> <td>Trinity           Reunified         14         18         10         7         14         26         15         18           Adopted         4         2         5         6         5         5         10         8           Kin-GAP         0         0         0         2         0         0         0         0           Other Guardianship         2         1         3         2         5         0         0         3           Emancipated         4         4         0         4         1         4         2         2           Other         1         3         1         1         1         0         0         1           Total         25         28         19         22         26         35         27         32           California           Reunified         22,853         23,036         23,583         22,992         21,047         19,440         19,284         17,867           Adopted         7,704         7,344         8,004         7,703         7,647         6,173         5,956         5,844           Kin-GAP         1,103</td> <td>Trinity           Reunified         14         18         10         7         14         26         15         18         26           Adopted         4         2         5         6         5         5         10         8         11           Kin-GAP         0         0         0         2         0         0         0         0         0           Other Guardianship         2         1         3         2         5         0         0         3         3         3           Emancipated         4         4         0         4         1         4         2         2         1         0         0         1         0         0         1         0         0         1         0         0         1         0         0         1         0         0         1         0         0         1         0         0         1         0         0         1         0         0         1         0         0         1         0         0         1         0         0         1         0         0         1         0         0         1         0</td> <td>Trinity           Reunified         14         18         10         7         14         26         15         18         26         17           Adopted         4         2         5         6         5         5         10         8         11         9           Kin-GAP         0         0         0         2         0         1         0         0         1         0         0         1         0         0         1         0         0         1         0         0         1         0         1         0         0         1         0         0         1         0         0         1         0         0         <t< td=""><td>Trinity  Reunified   14   18   10   7   14   26   15   18   26   17   19    Adopted   4   2   5   6   5   5   10   8   11   9   3    Kin-GAP   0   0   0   0   2   0   0   0   0   0</td><td>* 2005 2006 2007 2008 2009 2010 2011 2012 2013 2014 2015 Time 2:    Trinity   Reunified</td></t<></td>	Trinity           Reunified         14         18         10         7         14         26         15           Adopted         4         2         5         6         5         5         10           Kin-GAP         0         0         0         2         0         0         0           Other Guardianship         2         1         3         2         5         0         0           Emancipated         4         4         4         0         4         1         4         2           Other         1         3         1         1         1         0         0         0           Total         25         28         19         22         26         35         27           California           Reunified         22,853         23,036         23,583         22,992         21,047         19,440         19,284           Adopted         7,704         7,344         8,004         7,703         7,647         6,173         5,956           Kin-GAP         1,103         938         972         1,238         1,100         975         862	Trinity           Reunified         14         18         10         7         14         26         15         18           Adopted         4         2         5         6         5         5         10         8           Kin-GAP         0         0         0         2         0         0         0         0           Other Guardianship         2         1         3         2         5         0         0         3           Emancipated         4         4         0         4         1         4         2         2           Other         1         3         1         1         1         0         0         1           Total         25         28         19         22         26         35         27         32           California           Reunified         22,853         23,036         23,583         22,992         21,047         19,440         19,284         17,867           Adopted         7,704         7,344         8,004         7,703         7,647         6,173         5,956         5,844           Kin-GAP         1,103	Trinity           Reunified         14         18         10         7         14         26         15         18         26           Adopted         4         2         5         6         5         5         10         8         11           Kin-GAP         0         0         0         2         0         0         0         0         0           Other Guardianship         2         1         3         2         5         0         0         3         3         3           Emancipated         4         4         0         4         1         4         2         2         1         0         0         1         0         0         1         0         0         1         0         0         1         0         0         1         0         0         1         0         0         1         0         0         1         0         0         1         0         0         1         0         0         1         0         0         1         0         0         1         0         0         1         0         0         1         0	Trinity           Reunified         14         18         10         7         14         26         15         18         26         17           Adopted         4         2         5         6         5         5         10         8         11         9           Kin-GAP         0         0         0         2         0         1         0         0         1         0         0         1         0         0         1         0         0         1         0         0         1         0         1         0         0         1         0         0         1         0         0         1         0         0 <t< td=""><td>Trinity  Reunified   14   18   10   7   14   26   15   18   26   17   19    Adopted   4   2   5   6   5   5   10   8   11   9   3    Kin-GAP   0   0   0   0   2   0   0   0   0   0</td><td>* 2005 2006 2007 2008 2009 2010 2011 2012 2013 2014 2015 Time 2:    Trinity   Reunified</td></t<>	Trinity  Reunified   14   18   10   7   14   26   15   18   26   17   19    Adopted   4   2   5   6   5   5   10   8   11   9   3    Kin-GAP   0   0   0   0   2   0   0   0   0   0	* 2005 2006 2007 2008 2009 2010 2011 2012 2013 2014 2015 Time 2:    Trinity   Reunified

### Trinity: Children Exiting From Foster Care


#### California: Children Exiting From Foster Care



Notes: These data include child-welfare-supervised foster children (and exclude those supervised by probation and other agencies). These data include children regardless of length of stay in foster care and regardless of court status.

\*Listed years represent end year of interval. For example, interval Jul I-Jun 30 and year 2006 represents data from Jul I, 2005-Jun 30, 2006.

http://cssr.berkeley.edu/ucb\_childwelfare/Exits.aspx



I. Court: Children i	in Court Order	ed Family Maintenance (FM) and Court Dependent, Child Welfare Supervised Foster Care (FC), and Total					
Data:	FM: <a href="http://cssr.berkeley.edu/ucb_childwelfare/CaseServiceComponents.aspx">http://cssr.berkeley.edu/ucb_childwelfare/CaseServiceComponents.aspx</a>						
	FC:	http://cssr.berkeley.edu/ucb_childwelfare/PIT.aspx					
Methodology:	FM:	http://cssr.berkeley.edu/cwscmsreports/methodologies/default.aspx?report=CaseServiceComponents					
	FC:	http://cssr.berkeley.edu/cwscmsreports/methodologies/default.aspx?report=PIT					

2.Voluntary: Childr	en in Voluntary F	amily Maintenance (FM) and Non Court Dependent, Child Welfare Supervised Foster Care (FC), and Total
Notes:	must be ret	blacement in foster care is both a federal IV-E and a state-funded option to court-ordered foster care. It is, however, time limited, no more than 180 days. At day 180, either the child curned to the custodial parent or a petition must be filed. California statute defines voluntary placement in WIC 16507.4,16507.6, and 11401.1. Federal authority to pay IV-E for lacements is in 42 USC 672 (a)(2)(A) and in (f) and (g). In California, a voluntary placement is considered voluntary Family Reunification (FR). A case plan is required and the parent is a services in order to resolve the issue requiring placement in the 180-day period.
Data:	FM:	http://cssr.berkeley.edu/ucb_childwelfare/CaseServiceComponents.aspx
	FC:	http://cssr.berkeley.edu/ucb_childwelfare/PIT.aspx
Methodology:	FM:	http://cssr.berkeley.edu/cwscmsreports/methodologies/default.aspx?report=CaseServiceComponents
	FC:	http://cssr.berkeley.edu/cwscmsreports/methodologies/default.aspx?report=PIT

3. Juvenile Dependency	8. Juvenile Dependency Filings								
Original, Subsequent, an	nd Total								
Data:	Source: Judicial Branch Statistical Information System (JBSIS) data warehouse, data submitted and amended by the courts and loaded into the JBSIS database as of August 2014.								
Methodology:									

4. Children in Court-Ordered Family Maintenance (FM)	
Pre-Placement, Post-Placement, and Total	
Data:	http://cssr.berkeley.edu/ucb_childwelfare/CaseServiceComponents.aspx
Methodology:	http://cssr.berkeley.edu/cwscmsreports/methodologies/default.aspx?report=CaseServiceComponents

5. Children Entering and Exiting Child Welfare Supervised Foster Care			
Notes:	Children Entering and Exiting are child-level counts. Children entering care more than once during the period will be counted once in entries. Similarly, if a child exits foster care more than once		
	during the period he or she is counted once. These analyses can be replicated on the dynamic site using the 'Children Entering' and 'Children Exiting' options.		
Data:	Entries:	http://cssr.berkeley.edu/ucb_childwelfare/Entries.aspx	
	Exits:	http://cssr.berkeley.edu/ucb_childwelfare/Exits.aspx	
Methodology:	Entries:	http://cssr.berkeley.edu/cwscmsreports/methodologies/default.aspx?report=Entries	
	Exits:	http://cssr.berkeley.edu/cwscmsreports/methodologies/default.aspx?report=Exits	

6. Children in Cou	urt Dependent, Child Welfare Supervised Foster Care, by Placement Type
Notes:	Includes only those children in court-ordered foster care. Placements are grouped into three categories: placements in family settings, placements in congregate care, Supervised Independent
	Living Program (SILP), and other placements. Family settings include Kin, County, Foster Family Agency (FFA), Guardian Dependent (GuardDep.), and Pre-Adopt. Placements in congregate car
l	include Group Home and Shelter. With the November 2014 version of these reports, SILP has been separated from the 'Other' category due to the increase in non-minor
	dependents. Other placements include Court Specified, Non-Foster-Care, Transitional Housing, Guardian - Other, Runaway, Trial Home Visit, and Other.
	Foster Family Agencies (FFAs) are private, nonprofit corporations that certify and provide placements for children in foster family homes. FFAs assign their own social workers to provide services to children and foster parents. For children placed in FFAs, county social workers retain case management responsibilities, including reports and recommendations to the juvenile dependency court. Although counties are required to find placements based on the child's needs, some counties turn to facilities such as FFAs due to a lack of alternative placement resources in other less restrictive facilities.
Data:	http://cssr.berkeley.edu/ucb_childwelfare/PIT.aspx
Methodology:	http://cssr.berkeley.edu/cwscmsreports/methodologies/default.aspx?report=PIT
7 In Care Rates 1	by Race and Ethnicity
	Children in the Population (For Children Ages 0-17)
	thildren in Child Welfare Supervised Foster Care (For Children Ages 0-17)
	Children in Child Welfare Supervised Foster Care per 1,000 Children in the Population (For Children Ages 0-17)
	Population Data Source:
Notes:	Population Data Source: 2004-2009 - CA Dept. of Finance: 2000-2010 - Estimates of Race/Hispanics Population with Age & Gender Detail.

Data:	In Care Rates:	http://cssr.berkeley.edu/ucb_childwelfare/InCareRates.aspx
	Disparity Indices:	http://cssr.berkeley.edu/ucb_childwelfare/DisparityIndices.aspx
Methodology:	In Care Rates:	http://cssr.berkeley.edu/cwscmsreports/methodologies/default.aspx?report=InCareRates
	Disparity Indices:	http://cssr.berkeley.edu/cwscmsreports/methodologies/default.aspx?report=DisparityIndices

8. Percent Recurrence	of Maltreatment within Twelve Months
For Children with a	Substantiated Allegation during Twelve-month Period
Notes:	This is Federal/CWS Outcomes Measure: Of all children who were victims of a substantiated maltreatment allegation during a 12-month reporting period, what percent were victims of another substantiated maltreatment allegation within 12 months of their initial report?  Denominator: The denominator is the number of children with at least one substantiated maltreatment allegation in a 12-month period.  Numerator: The numerator is the number of children in the denominator that had another substantiated maltreatment allegation within 12 months of their initial report. If there is a subsequent report of maltreatment within 14 days of the earlier report, it is not counted as recurrent maltreatment. Youth who are age 18 or more are excluded from the calculation of the indicator.  Performance: Performance for this measure is the numerator divided by the denominator, expressed as a percentage.
Data:	http://cssr.berkeley.edu/ucb_childwelfare/S2.aspx
Methodology:	http://cssr.berkeley.edu/cwscmsreports/methodologies/default.aspx?report=S2



	ren with Re-entries within Twelve Months
For Children v	rith Entries during Twelve-month Period and Subsequent Exits to Reunification or Guardianship within Twelve Months
Notes:	This is a Federal/CWS Outcomes Measure: Of all children who enter foster care in a 12-month period who discharged within 12 months to reunification, living with a relative(s), or guardianship
	what percent re-enter foster care within 12 months of their discharge?
	Denominator: The denominator is the number of children who entered foster care in a 12-month period who discharged within 12 months to reunification, or guardianship. Please note that this
	denominator does not include children discharged to adoption, who re-enter within 12 months. Children in foster care for less than 8 days or who enter or exit foster care at age 18 or more are
	excluded from the denominator.
	Numerator: The numerator is the number of children in the denominator who re-entered foster care within 12 months of their discharge from foster care. If a child re-enters foster care multip
	times within 12 months of when they left, only the first re-entry into foster care is selected.
	Performance: Performance for this measure is the numerator divided by the denominator, expressed as a percentage. A decrease in the percentage indicates an improvement in performance.
Data:	http://cssr.berkeley.edu/ucb_childwelfare/P4.aspx
Methodology:	http://cssr.berkeley.edu/cwscmsreports/methodologies/default.aspx?report=P4

10. Percent Exiting	Placement to Permanency Over Time by Exit Type
For Children	Entering Child Welfare Supervised Foster Care January 1, 2012 to December 31, 2012
a. Total	
b. Within Spe	cified Time Frames
c. By Relative	Placement and Non-Relative Placement
Notes:	Exits are based on end dates for placement episodes. Generally, exits to adoption, guardianship and emancipation coincide with termination of jurisdiction. Exits to reunification remain as open court cases if families are receiving court ordered post-placement family maintenance services.  For part (b), note that children and youth still in care at 36 months may exit in subsequent months. Once additional data become available, an updated lookadding '36+ to 42 months', for examplewould likely show different proportions within the specified time frames for some or all exit types and the total.  The analyses in part (c) can be replicated on the dynamic site: select both the 'Relative Guardian' and 'Relative Nonguardian' Last Caregiver Relationship options to match the 'Relative Placement' values reported here. Select Last Caregiver Relationships 'Nonrelative Guardian' and 'Nonrelative Nonguardian' to reproduce the 'Non-Relative Placement' values.
Data:	http://cssr.berkeley.edu/ucb_childwelfare/P1.aspx
Methodology:	http://cssr.berkeley.edu/cwscmsreports/methodologies/default.aspx?report=P1

II. Exits From Chil	I I . Exits From Child Welfare Supervised Foster Care	
Notes:	Children Exiting to Emancipation is a child-level count. Children exiting care more than once during the period will be counted once. This analysis can be replicated on the dynamic site using the	
	'Children Exiting' option.	
Data:	http://cssr.berkeley.edu/ucb_childwelfare/Exits.aspx	
Methodology:	http://cssr.berkeley.edu/cwscmsreports/methodologies/default.aspx?report=Exits	