Breakout Session B— Advanced Revenue Distribution



Housekeeping



Pre-recorded and "live" presentation.


Mute the mic.





...or use "Chat" feature to share information/ask question(s).

Tell us how we did—complete the survey!



Training Agenda



Review process for preparing a distribution



Research resources for required distributions and applicable fees/penalties



Review distribution calculations on worksheets

Panel of Experts

- Angelica Cosio, Yolo Superior Court
- Christy Galindez, Yolo Superior Court
- Julie N. Kelley, Placer Superior Court
- Christina Matta, Alpine Superior Court
- Jennifer Zamora, Orange Superior Court

Presenters

Judicial Council

- Nicholas Duffy, Fiscal Analyst
- Maria Lira, Senior Fiscal Analyst
- Don Lowrie, Fiscal Analyst

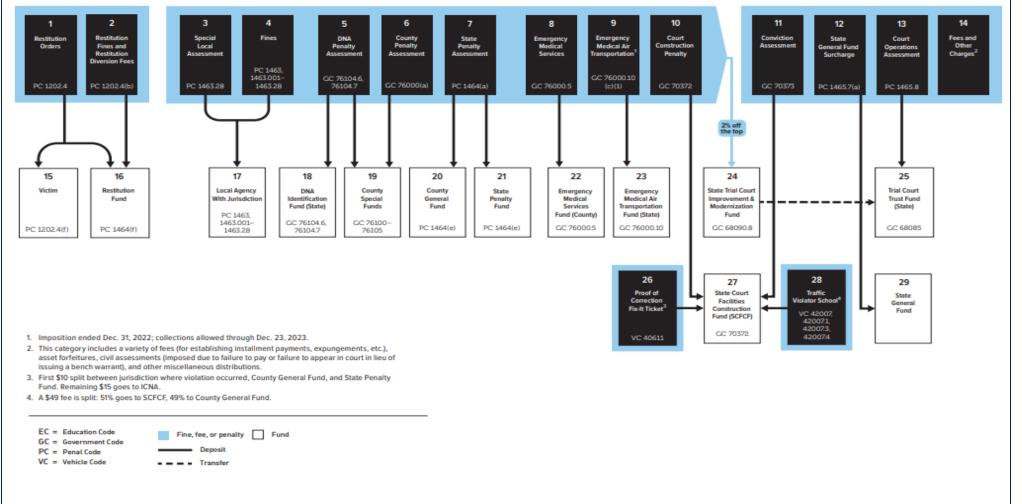
State Controller's Office

- Gene Hughes, Policy Analyst
- Henry Mathews, Policy Analyst

Distribution of Criminal and Traffic Fines, Penalties & Fees

Restitution, fines, penalties, assessments, fees, and other distributions represent the universe of distributions that can be imposed by a court. This flowchart is based on a red light violation. Actual distributions imposed vary depending on the specific violation, whether a person is eligible for traffic violators school, and other factors. Generally, parking fines (e.g., for metered parking) are imposed for violations of state or local law as implemented by local government, but are not imposed by the courts, with a few exceptions related to disabled parking.

This document is for illustration only and should not be used as a template for actual distributions. For guidance on distributions for specific violations, please refer to the Trial Court Revenue Distribution Guidelines (www.sco.ca.gov/ard_trialcourt_manual_guidelines.html).



Special Distributions

Bail forfeiture

Red light violation

City arrest

Traffic school (TVS)

Red light violation

County arrest

Bail forfeiture

DUI violation

City arrest

Special Base Fine Multiple violation

DUI violation

Possession of controlled substance

County arrest

Top – down Methods 1 & 2

Speeding

BASIC CONCEPTS AND TERMS

Standard Criminal/Traffic Fine Equation

Base Fine + Base Fine Enhancements

Total Base Fine

+

State and Local Penalties

Initial Penalty

+

Surcharge, Fees, and Assessments

Total Bail or Fine



Base Bail or Base Fine

The amount from which the additional penalties required by PC § 1464; GC §§ 70372, 76000, 76000.5, 76104.6, and 76104.7; and surcharge required by PC § 1465.7 are calculated. UB&PS Section II

Total bail shall not exceed statutory limits.

The 'fine' amount of the total bail shall not exceed the limitations specified by the Vehicle Code. UB&PS Section IV



Base Fine Enhancements

Enhancement for Prior Vehicle Code (VC) Convictions

UB&PS section VII, pg. viii

Health & Safety Code (H&S) § 11372.5 - Criminal Lab Fee

• Base fine enhancement of \$50 for each violation of the Health and Safety Code sections listed in subdivision (b).

H&S Code § 11372.7 - County Drug Program Fee

• Base fine enhancement of up to \$150 for each violation of the H&S codes 11350 through 11392 except H&S § 11357(b).



State and Local Penalties

Calculated using the "per 10, or part of 10" factor from a **ROUNDED-UP** base fine.

- PC § 1464 State penalty, \$10 per 10
- GC § 76104.6 County DNA Identification Fund penalty, \$1 per 10
- GC § 76104.7 State DNA Identification Fund additional penalty, \$4 per 10
- GC § 70372(a) state court facilities construction penalty = \$5 per 10
- GC § 76000.5 County Emergency Medical Services (EMS), \$2 per 10 (BOS)



20% State Surcharge

PC § 1465.7 -

- □ Is calculated on total base fines.
- Is **NOT** calculated on state and local penalties (PC § 1464, GC § 70372, and GC § 76000.)
- 2% state court automation is **NOT** applicable, because the surcharge is not a fine or penalty.



Fees and Assessments

PC § 1465.8 – Court Operations Assessment \$40 per conviction, for criminal offenses, including traffic, except parking offenses.

GC § 70373 – Criminal Conviction Assessment \$30 assessed for each <u>felony/misdemeanor</u> conviction, **or** \$35 assessed for each <u>infraction</u> conviction.

VC § 42006 – Night Court Special Assessment \$1 for violation of Vehicle Code or local ordinance adopted if night or weekend court sessions conducted for traffic offenses.



2% State Court Automation

Transferred from all fines, penalties, and forfeitures (not on surcharges or fees) collected in criminal cases.

GC § 68090.8



Referring to our equation, 2% applies to the:

Base fine

Base fine enhancement

Standard state and local penalties



Poll # 1

Which of these penalties and assessments is <u>NOT</u> added to the base fine?

- A. State penalty
- B. Court construction penalty
- C. 2% automation assessment
- D. 20% state surcharge
- E. All the above are added to base fine



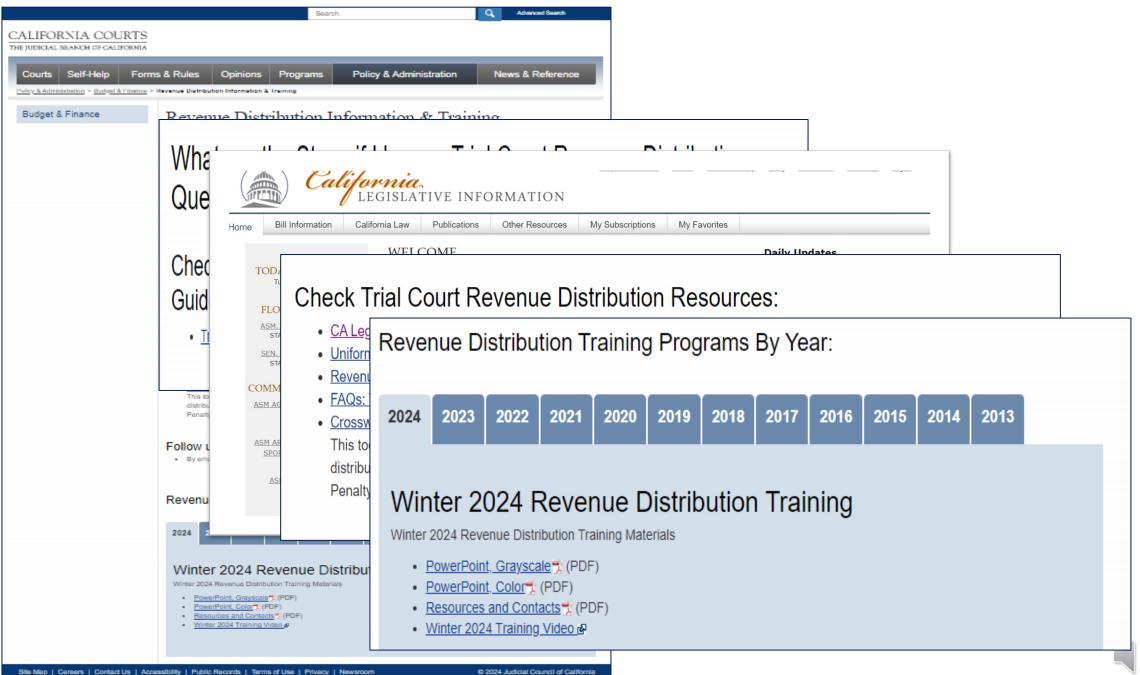


Preparing for Distributions

1. Gather case information:

- Codes violated
- Violation and conviction date
- Disposition on each count (conviction, traffic school)
- Arresting agency
- Prior violations
- Base fine and enhancements
- 2. Obtain County Board of Supervisors' resolutions
- 3. Determine other factors







Case Study 1: Red light violation

Case information:

- Violation Date: 3/10/2024
- Disposition Date: 4/29/2024
- Arresting Agency: City of Roseville Police Department
- Violation = VEH § 21457 (a); Actions Required at Flashing Red Signal
 - O Base fine: \$____
- Violation Type = Infraction
- **Disposition** = Bail Forfeiture

Local County Penalties:

- LCCF: \$1.00
- LCJF: \$1.00
- EMS: \$1.00
- DNA: \$.75
- Auto Fingerprint: \$1.00
- Additional EMS: \$2.00


Other case/court fees:

- PEN § 1465.8 Court Operations Assessment \$40.00
- GOV § 70373 Criminal Conviction Assessment \$35.00
- Night Court Fee \$1.00

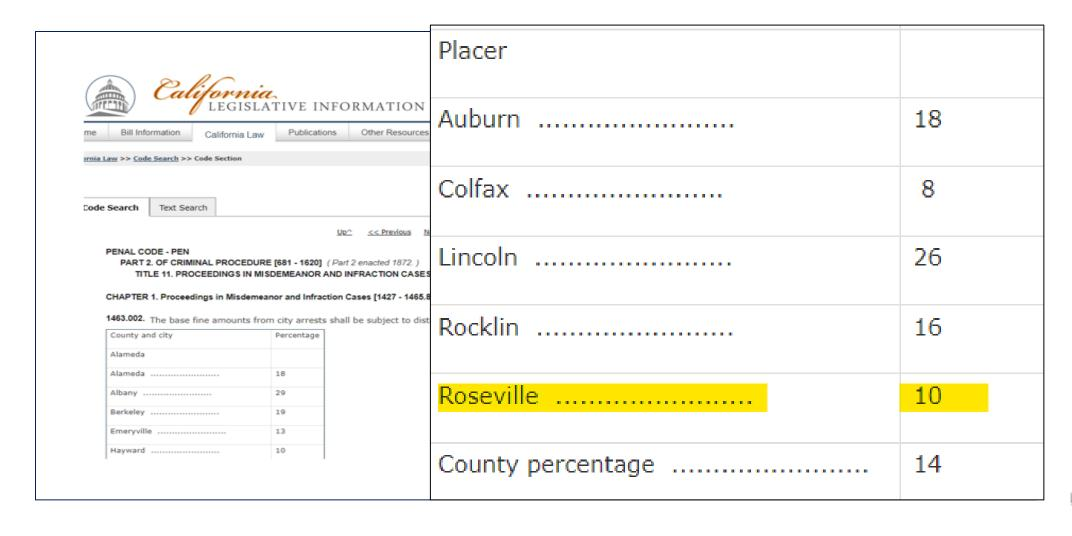


Gathering Case Information

- Codes violated
- Violation description
- Violation date
- Arresting agency
 - County Sheriff, city police dept., CA Highway Patrol
 - Jurisdiction
- Disposition on each count:
 - conviction date
 - bail forfeiture, traffic school
- Priors



CA Legislative Information (LegInfo)





Uniform Bail & Penalty Schedules (UBPS)

				Section I		NALTY SCHEDULE reface, Section IV)												
Se	ection	S Offense	Base Fine/ Fee	State PA*	County PA*/10	DNA PA*		Court PA*/10	Surcharge*	EMS PA*/10	Fine Surcharge & PA Subtotal	Court OPS	Conv. Assess		TAP Fee	Total Bail **/Fee	Category	DMV Points
21453	(a),(c)	28 "Red" Signal-Vehicular Responsibilities	100	100	70		50	50	20	20	410	40	35	1	0	486	4a	1
21453	(b)	29 "Red" Signal-Vehicular Responsibilities with Right Turn	35	40	28		20	20	7	8	158	40	35	1	0	234	2a	1
21453	(d)	"Red" Signal-Pedestrian Responsibilities	25	30	21		15	15	5	6	117	40	35	1	0	193	1a	0
21454	(c)	²⁸ Lane Use–Red Control Signal	100	100	70		50	50	20	20	410	40	35	1	0	486	4a	1
21454	(d)	Lane Use-Flashing Yellow Control Signals	35	40	28		20	20	7	8	158	40	35	1	0	234	2a	1
21455		Traffic Control Signal at Other Than Intersection	35	40	28		20	20	7	8	158	40	35	1	0	234	2a	1
21457	(a)	28 Actions Required at Flashing Red Signal	100	100	70		50	50	20	20	410	40	35	-1	0	486	4a	- 1
21457	(b)	Actions Required at Flashing Yellow Signal	35	40	28		20	20	7	8	178	40	35	1	0	234	2a	1
21460	(a-c)	Improper Turns Over Double Lines/Solid Lines to Right Prohibited	1	40	28		20	20	7	8		40	35	1	0		2a	1
21460.5	(c)	Improper Turn From Two-Way Left-Turn Lane	5	40	28		20	20	7	8	8	40	35	1	0	2	2a	1
21461	(a)	Driver Failure to Obey Signs/Signals	5	40	28		20	20	7	8		40	35	1	0	2	2a	1
21461.5		Pedestrian Failure to Obey Signs/Signals	5	30	21		15	15	5	6		40	35	1	0	1	la	0
21462	(a)	Disobedience of Driver or Streetcar Motorist to Traffic Control Signal	35	40	28		20	20	7	8		40	35	1	0	234	2a	1
21462	(a)	Disobedience of Pedestrian or Person in Control of an Animal to Traffic	25	30	21		15	15	5	6	117	40	35	1	0	193	la	0
		Control Signal 21453 (d) "Red" Signal-Vehicular Responsibilities with Right Turn 21454 (e) 28 Lane Use-Flashing Yellow Control Signal 21455 Traffic Control Signal at Other Than Intersection 21457 (a) 28 Actions Required at Flashing Red Signal 21457 (b) Actions Required at Flashing Red Signal 21460 (a-c) Improper Turns Over Double Lines/Solid Lines to Right Prohibited 21460.5 (c) Improper Turns From Two-Way Left-Turn Lane 21461 (a) Driver Failure to Obey Signs/Signals 21462 (a) Disobedience of Driver or Streetear Motorist to Traffic Control Signal 21462 (a) Disobedience of Pedestrian or Person in Control of an Animal to Traffic	,	35 35	40 28 30 21 100 70 40 28 40 28 100 70 40 28 40 28 40 28 40 28 30 21		20 15 50 20 20 50 20 20 20 20 20 20 15 20 15	20 7 15 5 50 20 20 7 20 7 50 20 20 7 20 7 20 7 20 7 20 7 20 7 15 5	2	66 11 20 4 8 12 8 12 8 13 8 14 8 15 8 15 8 16 8 17 8 16 8 17 8 17 8 18 8 18 8 18 8 18 8 18 8 18	58 40 35 17 40 35 10 40 35 58 40 35	1 1 1 1 1 1 1 1 1 1 1 1 1	0 0 0 0 0 0 0 0 0	1' 4 2 2 4 2 2 2 2 2 2 1' 2	93 486 234 234 486 234 234 234 234 234 234	2a 1 1a 0 4a 1 2a 1 2		4



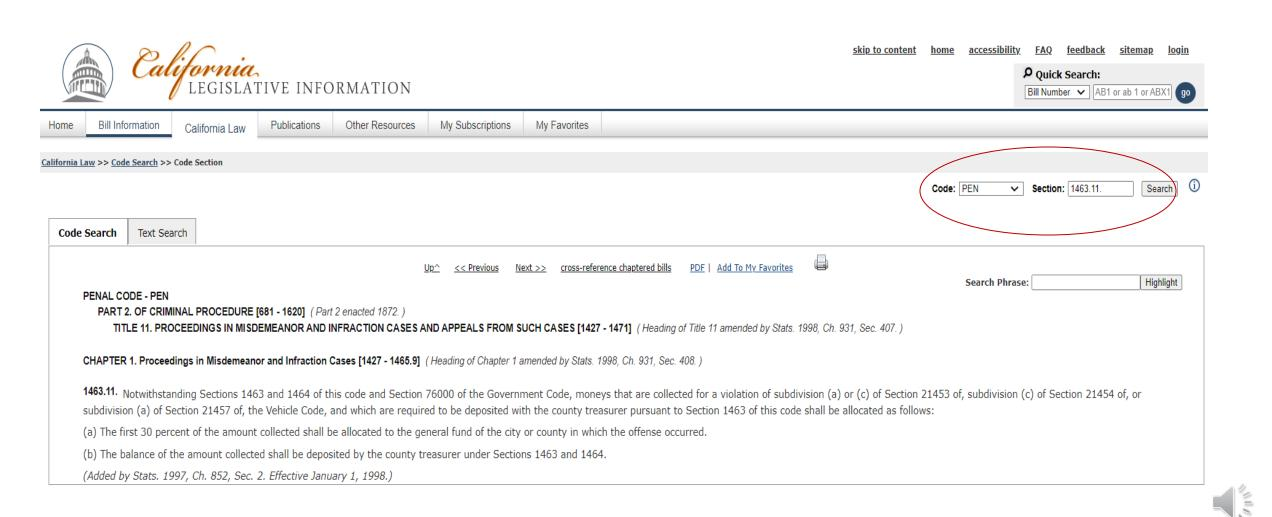
Trial Court Revenue Distribution Guidelines (Guidelines)

Trial Court Revenu	Trial Court Revenue Distribution Guidelines												
Spe	ecial Distributions	Table of Fines and Forfeitu	-	l 1463.001 Distribution	1								
Code Section	Violation	Distrib From	ution To	Fund Use/Special Provision	Priority of Installment Payments								
		After deducting the 2% automation, 30% of PEN 1463.001, PEN 1464, GOV 70372(a),	If offense occurred within County, to County General Fund.	Not specified.	3								
PEN 1463.11 — Red Light Violations	Any of the following: VEH 21453(a) and (c), VEH 21454(c), VEH 21457(a).	and GOV 76000 moneys. 30% excludes state surcharge and other penalty assessments, such as: GOV 76000.5 (EMS), GOV 76104.6 (DNA), and GOV 76104.7 (DNA).	If offense occurred within City, to City General Fund.	Not specified.									
		Balance of PEN 1463.001, PEN 1464, GOV 76000, and GOV 70372(a) moneys.	Distributions pursuant to PEN 1463.001, PEN 1464, GOV 70372(a), and GOV 76000, on a pro rata basis.	See PEN 1463.001 (Table 1), PEN 1464, GOV 70372(a), and GOV 76000 (Table 6).									

	Fee equal to the total	30% of VEH	If offense occurred	Not specified.	4
	bail for the eligible	42007 fee to the	within County, to the		
	offense from every	City or County,	County General Fund.		
VEH 42007.3 —	person ordered to	based on	If offense occurred	Not specified.	
Traffic Violator	attend a traffic violator	jurisdiction of	within City, to the City	·	
School for Red	school or other court	arrest.	General Fund.		
Light Violations;	supervised program	Remainder of	Distributions pursuant	See VEH 42007.	
Fees	of driving instruction	VEH 42007 fee.	to VEH 42007 of this		
rees	for violations of		table.		
	VEH 21453(a) or (c),				
	VEH 21454(c), or				
	VEH 21457(a).				



LegInfo: PEN § 1463.11



State of California

Trial Court Revenue Distribution Guidelines

Revision 34
Updated as of January 1, 2024



California State Controller's Office



Uniform Bail and Penalty Schedules

2024 EDITION

(Cal. Rules of Court, rule 4.102)

TRAFFIC
BOATING
FORESTRY
FISH AND GAME
PUBLIC UTILITIES
PARKS AND RECREATION
BUSINESS LICENSING

State of California

Trial Court Revenue Distribution Frequently Asked Questions

December 2022





How does the Crosswalk work?



Crosswalk Sample

JUDICIAL COUNCIL OF CALIFORNIA

CROSSWALK BETWEEN TRIAL COURT REVENUE DISTRIBUTION GUIDELINES, THE UNIFORM BAIL & PENALTY SCHEDULES, AND FAQ'S

The codes and any guidance contained in this document, Trial Court Revenue Distribution Guidelines, the Uniform Bail and Penalty Schedules, and distribution templates are subject to the effective dates as stated in the specific sections. Refer to the current code to ensure the most current language is

s i mented

Table 2 - Special Distributions of Fines and Forfeitures Preceding PC 1463.001 Distribution

		Tria	l Court Revenue Distribution Guidelines (Re	v 34) 1-1-2024]_		Uniform Bail & Penalty Schedules	s 2024
Inc	lex	Code Section	Code Description	Violation	10	FAQ	Description	Pg.
					Ι			
2,1	1 1 PEN 1305,3 Prosecutin		Recovery of Costs and Attorney's Fees by Prosecuting Agency for Opposing Motion to Vacate Forfeiture				Not listed; this is just a cost recovery item	
2.1	2	PEN 1463,9	Litter Fines	HSC 13002			Not listed	
				PC 374.3	$\ \ $		Not listed	
				VEH 23111			Throwing Lighted Substance on Highway Prohibited	15
				VEH 23112	$\ \ $		Dumping Material on Highway/Right-of-Way Prohibited	15
				VEH 23113(a)	1[Failure to Remove Material From Highway	15
2.2	3	PEN 1463,11	Red Light Violations	Any of the following: VEH 21453(a)			"Red" Signal-Vehicular Responsibilities	9
				VEH 21453(c)			"Red" Signal-Vehicular Responsibilities	9
				VEH 21454(c)			Lane Use - Red Control Signal	9
				VEH 21457(a)			Actions Required at Flashing Red Signal	9



FAQ Search: "Red-Light"

С	6	50/50 MOE	July 9, 2014	Q	On a red-light violation in the county, is the 30% distribution to the ticketing agency part of Government Code (GC) section 77205(a)?
				A	The 30% distribution to the ticketing agency is not part of GC section 77205(a) money. The 30% allocation is made prior to the Penal Code section 1463.001 distribution to the county general fund, so it is separate from the distributions that are used in the GC section 77205 maintenance of effort calculations. This means that the 30% distribution is not a GC section 77205(a) revenue.





Distribution Worksheets

All spreadsheets have been updated to reflect what we believe are the statutes in effect as of **January 1, 2024.** Thus, they are subject to change based on laws that are effective after today's training.

These spreadsheets are used for testing and review, and not configuration work.



1. Case information

2. Special Distributions

3. State and local penalties

4. Standard/case specific fees

	Case Study 1 - Red Light Bail Forfeiture												
	CASE INFORMATION												
ase Number	se Number RDT-0524-CS1 COUNT 1 VC 21457(a) BASE FINE 100												
iolation Date	3/10/2024	Violation Description	Action Required on Flashing Red Signal	Priors									
isposition Date	4/29/2024	Violation Type	Traffic Infraction	Enhanced BASE	100								
rresting Agency	Roseville PD	Disposition	Bail Forfeiture										
County %	10%	COUNT 2 (if any)		BASE FINE	0								
City %	90%	Violation Description		Priors									
OTAL Enhanced Base	OTAL Enhanced Base \$100.00 Violation Type												
ortion of 10	10	Disposition		GC 76000	\$ 4.75								

	STANDARD BASE-UP								ASE-UP	COURT DISTRIBUTION	
2%	Per 10	DISTF	RIBUTION	DISTRIB ENTITY	Standard- Per UBS	30% Red Light PC 1463-11	Standard	2% Amt	FINAL (After 2%)	DISTRIB CODE or DESCRIPTION	DISTRIB AMT B
Υ		PC 1463.11 - 30% Red Light A	llocation	CITY			89.25	1.79	87.47		
7	Z W	PC 1403.001 - base county		COONT	10.00	3.00	7.00	0.14	0.80		
γ	5 %	PC 1463 002 - Base City		CITY	90.00	27.00	63.00	1 26	61 74		
Υ	7	PC 1464 - State PA - State por	tion (70%)	STATE	70.00	21.00	49.00	0.98	48.02		
Υ	3	PC 1464 - State PA - County p	ortion (30%)	COUNTY	30.00	9.00	21.00	0.42	20.58		
Υ	0.75	GC 76104.6 - DNA PA (1/10) 7	COUNTY	7.50		7.50	0.15	7.35			
Υ	0.25	GC 76104.6 - DNA PA (1/10) 2	STATE	2.50		2.50	0.05	2.45			
Υ	4	GC 76104.7 - DNA Addl PA (4,	STATE	40.00		40.00	0.80	39.20			
Υ	1.00	GC 76100 - LCCF	COUNTY	10.00	3.00	7.00	0.14	6.86			
Υ	1.00	GC 76101 - LCJF	GC 76000 PA (\$4.75 for every 10)	COUNTY	10.00	3.00	7.00	0.14	6.86		
Υ	1.00	GC 76104 - EMS	breakdown per local board of	COUNTY	10.00	3.00	7.00	0.14	6.86		
Υ	0.75	GC 76104.5 - DNA ID	supervisor resolution (BOS).	COUNTY	7.50	2.25	5.25	0.11	5.15		
Υ	1.00	GC 76102 - Auto Fingerprint		COUNTY	10.00	3.00	7.00	0.14	6.86		
Υ	2.00	GC 76000.5 - EMS Addl PA (B	OS: 2/10)	COUNTY	20.00		20.00	0.40	19.60		
Υ	5.00	GC 70372(a): SCFCF (5/10)		STATE	50.00	15.00	35.00	0.70	34.30		
N		PC 1465.7 - 20% Surcharge		STATE	20.00		20.00	0.00	20.00		
_				-							
N		PC 1465.8 - Court Ops Assmr		STATE	40.00		40.00		40.00		
N		GC 70373 - Crim Conv Assmn		STATE	35.00		35.00		35.00		
N		VC 40508.6 - Priors Admin Fe	* * * * *	COURT	0.00		0.00		0.00		
N	_	VC 42006 - Night Court Assm		STATE	1.00		1.00	0.00	1.00		
N		GC 68090.8 - 2% State Autom	ation (for fines, penalties &	STATE					7.35		
		forfeitures									
			TOTAL FINE		462.50		462.50]	462.50	TOTAL	0.00
			TOTAL FINE		463.50		463.50		463.50	TOTAL	0.00



Poll # 2

The base fine is <u>always</u> distributed 100% to the county.

- ☐ True
- ☐ False









Summary

- Reviewed the process for preparing and performing special distributions
- 2. Researched resources for distribution requirements
- 3. Performed distribution for four (4) studies:
 - Bail Forfeiture distribution— Red Light
 - Special traffic school distribution— Red light
 - Bail Forfeiture— DUI
 - Multiple violation— DUI with added HSC violation
 - Top-down distribution methods

Case Study 1: Red Light, Bail Forfeiture

Per PEN § 1463.11:

- 30% of the base fine shall be allocated to the general fund of the city or county in which the offense occurred.
- After 30% allocation, the balance (70%) shall be distributed pursuant to their respective statutes.

WATCH OUT FOR:

What is and is not part of the first 30% of the bail forfeiture.

	Case Study 1 - Red Light Bail Forfeiture													
Disposition Date	4/29/2024	Violation Type	Traffic Infraction	Enhanced BASE	10	00								
Arresting Agency	Roseville PD	Disposition	Bail Forfeiture											
County %	10%	COUNT 2 (if any)		BASE FINE	0)								
City %	90%	Violation Description		Priors										
TOTAL Enhanced Base	\$100.00	Violation Type		Enhanced BASE	0)								
Portion of 10	10	Disposition		GC 76000	\$	4.75								

							STANDARD BASE-UP			COURT DISTRIBUTION		
2%	Per 10	DISTR	RIBUTION	DISTRIB ENTITY	Standard- Per UBS	30% Red Light PC	Standard	2% Amt	FINAL (After 2%)	DISTRIB CODE or DESCRIPTION	DISTRIB AMT	
						1463.11			Α		В	
Υ		PC 1463.11 - 30% Red Light A	llocation	CITY			89.25	1.79	87.47			
Υ	TOTAL	PC 1463.001 - Base County	COUNTY	10.00	3.00	/.00	0.14	6.86				
Υ	D &	PC 1463.002 - Base City	CITY	90.00	27.00	63.00	1.26	61.74				
Υ	7	PC 1464 - State PA - State por	tion (70%)	STATE	70.00	21.00	49.00	0.98	48.02			
Υ	3	PC 1464 - State PA - County p	ortion (30%)	COUNTY	30.00	9.00	21.00	0.42	20.58			
Υ	0.75	GC 76104.6 - DNA PA (1/10) 7	75%	COUNTY	7.50		7.50	0.15	7.35			
Υ	0.25	GC 76104.6 - DNA PA (1/10) 2	25%	STATE	2.50		2.50	0.05	2.45			
Υ	4	GC 76104.7 - DNA Addl PA (4)	/10 eff 6-27-12; prev 3/10)	STATE	40.00		40.00	0.80	39.20			
Υ	1.00	GC 76100 - LCCF		COUNTY	10.00	3.00	7.00	0.14	6.86			
Υ	1.00	GC 76101 - LCJF	GC 76000 PA (\$4.75 for every 10)	COUNTY	10.00	3.00	7.00	0.14	6.86			
Υ	1.00	GC 76104 - EMS	breakdown per local board of	COUNTY	10.00	3.00	7.00	0.14	6.86			
Υ	0.75	GC 76104.5 - DNA ID	supervisor resolution (BOS).	COUNTY	7.50	2.25	5.25	0.11	5.15			
Υ	1.00	GC 76102 - Auto Fingerprint		COUNTY	10.00	3.00	7.00	0.14	6.86			
Υ	2.00	GC 76000.5 - EMS Addl PA (B	OS: 2/10)	COUNTY	20.00		20.00	0.40	19.60			
Υ	5.00	GC 70372(a): SCFCF (5/10)		STATE	50.00	15.00	35.00	0.70	34.30			
N		PC 1465.7 - 20% Surcharge		STATE	20.00		20.00	0.00	20.00			
			SUBTOTAL		387.50		387.50		380.15		0.00	
N		PC 1465.8 - Court Ops Assmr	11	STATE	40.00		40.00	0.00	40.00			
N	_	GC 70373 - Crim Conv Assmn		STATE	35.00		35.00	0.00	35.00			
N		VC 40508.6 - Priors Admin Fe		COURT	0.00		0.00	0.00	0.00			
N		VC 42006 - Night Court Assm	STATE	1.00		1.00	0.00	1.00				
N		GC 68090.8 - 2% State Autom forfeitures	ation (for fines, penalties &	STATE					7.35			
		iorieitures				89.25		7.35				
			TOTAL FINE		463.50	03.23	463.50	7.55	463.50	TOTAL	0.00	

Case Study 2 Red Light, Traffic School

VEH § 42007.3(a)(1):

- 30% of the TVS Fee collected is allocated to the county or city general fund where the **offense occurred**.
- After the 30% allocation, the remainder of the TVS Fee is distributed pursuant to VEH § 42007.

WATCH OUT FOR:

What is/is not part of the TVS fee.

					Case Study 2	- Rad Light	Traffic 9	School				
					case Study 2	Neu Ligit	. manic c	CITOOI				
					C	ASE INFORM	MATION					
Case	Numbe	er	RDT-0524-CS2		COUNT 1		VC 21453(a) (c)		BASE FINE		100
Viola	tion Da	ate	2/23/2024		Violatio	n Description	Red Light \	/iolation			Priors	0
Dispo	osition	Date	4/8/2024		٧	iolation Type	Traffic infr	action			Enhanced BASE	100
Arres	ting Ag	gency	Alpine Count	y Sheriff		Disposition	Traffic Sch	ool				
		County %	100%		COUNT 2 (if any)					BASE FINE		0
		City %	0%		Violatio	n Description					Priors	
TOTA	AL Enha	inced Base	\$10	0.00	V	iolation Type					Enhanced BASE	0
Portio	on of 1	0	,	0		Disposition				GC 76000		\$ 5.
											ANDARD	1
											ANDARD BASE-UP	l
2%	Per		DIST	RIBUTION		DISTRIB	Std	30% Red	Pre-TVS	2% Amt	Standard	l
	10		Disti	MBOTION		ENTITY	Distrib	Light	Fee	Z/0 AIIIL	(based on VC	l
							(UBS)	VC	Distrib		42007)	l
								42007.3				l
N											^	
N		VC 42007 - TV	S Fee (rem ba	l: Total fine mi	nus Pre-TVS)	COUNTY				0.00	167.00	1
N		VC 42007.3 - 30% Red Light Allocation				COUNTY			111.00	0.00	111.00	1
N	BASE	VC 42007 - Ba	se County			COUNTY	100.00	30.00		0.00	0.00	1
N	ρM	VC 42007(c) - I	Base City (98%	of city portion	n)	CITY	0.00	0.00	0.00	0.00	0.00	
14	-7	1 C 1404 - State				STATE	70.00	21.00		0.00	0.00	ĺ
N	3	PC 1464 - State				COUNTY	30.00	9.00		0.00	0.00	
N		GC 76104.6 - D	, ,			COUNTY	7.50	2.25		0.00	0.00	l
N		GC 76104.6 - D	` ′		OHO	STATE	2.50	0.75		0.00	0.00	
N N	1.00	GC 76104.7 - D GC 76100 - LC		# IU eff 6-27-12;	prev 3/10)	STATE	40.00 10.00	12.00 3.00	1.00	0.00 0.00	0.00 1.00	
N	1.00	GC 76101 - LC.		GC 76000 P	A (\$5 for every 10)	COUNTY	10.00	3.00	1.00	0.00	1.00	l
N	1.00	GC 76104 - EM	IS		per local board of	COUNTY	10.00	3.00	20.00	0.00	20.00	1
N	1.00	GC 76104.5 - D	NA ID	supervisor	resolution (BOS).	COUNTY	10.00	3.00		0.00	0.00	i
N	1.00	GC 76102 - Au	to Fingeroriot			COUNTY	10.00	3.00		0.00	0.00	i
N	2.00	GC 76000.5 - E		BOS: 2/10)		COUNTY	20.00	6.00	20.00		20.00	
N	5.00	GC 70372(a): 9		,		STATE	50.00	15.00	50.00		50.00	1
\neg					SUBTOTAL		370.00		203.00		370.00	1
N		PC 1465.7 - 203	% Surcharge			STATE	20.00		20.00	0.00	20.00	1
N		PC 1465.8 - Co	urt Ops Assmi	nt (\$40 eff 10-19	9-10)	STATE	40.00		40.00		40.00	1
N		GC 70373 - Cri	m Conv Assm	nt (\$30 for mis	d/\$35 for infr)	STATE	35.00		35.00		35.00	1
N			VC 42007.1 - Traffic School Fee (\$49 -49% to County)				24.01		24.01		24.01	l
N		VC 42007.1 - Traffic School Fee (\$49-51% to SCFCF)				STATE	24.99		24.99	0.00	24.99	l
N		VC 11205.2(c) - Addl Court TS Admin Fee (up to act costs)				COURT	57.00		57.00	0.00	57.00	l
И		VC 11208(c) - Addl DMV TS Admin Fee			STATE	3.00		3.00	0.00	3.00	I	
		(\$3 per CCR, Title 13, Section 345.00(g))									I	
	VC 42006 - Night Court Assmnt (\$1)			STATE	1.00		1.00	0.00	1.00			
N		GC 68090.8 - 2% Automation										
N		GC 68090.8 - 2	% Automation			STATE					0.00	l
N		GC 68090.8 - 2	% Automation		TOTAL FINE		575.00	111.00	408.00	0.00	0.00 575.00	

Case Study 3: DUI

- PEN § 1463.14(a) \$50 for Alcohol Lab Costs
- PEN § 1463.16 \$50
 Alcohol Education
- PEN § 1463.18 DUI Indemnity Allocation of \$20

WATCH OUT FOR:

Amounts that must be deposited prior to any distributions.

	Case Study 3 - Driving Under the Influence												
	CASE INFORMATION												
Case	Numb	er	RDT-0524-CS	3		olation Code		a h)		BASE FINE	390		
	ation D		9/12/2023			Description				Priors	550		
	osition		11/7/2023			olation Type				Enhanced BASE	390		
	sting A		Davis Police	Dept			Bail forfeit						
	31.1.8.1	County %			COUNT 2 Violation	_				BASE FINE	0		
		City %				Description				Priors			
TOT	ΔI Enha	anced Base	\$390.	00		olation Type				Enhanced BASE	0		
	ion of 1		39 39		VI	Disposition				GC 76000 =	\$ 7.00		
FULL	1011 01 1	.0	39			Disposition				GC 70000 -	Ψ 7.00		
							STANI	DARD BA	SE-UP	COURT DIST	RIBUTION		
2%	Per		DIS	TRIBUTION		DISTRIB	Standard-		FINAL	DISTRIB CODE or	DISTRIB AMT		
	10		5.5			ENTITY	Per UBS	2,0,1,,,,,	(After	DESCRIPTION	DISTRIB THIT		
									2%1				
									Δ		В		
		DACE DEDI	ICTION D	2 1400 14(-)	Dill - C A (4	COLINEY	F0.00	1.00	40.00		_		
X.	BASE			- ' '	- DUI Lab Spec Acct (\$		50.00	1.00	49.00				
Y	20				DUI Prog Spec Acct (BC		50.00 20.00	1.00 0.40	49.00				
Ÿ	_₹				DUI Indemnity Alloc (\$2				19.60				
Y	TOTAL	PC 1463.001 - PC 1463.002 -				CITY	210.60	4.21	206.39				
Ÿ	7	PC 1463.002 -		ti (70°	2/1	STATE	273.00	5.46	267.54				
Ÿ	3	PC 1464 - Stat				COUNTY	117.00	2.34	114.66				
Ÿ		GC 76104.6 - E			30/6]	COUNTY	29.25	0.59	28.67				
Ÿ	0.75	GC 76104.6 - D				STATE	9.75	0.33	9.56				
					27-12; prev 3/10)			3.12					
Y	2.00	GC 76104.7 - L		(47 IU err b-	-27-12; prev 3/10]	STATE COUNTY	156.00 78.00	3.12 1.56	152.88 76.44				
Y	2.00	GC 76100 - LC				COUNTY	78.00	1.56	76.44 76.44				
Ÿ	1.50	GC 76104 - EN			00 PA (\$7 for every 10) down = local Board of	COUNTY	58.50	1.17	57.33				
Ÿ	0.50	GC 76104 - EN			risor resolution (BOS).	COUNTY	19.50	0.39	19.11				
Ÿ	1.00	GC 76102 - Au		·		COUNTY	39.00	0.78	38.22				
Ÿ	2.00	GC 76000.5 - I		A (BOS: 2/1	0)	COUNTY	78.00	1.56	76.44				
Ÿ		GC 70372(a):			-,	STATE	195.00	3.90	191.10				
Ν		PC 1465.7 - 20	% Surcharge	3		STATE	78.00	0.00	78.00				
\neg			2		SUBTOTAL		1599.00		1568.58		0.00		
Ν		PC 1465.8 - Co	ourt Ops Ass	mnt (\$40 el	ff 10-19-10)	STATE	40.00	0.00	40.00				
Ν					ormisd#\$35 forinfr)	STATE	30.00		30.00				
Ν		VC 40508.6 - F				COURT	0.00	0.00	0.00				
Ν			BOS: up to \$150)	COUNTY	150.00		150.00						
Υ		PC 1463.14(b)	CNTY or C	50.00	1.00	49.00							
Υ		PC 1463.25 - A				COUNTY	50.00	1.00	49.00				
N					smnt (up to \$100)	COUNTY	100.00		100.00				
Υ					min: \$150 misd#\$300 fel)		150.00	3.00	147.00				
N		VC 42006 - Ni		STATE	1.00	0.00	1.00						
И	GC 68090.8 - 2% State Automation (for fines, penalties &					STATE			35.42				
forfeitures)													
					TOTAL FINE		2170.00	35.42	2170.00				
			TOTAL	0.00									

Case Study 4: Count 1 DUI

- PEN § 1463.14(a) \$50 for Alcohol Lab Costs
- PEN § 1463.16 \$50 Alcohol Education
- PEN § 1463.18 DUI Indemnity Allocation of \$20

WATCH OUT FOR:

Amounts that must be deposited prior to any distributions.

As part of multi-violation:

Watch out for any special distribution requirements and ensure that violations are cited on the same incident (citation).

	Case Study 3 - Driving Under the Influence												
	CASE INFORMATION												
Case Number	se Number RDT-0524-CS3 COUNT 1 Violation Code VC 23152 (a,b) BASE FINE 390												
Violation Date 9/12/2023 Violation Description DUI of Alcohol Pri													
Disposition Date	11/7/2023	Violation Type	Misdemeanor	Enhanced BASE	390								
Arresting Agency	Davis Police Dept	Disposition	Bail forfeiture										
County %	22%	COUNT 2 Violation Code (if any)		BASE FINE	0								
City %	78%	Violation Description		Priors									
TOTAL Enhanced Base	\$390.00	Violation Type		Enhanced BASE	0								
Portion of 10	39	Disposition		GC 76000 =	\$ 7.00								

						DARD BA	SE-UP	COURT DIST	RIBUTION	
2%	Per 10	DIS	TRIBUTION	DISTRIB ENTITY	Standard- Per UBS	2% Amt	FINAL (After 2%)	DISTRIB CODE or DESCRIPTION	DISTRIB AMT	
							Α		В	
Υ	щ	BASE REDUCTION: PO	C 1463.14(a) - DUI Lab Spec Acct (\$	COUNTY	50.00	1.00	49.00			
Υ	BASE	BASE REDUCTION: PO	C 1463.16 - DUI Prog Spec Acct (BC	COUNTY	50.00	1.00	49.00			
Υ	Ą	BASE REDUCTION: P	C 1463.18 - DUI Indemnity Alloc (\$2		20.00	0.40	19.60			
Υ		DC 1403 001 D C		COLINTY	50.40	1.10	E0.01			
Υ	10	PC 1463.002 - Base City		CITY	210.60	4.21	206.39			
Υ	7	PC 1464 - State PA - State	portion (70%)	STATE	273.00	5.46	267.54			
Υ	3	PC 1464 - State PA - Count	ty portion (30%)	COUNTY	117.00	2.34	114.66			
Υ	0.75	GC 76104.6 - DNA PA (1/10)	75%	COUNTY	29.25	0.59	28.67			
Υ	0.25	GC 76104.6 - DNA PA (1/10)	25%	STATE	9.75	0.20	9.56			
Υ	4	GC 76104.7 - DNA Addi PA	x (4/10 eff 6-27-12; prev 3/10)	STATE	156.00	3.12	152.88			
Υ	2.00	GC 76100 - LCCF		COUNTY	78.00	1.56	76.44			
Υ	2.00	GC 76101 - LCJF	GC 76000 PA (\$7 for every 10)	COUNTY	78.00	1.56	76.44			
Υ	1.50	GC 76104 - EMS	breakdown = local Board of	COUNTY	58.50	1.17	57.33			
Υ	0.50	GC 76104.5 - DNA ID	Supervisor resolution (BOS).	COUNTY	19.50	0.39	19.11			
Υ	1.00	GC 76102 - Auto Fingerprii		COUNTY	39.00	0.78	38.22			
Υ	2.00	GC 76000.5 - EMS Addi P.		COUNTY	78.00	1.56	76.44			
Υ	5.00	GC 70372(a): SCFCF (5/10)		STATE	195.00	3.90	191.10			
Ν		PC 1465.7 - 20% Surcharge	B	STATE	78.00	0.00	78.00			
			SUBTOTAL		1599.00		1568.58		0.00	
Ν		PC 1465.8 - Court Ops Ass	mnt (\$40 eff 10-19-10)	STATE	40.00	0.00	40.00			
Ν		GC 70373 - Crim Conv Ass	smnt (\$30 for misd/\$35 for infr)	STATE	30.00		30.00			
Ν		VC 40508.6 - Priors Admin	Fee (up to \$10)	COURT	0.00		0.00			
Ν		PC 1463.13 - Alcohol & Dru	g Assmnt (BOS: up to \$150)	COUNTY	150.00		150.00			
Υ		PC 1463.14(b) - DUI Lab Te	est Penalty (BOS: up to \$50)	CNTY or C			49.00			
Υ		PC 1463.25 - Alcohol Edu F	Penalty (up to \$50)	COUNTY	50.00		49.00			
Ν			ug Prob Assmnt (up to \$100)	COUNTY	100.00		100.00			
Υ		PC 1202.4(b) - State Restitu		150.00		147.00				
Ν		VC 42006 - Night Court As	STATE	1.00	0.00	1.00				
Z		GC 68090.8 - 2% State Aut forfeitures)	omation (for fines, penalties &	STATE			35.42			
		•		-		35.42				
			TOTAL FINE		2170.00		2170.00	TOTAL	0.00	

Case Study 4: Count 2 Possession

- The UB&PS does not have HSC violations listed.
- Search local bail schedules for fine amount.

WATCH OUT FOR:

What distribution rules apply to HSC violations.

The 2% State Court Automation transfer is made from each base fine enhancement.

As part of multi-violation:

Watch out for any special distribution requirements and ensure that violations are cited on the same incident (citation).

Case Study 4.1 - Multiple Violation- HSC												
CASE INFORMATION												
Case Number	COUNT 1	VC 23152 (g)		BASE FINE	0						
Violation Date	12/26/2023	Violati	DUI Alcohol	and Dru	gs	Priors						
Disposition Date	2/7/2024		Misdemean	or		Enhanced BASE	0					
Arresting Agency	Orange County Sheriff		Bail forfeitu	re								
County?	Yes	COUNT 2 (if any)	HSC 11377			BASE FINE	250	0				
City?	No	Violati	Possession o	f contro	lled substances	Priors						
TOTAL Enhanced Base	\$2,700.00		Misdemean	or		Enhanced BASE	250	5				
Portion of 10	270		Disposition	Bail Forfeitu	re		GC 76000	\$ 5	.29			
			STANDARD BASE-UP			COURT DISTRI	BUTION	d .				
2% Per 10	DISTRIBUTION		DISTRIB ENTITY	Standard-Per UBS	2% Amt	FINAL (After 2%)	DISTRIB CODE or DESCRIPTION	DISTR				
						Α		В				

				SIAN	DAKD B.	ASE-UP	COURT DISTRIBUTION			
2%	Per 10	DISTR	IBUTION	DISTRIB ENTITY	Standard-Per UBS	2% Amt	FINAL (After 2%)	DISTRIB CODE or DESCRIPTION	DISTRIB AMT	
						Α		В		
Υ	BASE	BASE ENHANCE: HS 11372.5 -	Crim Lab Fee (\$50)	STATE or CNTY	50.00	1.00	49.00			
Υ		BASE ENHANCE: HS 11372.7 -	Drug Prg Fee (up to \$150)	COUNTY	150.00	3.00	147.00			
Υ	TOTAL	HS 11502 - Base State (75%)		STATE	1875.00	37.50	1837.50			
Υ	욘	HS 11502 - Base County or Cit	COUNTY	625.00	12.50	612.50				
7	7	PC 1464 - State PA - State port	tion (70%)	STATE	1890.00	37.80	1852.20			
Υ	3	PC 1464 - State PA - County po	ortion (30%)	COUNTY	810.00	16.20	793.80			
Υ	0.75	GC 76104.6 - DNA PA (1/10) 7	5%	COUNTY	202.50	4.05	198.45			
Υ	0.25	GC 76104.6 - DNA PA (1/10) 2	STATE	67.50	1.35	66.15				
Υ	4	GC 76104.7 - DNA Addl PA (4/	STATE	1080.00	21.60	1058.40				
Υ	1.50	GC 76100 - LCCF		COUNTY	405.00	8.10	396.90			
Υ	1.50	GC 76101 - LCJF	GC 76000 PA (\$5.29 for every 10)	COUNTY	405.00	8.10	396.90			
Υ	1.00	GC 76104 - EMS	breakdown per local board of	COUNTY	270.00	5.40	264.60			
Υ	0.29	GC 76104.5 - DNA ID	supervisor resolution (BOS).	COUNTY	78.30	1.57	76.73			
Υ	1.00	GC 76102 - Auto Fingerprint		COUNTY	270.00	5.40	264.60			
Υ	2.00	GC 76000.5 - EMS Addl PA (BC	OS: 2/10)	COUNTY	540.00	10.80	529.20			
Υ	5.00	GC 70372(a): SCFCF (5/10)		STATE	1350.00	27.00	1323.00			
N		PC 1465.7 - 20% Surcharge		STATE	540.00	0.00	540.00			
			SUBTOTAL		10608.30		10406.93		0.0	
N		PC 1465.8 - Court Ops Assmnt	t (\$40 eff 10-19-10)	STATE	40.00	0.00	40.00			
N		GC 70373 - Crim Conv Assmnt	t (\$30 for misd/\$35 for infr)	STATE	30.00	0.00	30.00			
Υ		PC 1202.4(b) - State Restitution	on Fine (min: \$150 misd/\$300 fel	STATE	150.00	3.00	147.00			
N		GC 68090.8 - 2% State Automa	ation (for fines, penalties &	STATE			204.37			
		forfeitures								
						204.37				
			TOTAL FINE		10828.30		10828.30	TOTAL	0.0	

Case Study 4: Combined (but not...)

- Calculate the "additional penalties" from the total bail or fine for <u>all</u> offenses cited.
- When a fine is suspended, in whole or in part, the additional penalties shall be reduced in proportion to the suspension.
- Impose the Court Operations Assessment and the Criminal Conviction Assessment for each offense.

WATCH OUT FOR:
Any special distribution
requirements and ensure that
violations are cited on the same
incident (citation).

	•		fiolation: Driving Under the Influence of Alcohol and Drugs + ed Substance		Base fine: Enhancements: Total base: Portion of 10:	\$390 \$0 \$390 39	\$2,50 \$20 \$2,70 27
2%	30/ A .	D 10		Count 1: VC 23152(g)	Count 2: HSC 11377	Standard Distribution	Final Distribution (Without 2%)
V I	\$1.00		Base reduction: PC 1463.14(a)- DUI Lab Special Account (\$50)	\$50.00	\$0.00	\$50.00	\$49.0
(Tete	\$1.00		Base reduction: PC 1463.16- DUI Program Special Account (\$50)	\$50.00	\$0.00		\$49.0
1	\$0.40	ase	Base reduction: PC 1463.118- DUI Indemnity Allocation (\$20)	\$20.00	\$0.00	\$20.00	\$19.6
V TT	\$5.40	fotal Base	PC 1463.001 - Base County	\$270.00	\$0.00	\$270.00	\$264.6
7	\$0.00	<u>g</u>	PC 1463,002 - Base City	\$0.00	\$0.00	\$0.00	\$0.0
t	40.00		11 0 1100:002 Babb oliv	ψ0.00	ψ0.00	\$0.00	\$0.0
Y	\$1.00		Base Enhancement: HSC 11372.5-Crime Lab Fee (\$50)	\$0.00	\$50.00	\$50.00	\$49.0
Ÿ	\$3.00	ISC	Base Enhancement: HSC 11372.7-Drug Program Fee (up to \$150)	\$0.00	\$150.00	\$150.00	\$147.0
Ÿ	\$37.50	Fotal Base	HSC 11502- Base State (75%)	\$0.00			\$1,837.5
Y Y	\$12.50	Pota	HSC 11502- Base County or City (25%)	\$0.00		\$625.00	\$612.5
_	Ψ12.00		THOS HOSE Edge County of City (2079)	Ψ0.00	\$020.00	\$020.00	Ψ012.0
ΥĪ	\$43.26	7.00	PC 1464 - State PA - State portion (70%)	\$273.00	\$1,890.00	\$2,163.00	\$2,119.7
Ÿ	\$18.54		PC 1464 - State PA - County portion (30%)	\$117.00	\$810.00	\$927.00	\$908.4
ŸŤ	\$4.64		GC 76104.6 - DNA PA (1/10) 75%	\$29.25	\$202.50	\$231.75	\$227.
Ÿ	\$1.55		GC 76104.6 - DNA PA (1/10) 25%	\$9.75	\$67.50	\$77.25	\$75.
ΥT	\$24.72		GC 76104.7 - DNA Addi PÁ (4/10 eff 6-27-12; prev 3/10)	\$156.00	\$1,080.00	\$1,236.00	\$1,211.2
'Y'	\$9.27	1.50	GC 76100 - LCCF	\$58.50	\$405.00	\$463.50	\$454.2
ΥT	\$9.27	1.50	GC 76101 - LCJF	\$58.50	\$405.00	\$463.50	\$454.2
Y	\$6.18	1.00	GC 76104 - EMS	\$39.00	\$270.00	\$309.00	\$302.8
Y	\$1.79	0.29	GC 76104.5 - DNA ID	\$11.31	\$78.30	\$89.61	\$87.8
Y	\$6.18	1.00	GC 76102 - Auto Fingerprint	\$39.00	\$270.00	\$309.00	\$302.8
Y	\$12.36	2.00	GC 76000.5 - EMS Addl PA (BOS: 2/10)	\$78.00	\$540.00	\$618.00	\$605.6
Y	\$30.90	5.00	GC 70372(a): SCFCF (5/10)	\$195.00	\$1,350.00	\$1,545.00	\$1,514.
N	\$0.00		PC 1465.7 - 20% Surcharge	\$78.00	\$540.00	\$618.00	\$618.0
			SUBTOTAL	\$1,532.31		\$12,140.61	\$11,910.1
N	\$0.00		PC 1465.8 - Court Ops Assessment (\$40 eff 10-19-10)	\$40.00	T	L	\$80.0
N	\$0.00		GC 70373 - Crim Conv Assessment (\$30 for misd \$35 for infraction)	\$30.00	\$30.00	\$60.00	\$60.0
N	\$0.00		VC 40508.6 - Priors Admin Fee (up to \$10)	\$0.00	\$0.00	\$0.00	\$0.0
N	\$0.00		PC 1463.13 - Alcohol & Drug Assmnt (BOS: up to \$150)	\$150.00	\$0.00	\$150.00	
Υ	\$1.00		PC 1463.14(b) - DUI Lab Test Penalty (BDS: up to \$50)	\$50.00	\$0.00	\$50.00°	
Υ	\$1.00		PC 1463.25 - Alcohol Edu Penalty (up to \$50)	\$50.00	\$0.00	\$50.DO	
N	\$0.00		VC 23649(a) - Co Alcohol & Drug Prob Assessment (up to \$100)	\$100.00	\$0.00	\$100.08	
Υ	\$6.00		PC 1202.4(b) - State Restitution Fine (min: \$150 misd#\$300 fel)	\$150.00	\$150.00	\$300.00	
N	\$0.00		VC 42006 - Night Court Assessment (\$1)	\$1.00	\$0.00	\$1.00	\$1.0
	\$238.45						
			TOTAL: Additional fees and assessments	\$571.00	\$220.00	\$791.00	\$783.0
			TOTAL COMBINED BAIL	\$2,103.31	\$10,828.30	\$12,931.61	\$12,693.1

Top-Down Methods

- Two widely-accepted methods for performing a Top-Down distribution.
- Either method is acceptable but must be consistently applied to all cases.
- Method 2 must be used when applied to cases with an Ability to Pay determination, in counties using the online tool.

WATCH OUT FOR:

The differences in "fixed-dollar" amounts between the two methods.

		Top-Down	Method	s 1 & 2									As	January 2024	
		CAS	E INFORM	IATION					TEST STEPS	(colo	r codes):				
Case Number	RDT-0524-TD	COUNT 1)		BASE FINE	35	1. Enter Case	Inforn	nation						
Violation Date 9/16/2023 Violation Descriptio					over 5	MPH	Priors		2. Enter the base fine of violation per currrent UBS						
Disposition Date	11/21/2023	Vio	lation Type	Traffic Infr	action	1	Enhanced BASE	35	3. Enter coun	ty loca	I penalties, ad	d'I EMS, SCFCF			
Arresting Agency	Rosevile PD		Disposition	Bail Forfei	iture				4. Enter stand	dard ar	nd Court-specif	ic fees			
County %	10%	COUNT 2 (if any)					BASE FINE	0	5. If case's to	tal fin	e is NOT stand	ard, enter total	fine an	d select TOP-DOWN	
City %	90%	Violation	Description				Priors		1 or 2 from drop-down list						
TOTAL Enhanced Base	\$35.00	Vio	lation Type				Enhanced BASE	0	6. Enter Cour	t's dist	ribution codes	& amts			
Portion of 10	4		Disposition				GC 76000	\$ 4.75	7. Tickmark a	any FIN	IDINGS numer	ically then deta	il belov	1	
					ARD E	BASE-UP	COURT DISTRI	BUTION	TOP-DO	WN M	ETHOD 1	TOP-	OWN	METHOD 2	
2% Per	DISTRIBUTION				2%	FINAL	DISTRIB CODE or	DISTRIB	Prorate %	2%	FINAL	Prorate All	2%	FINAL	
10			ENTITY	Per UBS	Amt	(After 2%)	DESCRIPTION	AMT	After Fixed Amts	Amt	(After 2%)	by Same %	Amt	(After 2%)	
									Filits						
						Α		В	26.17%		С	51.11%		С	
												. = -			
Y Z W PC 1463.001 - E			COUNTY	3.50		3.43			0.92		0.90	1.79	0.04	1.75	
Y PS 1463.002 -		2	CITY	31.50	0.63	30.87			8.24			16.10	0.32	15.78	
	e PA - State portion (70% e PA - County portion (30		STATE	28.00 12.00	0.56	27.44 11.76			7.33 3.14	_	7.18 3.08	14.31 6.13	0.29	14.02 6.01	
Y 0.75 GC 76104.6 - D		J/ ₀ J	COUNTY	3.00	0.24	2.94			0.79		3.08 0.77	1.53	0.12	1.50	
Y 0.25 GC 76104.6 - D			STATE	1.00	0.00	0.98			0.75		0.77	0.51	0.03	0.50	
	NA Addl PA (4/10 eff 6-2	7-12: prev 3/10)	STATE	16.00	0.02	15.68			4.19		4.10	8.18	0.16	8.01	
Y 1.00 GC 76100 - LC		1 12, prov a 10)	COUNTY	4.00	0.08	3.92			1.05	_	1.03	2.04	0.04	2.00	
Y 1.00 GC 76101 - LC		A (\$4.75 for every 10)	COUNTY	4.00	0.08	3.92			1.05		1.03	2.04	0.04	2.00	
Y 1.00 GC 76104 - EM		n per local board of	COUNTY	4.00	0.08	3.92			1.05	0.02	1.03	2.04	0.04	2.00	
Y 0.75 GC 76104.5 - D	NAID superviso	r resolution (BOS).	COUNTY	3.00	0.06	2.94			0.79	0.02	0.77	1.53	0.03	1.50	
Y 1.00 GC 76102 - Au	ito		COUNTY	4.00	0.08				1.05	0.02	1.03	2.04	0.04	2.00	
	EMS Addl PÅ (BOS: 2/10)	COUNTY	8.00	0.16	7.84			2.09		2.05	4.09	0.08	4.01	
Y 5.00 GC 70372(a): 9			STATE	20.00	0.40	19.60			5.23		5,13	10.22	0.20	10.02	
N PC 1465.7 - 20	% Surcharge		STATE	7.00	0.00	7.00			1.83		1.83	3.58	0.00	3.58	
		SUBTOTAL		149.00		146.16		0.00	39.00		38.26	76.16		74.70	
	PC 1465.8 - Court Ops Assmnt (\$40 eff 10-19-10) ST			40.00	0.00	40.00			40.00			20.44	0.00	20.44	
	GC 70373 - Crim Conv Assmnt (\$30 for misd#\$35 for infr) STAT			35.00		35.00			35.00			17.89	0.00	17.89	
				0.00 1.00		0.00 1.00			0.00 1.00			0.00 0.51	0.00	0.00 0.51	
	ght Court Assmnt (\$1) 2% State Automation (for	finne meneltie- 0	STATE	1.00	0.00	1.00 2.84			1.00	0.00	0.74	0.51	0.00	0.51 1.45	
N GC 68030.8 - 2 forfeitures	∠⁄∘ ⊃tate Automation (For	rines, penaities &	STATE			2.84					0.74			1.45	
Torrendies					2.84	\vdash				0.74	\vdash		1.45		
		TOTAL FINE		225.00	1	225.00	TOTAL	0.00	115.00]	115.00	115.00	1.40	115.00	
		TOTAL FINE		223,00		223,00	IVIAL	0.00	113,00		113,00	113,00		113.00	

Training Evaluation

- Your feedback is very important to us it guides planning of future training sessions.
- Please complete the SurveyMonkey evaluation.

Questions and Resources

Judicial Council Funds and Revenues Unit

Public mailbox revenuedistribution@jud.ca.gov

State Controller's Office

Public mailbox LocalGovPolicy@sco.ca.gov

