

## 2012 COURT STATISTICS REPORT

# Statewide Caseload Trends

2001-2002 Through 2010-2011



# 2012 COURT STATISTICS REPORT

# Statewide Caseload Trends 2001-2002 Through 2010-2011



Judicial Council of California Administrative Office of the Courts 455 Golden Gate Avenue San Francisco, California 94102-3688 415-865-7740

California Courts Infoline: 800-900-5980

pubinfo@jud.ca.gov

© 2012 by Judicial Council of California/Administrative Office of the Courts. All rights reserved.

Except as permitted under the Copyright Act of 1976 and as otherwise expressly provided herein, no part of this publication may be reproduced in any form or by any means, electronic, online, or mechanical, including the use of information storage and retrieval systems, without permission in writing from the copyright holder. Permission is hereby granted to nonprofit institutions to reproduce and distribute this publication for educational purposes if the copies credit the copyright holder.

This report is available on the California Courts website: www.courts.ca.gov/12941.htm#id7495

STEVEN JAHR Administrative Director of the Courts

CURTIS L. CHILD Chief Operating Officer Judicial and Court Operations Services Division

#### **Court Operations Special Services Office**

CHAD FINKE Director

#### Office of Court Research

DAG MACLEOD Manager

CHRIS BELLOLI Supervising Research Analyst

> JENNIFER CHOW Research Analyst

CHERYL KING Staff Analyst

JENS ZESCHKY Staff Analyst

#### **Judicial Council Support Services**

CHRISTINE MIKLAS Senior Editor

# **CONTENTS**

| Introduction        |   | Xi   |
|---------------------|---|------|
| The California Cou  | rt System   | xvii |
| 011005145 00        | NIDT.   |      |
| SUPREME CC          | OURT  | 1    |
| Total Filings and D | ispositions   | 3    |
| Figure 1            | Total Filings   | 3    |
| Figure 2            | Total Dispositions                                    | 3    |
| Filings and Dispos  | itions: Summary                                       | 4    |
| Figure 3            | Petitions for Review                                  | 4    |
| Figure 4            | Original Proceedings                                  | 4    |
| Figure 5            | Automatic Appeals                                     | 4    |
| Figure 6            | Habeas Corpus Related To Automatic Appeals            | 4    |
| Figure 7            | State Bar Matters                                     | 4    |
| Data for Figures 3  | -7: Filings and Dispositions: Summary                 | 5    |
| Filings and Dispos  | itions: Petitions for Review                          | 6    |
| Figure 8            | Total Petitions for Review                            | 6    |
| Figure 9            | Civil Total   | 6    |
| Figure 9a           | Civil Appeals   | 6    |
| Figure 9b           | Civil Writs   | 6    |
| Figure 10           | Criminal Total  | 6    |
| Figure 10a          | Criminal Appeals                                      | 6    |
| Figure 10b          | Criminal Habeas Corpus                                | 6    |
| Figure 10c          | Criminal Other Writs                                  | 6    |
| Data for Figures 8  | -10c: Filings and Dispositions: Petitions for Review  | 7    |
| Summary of Action   | s on Petitions for Review                             | 8    |
| Table 1             | Summary of Actions on Petitions for Review            | 8    |
| Filings and Dispos  | itions: Original Proceedings                          | 9    |
| Figure 11           | Total Original Proceedings                            | 9    |
| Figure 12           | Civil Total   | 9    |
| Figure 13           | Criminal Total  | 9    |
| Figure 13a          | Criminal Habeas Corpus                                | 9    |
| Figure 13b          | Criminal Other Writs                                  | 9    |
| Data for Figures 1: | 1–13b: Filings and Dispositions: Original Proceedings | 10   |
| State Bar Matters   | Filed   | 11   |
| Figure 14           | Total State Bar Matters Filed                         | 11   |

| Table 2            | Types of State Bar Matters Filed   | 11  |
|--------------------|--|-----|
| Business Transact  | ted  | 12  |
| Figure 15          | Written Opinions   | 12  |
| Figure 16          | Original Proceedings   | 12  |
| Figure 17          | Petitions for Review - Granted   | 12  |
| Figure 18          | Petitions for Review - Denied  | 12  |
| Figure 19          | Petitions for Review - Percent Granted   | 12  |
| Figure 20          | Rehearings - Granted   | 12  |
| Figure 21          | Rehearings - Denied  | 12  |
| Figure 22          | Executive Clemency Applications  | 12  |
| Data for Figures 1 | 5-22: Business Transacted  | 13  |
|                    | pinions Ordered Depublished by the Supreme Court,<br>1–93 through 2010–11              | 14  |
| Figure 23          | Depublished Opinions   | 14  |
| Data for Figure 23 | 3: Court of Appeal Opinions Ordered Depublished by the Supreme Court                   | 15  |
| Capital Cases in W | Which the Record Was Not Certified for Completeness                                    |     |
| Within 90 Days, a  | nd for Accuracy Within 120 Days  | 16  |
| Table 3            |  | 16  |
| COURTS OF A        | APPEAL   | 1 Ω |
|                    |  |     |
| Table 1            | eator DataPerformance Indicator Data   |     |
| Figure 1           |  | 20  |
| Figure 1           | Ratio of Pending Fully Briefed Appeals per 100 Appeals  Disposed of by Written Opinion | 21  |
| Figure 2           | Pending Fully Briefed Appeals per Authorized Justice                                   |     |
| Figure 3           | Majority Opinions per Judge Equivalent   |     |
| · ·                | isons  |     |
| Table 2            | Caseload Comparisons   |     |
| Figure 4           | Pending Appeals: Caseload Comparison per Authorized Justice                            |     |
| Figure 5           | Filings and Dispositions: Caseload Comparison per Authorized Justice                   |     |
| J                  | S  |     |
| , ,                | Total Contested Matters  |     |
| Figure 6           |  |     |
| Figure 7           | Total Contested Matters per Authorized Justice   |     |
| • •                | Filings  |     |
| Figure 8           | All Districts  |     |
| Figure 9           | First District   |     |
| 9                  | Second District  |     |
| Figure 11          | Third District   |     |
| Figure 12          | Fourth District  | 25  |

| Figure 13           | Fifth District                               | 25 |
|---------------------|--|----|
| Figure 14           | Sixth District                               | 25 |
| Original Proceedin  | gs Filings                                   | 26 |
| Figure 15           | All Districts                                | 26 |
| Figure 16           | First District                               | 26 |
| Figure 17           | Second District                              | 26 |
| Figure 18           | Third District                               | 26 |
| Figure 19           | Fourth District                              | 26 |
| Figure 20           | Fifth District                               | 26 |
| Figure 21           | Sixth District                               | 26 |
| Appeals Disposed    | of by Written Opinion                        | 27 |
| Figure 22           | Total Appeals                                | 27 |
| Figure 23           | Criminal Appeals by Defendants               | 27 |
| Figure 24           | Criminal Appeals by Prosecution              | 27 |
| Figure 25           | Civil Appeals                                | 27 |
| Figure 26           | Juvenile Appeals (Criminal Violation)        | 27 |
| Figure 27           | Other Juvenile Appeals                       | 27 |
| Percentage of Maj   | ority Opinions Published                     | 28 |
| Figure 28           | Total Appeals                                | 28 |
| Figure 29           | Criminal Appeals                             | 28 |
| Figure 30           | Civil Appeals                                | 28 |
| Figure 31           | Juvenile Appeals                             | 28 |
| Figure 32           | Original Proceedings                         | 28 |
| Civil Appeals: Time | e From Notice of Appeal to Filing Opinion    | 29 |
| Figure 33           | 90th Percentile and Median                   | 29 |
| Criminal Appeals:   | Time From Notice of Appeal to Filing Opinion | 30 |
| Figure 34           | 90th Percentile and Median                   | 30 |
| Summary of Filings  | s and Dispositions                           | 31 |
| Table 3             |  |    |
|                     | S  |    |
| Table 4             | J  |    |
|                     |  |    |
| • •                 | of Disposition                               |    |
| Table 5             |  |    |
| •                   | ginal Proceedings                            |    |
| Table 6             |  |    |
| •                   |  |    |
| Table 7             |  | 35 |

| Pending Appeals—     | Total and Fully Briefed                              | 36 |
|----------------------|--|----|
| Table 8              |  | 36 |
| SUPERIOR CO          | OURTS  | 38 |
| Caseloads and Aut    | thorized Judicial Positions                          | 40 |
| Figure 1             | Total Filings and Dispositions                       | 40 |
| Figure 2             | Total Filings and Dispositions per Judicial Position | 40 |
| Civil Filings and Di | spositions   | 41 |
| Figure 3             | Total Civil  | 41 |
| Figure 4             | Civil Unlimited                                      | 41 |
| Figure 5             | Motor Vehicle PI/PD/WD                               | 41 |
| Figure 6             | Other PI/PD/WD                                       | 41 |
| Figure 7             | Civil Complaints                                     | 41 |
| Figure 8             | Civil Limited  | 41 |
| Figure 9             | Small Claims   | 41 |
| CalCourTools: Case   | eload Clearance Rates—Civil                          | 42 |
| Figure 10            | Total Civil  | 42 |
| Figure 11            | Civil Unlimited                                      | 42 |
| Figure 12            | Motor Vehicle PI/PD/WD                               | 42 |
| Figure 13            | Other PI/PD/WD                                       | 42 |
| Figure 14            | Civil Complaints                                     | 42 |
| Figure 15            | Civil Limited  | 42 |
| Figure 16            | Small Claims   | 42 |
| CalCourTools: Time   | e to Disposition—Civil                               | 43 |
| Figure 17            | Civil Unlimited                                      | 43 |
| Figure 18            | Civil Limited  | 43 |
| Figure 19            | Unlawful Detainer                                    | 43 |
| Figure 20            | Small Claims   | 43 |
| Caseflow Manager     | ment Data: Stage of Case at Disposition—Civil        | 44 |
| Figure 21            | Civil Unlimited, Civil Limited, Small Claims         | 44 |
| Criminal Filings an  | d Dispositions                                       | 45 |
| Figure 22            | Felony   | 45 |
| Figure 23            | Nontraffic Misdemeanor                               | 45 |
| Figure 24            | Traffic Misdemeanor                                  | 45 |
| Figure 25            | Nontraffic Infraction                                | 45 |
| Figure 26            | Traffic Infraction                                   | 45 |
| CalCourTools: Case   | eload Clearance Rates—Criminal                       | 46 |
| Figure 27            | Felony   | 46 |
| Figure 28            | Nontraffic Misdemeanor                               | 46 |

|         | Figure 29     | Traffic Misdemeanor   | 46 |
|---------|---------------|---|----|
|         | Figure 30     | Nontraffic Infraction   | 46 |
|         | Figure 31     | Traffic Infraction  | 46 |
| CalCou  | urTools: Time | e to Disposition—Criminal                                     | 47 |
|         | Figure 32     | Felonies Disposed Within 12 months                            | 47 |
|         | Figure 33     | Felonies Resulting in Bindover or Certified Pleas             | 47 |
|         | Figure 34     | Misdemeanors  | 47 |
| Caseflo | ow Manager    | ment Data: Stage of Case at Disposition—Criminal              | 48 |
|         | Figure 35     | Felony  | 48 |
|         | Figure 36     | Misdemeanors and Infractions                                  | 49 |
| Family  | and Juvenil   | e Filings and Dispositions                                    | 50 |
|         | Figure 37     | Family Law—Marital  | 50 |
|         | Figure 38     | Family Law Petitions  | 50 |
|         | Figure 39     | Juvenile Delinquency  | 50 |
|         | Figure 40     | Juvenile Dependency   | 50 |
| CalCou  | urTools: Case | eload Clearance Rates—Family and Juvenile                     | 51 |
|         | Figure 41     | Family Law—Marital  | 51 |
|         | Figure 42     | Family Law Petitions  | 51 |
|         | Figure 43     | Juvenile Delinquency  | 51 |
|         | Figure 44     | Juvenile Dependency   | 51 |
| Probat  | e, Mental H   | ealth, Appeals, Habeas Corpus Filings and Dispositions        | 52 |
|         | Figure 45     | Probate   | 52 |
|         | Figure 46     | Mental Health   | 52 |
|         | Figure 47     | Appeals   | 52 |
|         | Figure 48     | Criminal Habeas Corpus  | 52 |
| CalCou  | urTools: Case | eload Clearance Rates—Probate, Mental Health, Appeals, Habeas | 53 |
|         | Figure 49     | Probate   | 53 |
|         | Figure 50     | Mental Health   | 53 |
|         | Figure 51     | Appeals   | 53 |
|         | Figure 52     | Criminal Habeas Corpus  | 53 |
| Caseflo | ow Manager    | ment Data: Trials By Type of Proceeding                       | 54 |
|         | Figure 53     | Total Jury and Court Trials                                   | 54 |
|         | Figure 54     | Felony Jury Trials  | 54 |
|         | Figure 55     | Misdemeanor Jury Trials                                       | 54 |
|         | Figure 56     | PI/PD/WD Civil Unlimited Jury Trials                          | 54 |
|         | Figure 57     | Other Civil Unlimited Jury Trials                             | 54 |
|         | Figure 58     | Civil Limited Jury Trials                                     | 54 |
|         | Figure 59     | Probate and Mental Health Jury Trials                         | 54 |
|         | Figure 60     | Felony Court Trials   | 54 |

| Figure 61           | Misdemeanor and Infraction Court Trials                             | 54 |
|---------------------|---|----|
| Figure 62           | PI/PD/WD Civil Unlimited Court Trials                               | 54 |
| Figure 63           | Other Civil Unlimited Court Trials                                  | 54 |
| Figure 64           | Civil Limited Court Trials  | 54 |
| Figure 65           | Probate and Mental Health Court Trials                              | 54 |
| Trial Court Workloa | ad and Resources: Judicial Positions and Use of Judicial Assistance | 55 |
| Figure 66           | Total Judicial Position Equivalents (JPE) and                       |    |
| Fig 67              | Assessed Judge Need (AJN)   |    |
| Figure 67           | Total Authorized Judgachina   |    |
| Figure 68           | Authorized Judgeships   |    |
| Figure 69           | Judicial Assistance Received by Trial Courts                        |    |
|                     | ad and Resources: New Judgeships                                    |    |
| Table 1             | New Judgeships Created by the State Legislature                     |    |
|                     | ad and Resources: Subordinate Judicial Officer Conversions          |    |
| Table 2             | Subordinate Judicial Officer Conversions                            |    |
| JBSIS Courts as of  | Fiscal Year 2010-11   | 58 |
| APPENDIXES          |   | 60 |
| Appendix A          | Courts With Incomplete Data   | 62 |
| Appendix B          | Supreme Court Glossary  | 63 |
| Appendix C          | Courts of Appeal Glossary   | 64 |
| Appendix D          | Superior Courts Glossary  | 65 |
| Appendix E          | Courts of Appeal Data Tables for Figures                            | 67 |
| Data for Figures    | 6–7: Summary of Filings   | 67 |
| Data for Figures    | 8–14: Record of Appeal Filings                                      | 68 |
| Data for Figures    | 15–21: Original Proceeding Filings                                  | 69 |
| Data for Figures    | 22-27: Appeals Terminated by Written Opinion                        | 70 |
| Data for Figures    | 28-32: Percentage of Majority Opinions Published                    | 71 |
| Appendix F          | Superior Court Statewide Data Tables for Figures                    | 72 |
| Data for Figures    | 1-2: Caseloads and Authorized Judicial Positions                    | 72 |
| Data for Figures    | 3–16: Civil Filings, Dispositions, and Caseload Clearance Rate      | 73 |
| Data for Figures    | 17-20: Civil Case Processing Time                                   | 74 |
| Data for Figure 2   | 21: Stage of Case at Disposition—Civil                              | 75 |
| Data for Figures    | 22–31: Criminal Filings, Dispositions, and Caseload Clearance Rate  | 76 |
| Data for Figures    | 32-34: Criminal Case Processing Time                                | 77 |
| Data for Figure 3   | 35: Stage of Case at Disposition—Felony                             | 78 |

| Data for Figur  | re 36: Stage of Case at Disposition—Misdemeanors and Infractions  | 79  |
|-----------------|---|-----|
| •               | res 37–44: Family and Juvenile Filings, Dispositions, and arance Rate                                     | 80  |
| Data for Figur  | res 45-52: Probate, Mental Health, Appeals, Habeas Corpus   |     |
| Filings, Dispos | sitions, and Caseload Clearance Rate  | 81  |
| Data for Figur  | res 53-65: Trials By Type of Proceeding   | 82  |
| Data for Figur  | res 66-68: Judicial Positions and Use of Judicial Assistance  | 83  |
| Data for Figur  | re 69: Assistance Received and Rendered by Type of Court  | 84  |
| Appendix G      | County Tables   | 85  |
| Table 1         | Caseload and Authorized Judicial Positions  | 85  |
| Table 2         | Court Trials  | 87  |
| Table 3         | Jury Trials   | 89  |
| Table 4a        | Total Civil Filings   | 91  |
| Table 4b        | Total Civil Dispositions  | 93  |
| Table 5a        | Total Civil—Method of Disposition   | 95  |
| Table 5b        | Unlimited Civil—Method of Disposition   | 97  |
| Table 5c        | Unlimited Civil: Motor Vehicle Personal Injury, Property Damage, and Wrongful Death—Method of Disposition | 99  |
| Table 5d        | Unlimited Civil: Other Personal Injury, Property Damage, and Wrongful Death—Method of Disposition         | 101 |
| Table 5e        | Unlimited Civil: Other Civil Complaints and Petitions—  Method of Disposition                             |     |
| Table 5f        | Small Claims Appeals—Method of Disposition  |     |
| Table 5g        | Limited Civil—Method of Disposition   |     |
| Table 5h        | Small Claims—Method of Disposition  |     |
| Table 6a        | Civil Case Processing Time  | 111 |
| Table 7a        | Total Criminal Filings  | 113 |
| Table 7b        | Total Criminal Dispositions   |     |
| Table 8a        | Felonies—Method of Disposition  |     |
| Table 8b        | Felonies—Dispositions by Outcome  | 119 |
| Table 9a        | Nontraffic Misdemeanors—Method of Disposition   |     |
| Table 9b        | Nontraffic Infractions—Method of Disposition  | 123 |
| Table 9c        | Traffic Misdemeanors—Method of Disposition  | 125 |
| Table 9d        | Traffic Infractions—Method of Disposition   | 127 |
| Table 10a       | Criminal Case Processing Time   | 129 |
| Table 11a       | Family and Juvenile Filings   | 131 |
| Table 11b       | Family and Juvenile Dispositions  |     |
| Table 11c       | Family Law (Marital)—Method of Disposition  |     |
| Table 11d       | Family Law Petitions—Method of Disposition  |     |
|                 |   |     |

| Table 11e | Juvenile Delinquency—Stage of Case at Disposition               | 139 |
|-----------|---|-----|
| Table 11f | Juvenile Dependency—Stage of Case at Disposition                | 141 |
| Table 12a | Probate, Mental Health, Appeals, Habeas Corpus Filings          | 143 |
| Table 12b | Probate, Mental Health, Appeals, Habeas Corpus Dispositions     | 145 |
| Table 12c | Probate—Method of Disposition                                   | 147 |
| Table 12d | Mental Health—Stage of Case at Disposition                      | 149 |
| Table 12e | Civil and Criminal Appeals—Stage of Case at Disposition         | 151 |
| Table 12f | Habeas Corpus Criminal—Stage of Case at Disposition             | 153 |
| Table 13a | Authorized Judicial Positions and Judicial Position Equivalents | 155 |
| Table 13b | Judicial Position Equivalents                                   | 157 |

#### INTRODUCTION

The Court Statistics Report (CSR) is published annually by the Judicial Council of California and the Administrative Office of the Courts (AOC). The CSR combines 10-year statewide summaries of superior court filings and dispositions with similar workload indicators for the California Supreme Court and Courts of Appeal. The appendixes to this report provide detailed information on filings and dispositions in the superior courts for the most recent fiscal year, 2010–2011.

The CSR is designed to fulfill the provisions of article VI, section 6 of the California Constitution, which requires the Judicial Council to survey the condition and business of the California courts.

The CSR is published on the California Courts website at <a href="http://www.courts.ca.gov/12941.htm#id7495">http://www.courts.ca.gov/12941.htm#id7495</a>.

#### **Snapshot of Court Caseload**

The Court Statistics Report contains essential information about the annual caseload of the California judicial branch, with a particular emphasis on the number and types of cases that are filed and disposed of in the courts. This information is submitted to the California Legislature and used in numerous judicial branch reports. As with any published data, the numbers in this report represent a snapshot of the most complete and reliable information available at the time of compilation.

To ensure that the statistics used for making policy decisions are as accurate as possible, courts may amend the data they submit to the AOC should new, more detailed or more complete information become available. For this reason, the data in this report may change slightly over time as courts revise their calculations and submit new caseload estimates.

#### **Variations in Data Totals**

Statewide trends in filings and dispositions may be influenced by a number of factors. For example, changes in the number of filings and dispositions may reflect shifting needs or behavior of residents of a court's service area as well as new policy emphases in the work of justice system partners. The following are some of the more common causes of statistical variations.

#### **Missing Data**

Statewide totals in the *CSR* may be influenced by missing data for certain courts. Typically, when courts do not report data to the AOC, it is because they have encountered difficulties generating automated reports from their case management systems. Filings data submitted by the courts tend to be more complete than disposition data. (See Appendix A for a list of courts that have not submitted data to the AOC for FY 2010–2011.)

#### **Incomplete Data**

The reporting of incomplete data typically occurs when courts transmit partial data totals for a particular case type because of the limits of their case management systems. It should be noted that incomplete data are more difficult to spot in the tables that follow, but in general they will cause downward shifts in the number of filings and dispositions. (Incomplete data for FY 2010–2011 are also detailed in Appendix A.)

#### **Variation in Local Business Practices**

Data reported in the *CSR* are compiled in a data warehouse, the Judicial Branch Statistical Information System (JBSIS). Because many different case management systems are used in the courts, data must be "mapped" from local systems into the standard categories used for reporting purposes. One essential function of JBSIS is to standardize the basic definitions of case types and case events across all courts in California. Another important aspect of JBSIS is its role in the extraction of court data through different transmission methods that include manual reports, web-based reports through the JBSIS Portal, and automated JBSIS reports. Through this process JBSIS contributes to the warehousing of this data in a structure that is comparable from one court to another.

Maintaining quality control over the data contained in the JBSIS data warehouse involves:

- Training court staff on the standards for the classification, entry, and reporting of data;
- Providing information to the courts for resolving technical questions associated with data definitions, processing, and aggregation;
- Developing and adopting a new case management system infrastructure in the courts; and
- Documenting and disseminating information related to changes in the ways that courts define or report data.

Although a growing number of courts now transmit their data electronically from the case management system to the AOC, there continue to be differences among superior 'courts' case processing and other business practices that reflect the histories of individual courts and the unique needs of the communities they serve. These differences may influence the ways in which superior courts report data to the AOC. On that basis, while the filings and disposition data reported by any one court are largely comparable to data from other courts, some local variations in the classification and reporting of cases still occur.

#### Changes to 2012 Court Statistics Report

The 2012 *Court Statistics Report* reflects several design improvements and organizational changes to make the document more user-friendly—primarily a more graphical presentation of the material and more accurate organization of the work of the branch by case type and subject matter. The electronic PDF version of the 2012 *CSR* also offers access to the raw data underlying many of the graphical charts by clicking the data icon:



The major organizational change in the 2012 *CSR* is to distinguish descriptive caseload indicators such as filings and dispositions, and basic standards and measures of judicial administration. These measures, such as time to disposition and caseload clearance rate, allow the courts to assess case-processing practices and ensure efficient allocation of resources. Engaging in an ongoing assessment of performance measurement furthers many of the branchwide strategic goals—such as access to justice, accountability, and quality of justice and service to the public—that are vital to the effective administration of justice in California.

#### **Judicial Administration Standards and Measures**

Government Code section 77001.5 (Sen. Bill 56 [Dunn]; Stats. 2006, ch. 390) requires the Judicial Council to adopt and annually report on "judicial administration standards and measures that promote the fair and efficient administration of justice, including, but not limited to, the following subjects: (1) providing equal access to courts and respectful treatment for all court participants; (2) case processing, including the efficient

use of judicial resources; and (3) general court administration." The judicial administration standards and measures included in the 2012 CSR further the branch's commitment to the goals and measures outlined in Government Code section 77001.5.

#### CalCourTools

CalCourTools is a set of judicial administration standards and measures linked to technical assistance available from the Administrative Office of the Courts (AOC). The CalCourTools program builds on the CourTools measures developed by the National Center for State Courts and endorsed by the Conference of Chief Justices and the Conference of State Court Administrators

#### Statistical Overview

This section contains summaries of filings and dispositions for the California Supreme Court, Courts of Appeal, and superior courts for fiscal year 2010–2011.

#### **Supreme Court**

- The Supreme Court issued 98 written opinions during the year.
- 10,145 matters were filed with the court, with 10,063 matters disposed of during the same period.
- The court received 4,999 petitions seeking review from a Court of Appeal decision in an appeal or an original writ proceeding and disposed of 4,989 such petitions.
  - 1,247 of these petitions for review arose from civil matters, and 3,752 from criminal matters.
  - The court disposed of 1,235 civil petitions and 3,754 criminal petitions.
- The court received 4,082 petitions seeking original writ relief and disposed of 4,040 of these matters.
  - Of the petitions seeking original writ relief, 507 arose out of civil matters and 3,575 arose out of criminal matters.
  - The court disposed of 530 civil and 3,510 criminal petitions.
- A total of 22 automatic appeals were filed with the court following a judgment of death, and the court disposed of 28 automatic appeals by written opinion.
- The court received 42 habeas corpus petitions related to automatic appeals and disposed of 29 such petitions.
- A total of 1,000 State Bar matters were filed with the court, and 977 such matters were disposed of during the year.
- The Supreme Court ordered 11 Court of Appeal opinions depublished in this fiscal year.

#### **Courts of Appeal**

- Contested matters for the Courts of Appeal totaled 23,021, and dispositions totaled 24,967.
- Contested matters included 13,950 records of appeal and 9,071 original proceedings.
- The 13,950 filings of records of appeal comprised 4,747 civil cases, 6,522 criminal cases, and 2,681 juvenile cases. The 9,071 filings of original proceedings included 2,122 civil, 6,533 criminal, and 416 juvenile cases.

- Filings of notices of appeal in the superior court totaled 15,946: 6,258 civil cases, 6,877 criminal cases, and 2,106 juvenile cases.
- Disposition of notices of appeal totaled 15,805 and included 6,153 civil, 6,927 criminal, and 2,725 juvenile cases.
  - Dispositions of notices of appeal by written opinion totaled 10,329: 3,117 civil cases, 5,444 criminal cases, and 1,768 juvenile cases.
  - Dispositions without written opinion totaled 3,509 cases: 1,457 civil, 1,192 criminal, and 860 juvenile.
  - Dispositions of notices of appeal with no record filed totaled 1,967 cases: 1,579 civil, 291 criminal, and 97 juvenile.
- Disposition of filings of original proceedings is composed of 2,181 civil, 6,549 criminal, and 432 juvenile cases.
  - Disposition of original proceedings decided with written opinion totaled 581 cases: 147 civil cases, 208 criminal cases, and 226 juvenile cases.
  - Disposition of original proceedings without written opinion totaled 8,581 cases: 2,034 civil, 6,341 criminal, and 206 juvenile.
- Of the cases disposed of by written opinion, 8,843 were affirmed, 969 were reversed, and 281 were dismissed.
- Of those cases affirmed by the Courts of Appeal, 6,869 received full affirmance, while 1,974 received affirmance with modification.
- Statewide, 9 percent of Court of Appeal majority opinions were published in this fiscal year.

#### **Superior Court**

Superior court case filings across all case categories totaled 9,425,508 cases, while dispositions numbered 8,595,440. Within these aggregate numbers, the following totals by major case category and case type were recorded:

*Civil Cases.* Civil filings totaled 1,085,189 and civil dispositions totaled 1,154,503, with a caseload clearance rate of 106% attained over all civil case types in this fiscal year.

- UNLIMITED: Civil unlimited filings totaled 204,178 cases, while civil unlimited dispositions numbered 197.822.
  - Method of disposition for civil unlimited cases: 141,061 cases disposed of before trial and 32,711 after trial.
  - Caseload clearance rate for civil unlimited cases: 97%.
  - Case processing time for civil unlimited cases was 70% within 12 months, 85% in 18 months, and 92% in 24 months.
- LIMITED: Civil limited filings totaled 688,434 cases, while civil limited dispositions numbered 754,487.
  - Method of disposition for civil limited trials: 578,280 cases were disposed of before trial and 46,645 after trial.
  - The caseload clearance rate for civil limited cases was 110%.

- Case processing time for civil limited was as follows: 86% in 12 months, 95% in 18 months, and 98% in 24 months.
- SMALL CLAIMS: Small claims filings reached a total of 192,577 cases, while small claims dispositions numbered 202,194.
  - Method of disposition for small claims cases: 76,006 cases were disposed of before trial and 107,590 after trial.
  - The caseload clearance rate for small claims cases was 105%.
  - Case processing time in small claims cases was as follows: 62% in 70 days, 74% in 90 days.

*Criminal Cases.* Criminal filings totaled 7,706,941 and criminal dispositions numbered 6,871,139, with a caseload clearance rate of 89% attained over all criminal case types in this fiscal year.

- FELONIES: Felony filings reached a total of 241,069 cases, while felony dispositions numbered 228,871.
  - Method of disposition: 222,304 felony cases were disposed of before trial and 6,567 after
  - Caseload clearance rate for felony cases was 95%.
  - Case processing time in felony cases resulting in bindovers or certified pleas: 46% in 30 days, 56% in 45 days, 72% in 90 days—with 87% of all felonies disposed of in less than 12 months.
- MISDEMEANORS: Misdemeanor filings reached a total of 1,259,257 cases, while misdemeanor dispositions numbered 974,895.
  - Method of disposition: 917,725 misdemeanor cases were disposed of before trial and 57.170 after trial.
  - Caseload clearance rate for misdemeanor cases ranged from 71% for traffic misdemeanors to 87% for nontraffic misdemeanors.
  - Case processing time for misdemeanors: 63% in 30 days, 79% in 90 days, and 83% in 120 days.
- INFRACTIONS: Infraction filings reached a total of 6,206,615 cases, while infraction dispositions numbered 5,667,373.
  - Method of disposition: 5,266,416 infraction cases were disposed of before trial and 400,957 after trial.
  - The caseload clearance rate for infraction cases ranged from 89% for nontraffic infractions to 91% for traffic infractions.

**Family Law.** Family law filings totaled 446,927, and family law dispositions numbered 411,254, with a caseload clearance rate of 92% attained over all family law case types in this fiscal year.

- FAMILY LAW (MARITAL): Family law (marital) filings reached a total of 154,279 cases, while this type of family law dispositions numbered 150,740.
  - Method of disposition: 149,462 family law (marital) cases were disposed of before trial and 1,281 after trial.
  - The caseload clearance rate for family law (marital) cases was 98%.
- FAMILY LAW PETITIONS: Family law petition filings reached a total of 292,648 cases, while this type of family law dispositions numbered 260,514.

- Method of disposition: 259,726 family law petition cases were disposed of before trial and 788 after trial.
- The caseload clearance rate for family law petition cases was 89%.

Juvenile Law. Juvenile filings totaled 112,234, and juvenile dispositions numbered 96,929.

- JUVENILE DELINQUENCY: Juvenile delinquency filings reached a total of 73,231 cases, while juvenile delinquency dispositions numbered 63,926.
  - Method of disposition: 10,439 juvenile delinquency cases were disposed of before hearing and 53,487 after hearing.
  - The caseload clearance rate for juvenile delinquency cases ranged from 84% for original hearings to 94% for subsequent hearings, with an average of 87% for this case type.
- JUVENILE DEPENDENCY: Juvenile dependency filings reached a total of 39,003 cases, while juvenile dependency dispositions numbered 33,003.
  - Method of disposition: 6,446 juvenile dependency cases were disposed of before hearing and 26,557 after hearing.
  - The caseload clearance rate for juvenile dependency cases ranged from 93% for original hearings to 37% for subsequent hearings, with an average of 85% for this case type.

#### Probate and Mental Health Cases.

- PROBATE: Probate (estate, guardianship, and conservatorship) filings reached a total of 42,453 cases, while probate dispositions numbered 33,631.
  - Method of disposition: 15,560 probate cases were disposed of before hearing and 18,072 after hearing.
  - The caseload clearance rate for all types of probate cases was 79%.
- MENTAL HEALTH: Mental health filings reached a total of 17,852 cases, while mental health dispositions numbered 15,664.
  - Method of disposition: 4,518 mental health cases were disposed of before hearing and 11,146 after hearing.
  - The caseload clearance rate for all types of mental health cases was 88%.

#### Trials, By Type of Proceeding

- JURY TRIALS: A total of 10,110 jury trials were recorded across all case types. Jury trials held in the superior courts in fiscal year 2010–2011 included 5,685 felony, 2,958 misdemeanor, 1,204 civil unlimited, 228 civil limited, and 35 probate and mental health cases.
- ALL COURT TRIALS: A total of 557,448 court trials were recorded across all the case types detailed above (excluding small claims). These included 882 felony, 455,169 misdemeanor and infractions, 25,797 civil unlimited, 46,417 civil limited, and 29,183 probate and mental health cases.
- SMALL CLAIMS TRIALS: A total of 107,590 small claims court trials were recorded, which may be
  distinguished from criminal and civil court trials for their tendency to be resolved in a single hearing.

#### Trial Court Workload and Judicial Resources

- Authorized judicial positions in the California courts in fiscal year 2010–2011 totaled 2,022: 1,662 judges and 360 subordinate judicial officers.
- The judicial position equivalent (JPE) total for the year was 2,121, while the assessed number of judges needed (AJN) was 2,286.

#### The California Court System

California's court system serves a population of more than 38 million people—about 12.5 percent of the total U.S. population—and processed almost 9.5 million cases in fiscal year 2010–2011. The judicial branch budget of \$3.1 billion represents about 2.1 percent of the California state budget and makes possible the case-processing activity detailed above while also providing the basis of support for approximately 2,000 judicial officers and 19,000 court employees statewide.

The vast majority of cases in the California courts begin in one of the 58 superior, or trial, courts, which reside in each of the state's 58 counties. With more than 500 court buildings throughout the state, these courts hear both civil and criminal cases as well as family, probate, mental health, and juvenile cases. The equivalent of more than 2,000 judicial positions statewide address the full range of cases heard each year by the superior courts, as reflected in the sheer number of case filings and dispositions reported here. The superior courts report summaries of their case filing counts to the AOC, and the CSR reports those figures here in aggregate form.

The next level of court authority within the state's judicial branch resides with the Courts of Appeal. Most of the cases that come before the Courts of Appeal involve the review of a superior court decision that is being contested by a party to the case. The Legislature has divided the state geographically into six appellate districts, each containing a Court of Appeal. Currently, 105 appellate justices preside in nine locations in the state to hear matters brought for review. Totals of Court of Appeal case filings are forwarded to the AOC; these are summarized in the tables that follow.

The Supreme Court sits at the apex of the state's judicial system, and has discretion to review decisions of the Courts of Appeal in order to settle important questions of law and resolve conflicts among the courts of appeal. Although the Supreme Court generally has considerable discretion in determining in which cases to grant review, it must review the appeal in any case in which a trial court has imposed the death penalty. The Supreme Court sends the AOC its annual case filing figures, which are reported here in summary form.

#### Terminology and Rules for Counting Filings

Technical definitions of most terms used in this *CSR* can be found in the appendixes. Some core definitions are presented here in more detail.

#### **Appellate Courts**

APPEAL. An *appeal* is a proceeding undertaken to have a decision of a lower trial court reviewed by a court with appellate authority over the matter. (Certain limited matters are reviewed by the appellate department of the superior court courts.) A *notice of appeal* is a written notification filed in the superior court to initiate the appeal of a judgment to the Court of Appeal. The Courts of Appeal have appellate jurisdiction in all trial court matters, except when a judgment of death is entered, in which case the Supreme Court has appellate jurisdiction. If the matter is appealable, the court must hear the appeal. A *fully briefed* appeal is one in which

all briefs have been filed with the court. *Dismissal* of an appeal involves the termination of a case for reasons other than its merit. An appeal that is awaiting a final decision is said to be *pending*. **Each notice of appeal is counted as one new filing**.

PETITION FOR REVIEW. A *petition for review* is filed in the California Supreme Court to ask that court to exercise its discretion to review a decision issued by a Court of Appeal in an appeal or an original proceeding. The Supreme Court has a total of 90 days to consider a petition for review, after which it loses jurisdiction. If a petition for review is granted by the Supreme Court then full briefing occurs on the case; if a petition is denied then the judgment of the lower court becomes final as to the case.

AUTOMATIC APPEAL. An *automatic appeal* is the appeal following a judgment of death in the trial court. This type of appeal is unique because it moves directly from a superior court to the Supreme Court without first being reviewed by a Court of Appeal. Like other types of appeals, is fully briefed before being heard. **An automatic appeal is counted as one new filing**.

ORIGINAL PROCEEDING. An *original proceeding* is an action that may be filed and heard for the first time in an appellate court. This action is not an appeal; rather, it is ordinarily a petition for a writ. Examples of original proceedings include a writ of mandamus, which instructs a lower court to perform mandatory duties correctly; a writ of prohibition, or an order that forbids certain actions; and a writ of habeas corpus, which is described below. **Each original proceeding is counted as one new filing.** 

PETITION FOR A WRIT OF HABEAS CORPUS. A petition for the issuance of *a writ of habeas corpus* is typically filed to contest the legality of a party's imprisonment or conditions of confinement. **Each habeas corpus petition is counted as one new filing.** 

WRITTEN OPINION. A *written opinion* is a document issued by an appellate court explaining the terms and reasoning in its disposition of a case. The written opinion includes a statement of the legal facts in the case, relevant points of law, and the court's analysis and rationale for its decision. In addition to the written majority opinion in a case, concurring and dissenting opinions also may be filed in each case. **For each case, only the majority opinion is counted as a written opinion in these tables.** 

DISPOSITIONS. The appellate court may dispose of a case by affirming or reversing the action of the lower court, or it may send the case back to the lower court for further proceedings if appropriate.

RECORD OF APPEAL. A record of appeal is the compilation of documents and transcripts associated with a given superior court case under review by an appellate court. The record is a component of a new appellate case and as such is not counted separately from the initial appeal.

REVERSAL OF CASE DECISION. A reversal is the overturning of a lower court's decision by an appellate court.

#### **Superior Courts**

FILING. In the most general sense, a *filing* is the initiation of a legal action with the court through a carefully prescribed legal procedure.

**How Filings Are Counted.** The procedure used to count filings for this report follows a set of rules consistent with national standards for statistical reporting. These rules differ according to case type:

• Each filing in a *civil* case pertains to the complaint or petition that has been submitted to the court for action. A given civil complaint may name one or more individuals or groups as its object. However,

regardless of the number of parties named in a case, each civil case is reported as one filing or one disposition.

- Each filing in a criminal case is associated with a single defendant against whom criminal charges
  have been filed. Multiple criminal charges may occur in a case where different charges have been
  brought against the same defendant, but only the single most severe charge against a defendant in a
  given case is counted as a new criminal filing. When multiple defendants are charged with a crime,
  multiple filings are respectively reported.
- Each filing in a juvenile case pertains to a minor who is the subject of a petition made to the court for adjudication. A minor may have an initial filing that brought him or her to the attention of the court, and subsequent filings if new petitions or charges are filed over time. This practice continues until termination of the dependency or delinquency jurisdiction by the court or when the minor has reached the legal definition of adulthood. In a single case involving multiple minors, each minor is counted as a separate filing.

DISPOSITION. In a general sense, a *disposition* may be described as a final settlement or determination in a case. A disposition may occur either before or after a civil or criminal case has been scheduled for trial. A final judgment, a dismissal of a case, and the sentencing of a criminal defendant are all examples of dispositions. In certain case types, however, a disposition may merely signal the beginning of the court's authority over a case. For example, after the petition to appoint a conservator is disposed of in conservatorship cases, the court assumes control over that case. Rules for counting and reporting dispositions mirror those for filings, although a case filed in one year may be disposed of by the court in a subsequent year.

#### California Judicial Branch: Structure and Duties

#### **The Courts**

#### CALIFORNIA SUPREME COURT

#### www.courts.ca.gov/supremecourt.htm

- Has discretionary authority to review decisions of the Courts of Appeal; jurisdiction to review original
  petitions for writ relief; direct responsibility for automatic appeals after death penalty judgments
- Hears oral arguments in San Francisco, Los Angeles, and Sacramento

#### **COURTS OF APPEAL**

#### www.courts.ca.gov/courtsofappeal.htm

- Review the majority of appealable orders or judgments from the superior courts; jurisdiction to review original petitions for writ relief
- Six districts, 19 divisions, 9 court locations

#### SUPERIOR COURTS

#### www.courts.ca.gov/superiorcourts.htm

- Have trial jurisdiction over all criminal and civil cases filed in their respective counties; guided by state
  and local laws that define crimes and specify punishments, as well as defining civil duties and
  liabilities
- A total of 58 courts—one for each California county—each operating in 1 to 55 branches depending on county population, total local caseload, and other factors

#### **Branch and Administration Policy**

JUDICIAL COUNCIL OF CALIFORNIA

www.courts.ca.gov/policyadmin-jc.htm

The constitutionally created policymaking body of the California courts

ADMINISTRATIVE OFFICE OF THE COURTS (AOC)

www.courts.ca.gov/policyadmin-aoc.htm

The staff agency to the Judicial Council

#### **Branch Agencies**

COMMISSION ON JUDICIAL APPOINTMENTS

www.courts.ca.gov/5367.htm

Confirms gubernatorial appointments to the Supreme Court and appellate courts

#### COMMISSION ON JUDICIAL PERFORMANCE

http://cjp.ca.gov

Responsible for maintaining statewide standards for administration of justice and empowered with disciplinary authority to effect the censure, removal, retirement, or private admonishment of judges and commissioners Decisions subject to review by the California Supreme Court

#### HABEAS CORPUS RESOURCE CENTER

www.courts.ca.gov/5361.htm

Handles state and federal habeas corpus proceedings; provides training and support for private attorneys who take these cases

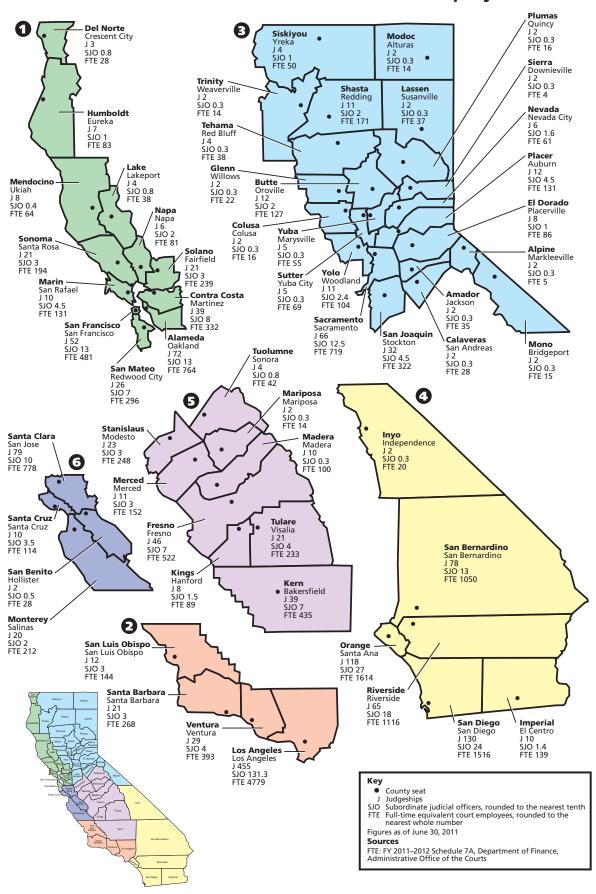
#### Related

STATE BAR OF CALIFORNIA

www.calbar.ca.gov

Serves the Supreme Court in administrative and disciplinary matters related to attorneys

## **California Judicial Officers and Court Employees**















Supreme Court Justices 7 FTE 140 Superior Courts Authorized judges 1,662 Authorized SJOs 360 Total FTEs 18,870

# Supreme Court



#### **Total Filings and Dispositions**

|              | FY02  | FY03  | FY04  | FY05  | FY06  | FY07  | FY08   | FY09  | FY10  | FY11   |
|--------------|-------|-------|-------|-------|-------|-------|--------|-------|-------|--------|
| Filings      | 8,917 | 8,862 | 8,564 | 8,990 | 9,261 | 8,988 | 10,521 | 9,274 | 9,562 | 10,145 |
| Dispositions | 8,802 | 8,652 | 8,565 | 8,535 | 9,878 | 9,247 | 10,440 | 9,513 | 9,439 | 10,063 |

Figure 1: Total Filings

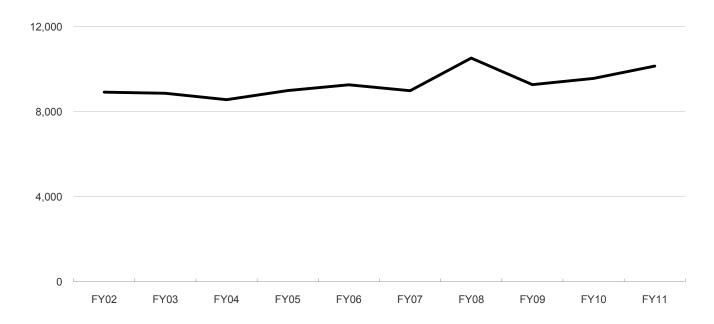
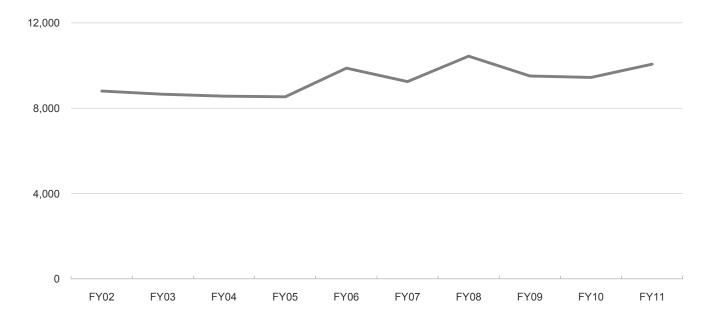


Figure 2: Total Dispositions



Fiscal Years 2001-02 through 2010-11

Figure 3: Petitions for Review 1

FY11

#### Filings Dispositions

0

FY02

Figure 4: Original Proceedings <sup>2</sup>

6,000 4.500 3.000 1.500 FY02 FY05 FY08 FY11

5,000 4.000 3,000 2,000 1,000

Figure 5: Automatic Appeals (Death Penalty Cases)

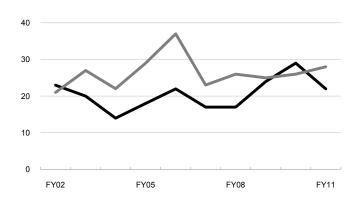


Figure 6: Habeas Corpus Related To Automatic Appeals <sup>3</sup>

FY08

FY05

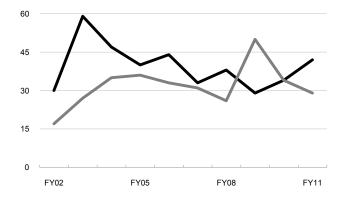
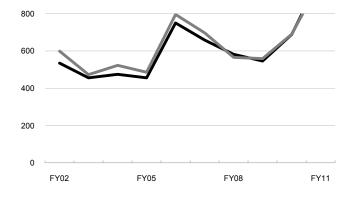


Figure 7: State Bar Matters 4



#### Notes:

- 1 Petitions seeking review following Court of Appeal decision in appeals and writs. Detailed breakout is shown in Figures 8-10c.
- 2 Original petitions for writs filed directly in the Supreme Court. Detailed breakout is shown in Figures 11-13b.
- 3 Includes petitions filed both before the court has issued an opinion in the related automatic appeal and after affirmance.
- 4 Filings include State Bar Court recommendations for disciplinary action, reports of criminal convictions of attorneys, motions for the admissions of attorneys, requests for rule proposals, and other administrative matters relating to the State Bar.

# Filings and Dispositions: Summary Fiscal Years 2001–02 through 2010–11

| Filings     |        |                   |                                    |               |             |           |
|-------------|--------|-------------------|------------------------------------|---------------|-------------|-----------|
|             |        |                   | Habeas Corpus related to automatic | Petitions for | Original    | State Bar |
| Fiscal year | Total  | Automatic appeals | appeals                            | review        | proceedings | matters   |
|             | (A)    | (B)               | (C)                                | (D)           | (E)         | (F)       |
| FY11        | 10,145 | 22                | 42                                 | 4,999         | 4,082       | 1,000     |
| FY10        | 9,562  | 29                | 34                                 | 5,131         | 3,680       | 688       |
| FY09        | 9,274  | 24                | 29                                 | 5,151         | 3,524       | 546       |
| FY08        | 10,521 | 17                | 38                                 | 5,903         | 3,981       | 582       |
| FY07        | 8,988  | 17                | 33                                 | 5,108         | 3,172       | 658       |
| FY06        | 9,261  | 22                | 44                                 | 5,397         | 3,048       | 750       |
| FY05        | 8,990  | 18                | 40                                 | 5,410         | 3,066       | 456       |
| FY04        | 8,564  | 14                | 47                                 | 4,997         | 3,031       | 475       |
| FY03        | 8,862  | 20                | 59                                 | 5,253         | 3,074       | 456       |
| FY02        | 8,917  | 23                | 30                                 | 5,255         | 3,074       | 535       |

| Dispositions |        |                   |                      |               |             |           |  |  |  |
|--------------|--------|-------------------|----------------------|---------------|-------------|-----------|--|--|--|
|              |        |                   | Habeas Corpus        |               |             |           |  |  |  |
|              |        |                   | related to automatic | Petitions for | Original    | State Bar |  |  |  |
| Fiscal year  | Total  | Automatic appeals | appeals              | review        | proceedings | matters   |  |  |  |
|              | (A)    | (B)               | (C)                  | (D)           | (E)         | (F)       |  |  |  |
| FY11         | 10,063 | 28                | 29                   | 4,989         | 4,040       | 977       |  |  |  |
| FY10         | 9,439  | 26                | 34                   | 5,141         | 3,548       | 690       |  |  |  |
| FY09         | 9,513  | 25                | 50                   | 5,205         | 3,674       | 559       |  |  |  |
| FY08         | 10,440 | 26                | 26                   | 5,989         | 3,833       | 566       |  |  |  |
| FY07         | 9,247  | 23                | 31                   | 4,930         | 3,566       | 697       |  |  |  |
| FY06         | 9,878  | 37                | 33                   | 5,591         | 3,422       | 795       |  |  |  |
| FY05         | 8,535  | 29                | 36                   | 5,135         | 2,849       | 486       |  |  |  |
| FY04         | 8,565  | 22                | 35                   | 5,149         | 2,836       | 523       |  |  |  |
| FY03         | 8,652  | 27                | 27                   | 5,260         | 2,865       | 473       |  |  |  |
| FY02         | 8,802  | 21                | 17                   | 5,446         | 2,719       | 599       |  |  |  |

| Caseload Clearance |       |                   |                      |               |             |           |  |  |  |
|--------------------|-------|-------------------|----------------------|---------------|-------------|-----------|--|--|--|
|                    |       |                   | Habeas Corpus        |               |             |           |  |  |  |
|                    |       |                   | related to automatic | Petitions for | Original    | State Bar |  |  |  |
| Fiscal year        | Total | Automatic appeals | appeals              | review        | proceedings | matters   |  |  |  |
|                    | (A)   | (B)               | (C)                  | (D)           | (E)         | (F)       |  |  |  |
| FY11               | 99%   | 127%              | 69%                  | 100%          | 99%         | 98%       |  |  |  |
| FY10               | 99%   | 90%               | 100%                 | 100%          | 96%         | 100%      |  |  |  |
| FY09               | 103%  | 104%              | 172%                 | 101%          | 104%        | 102%      |  |  |  |
| FY08               | 99%   | 153%              | 68%                  | 101%          | 96%         | 97%       |  |  |  |
| FY07               | 103%  | 135%              | 94%                  | 97%           | 112%        | 106%      |  |  |  |
| FY06               | 107%  | 168%              | 75%                  | 104%          | 112%        | 106%      |  |  |  |
| FY05               | 95%   | 161%              | 90%                  | 95%           | 93%         | 107%      |  |  |  |
| FY04               | 100%  | 157%              | 74%                  | 103%          | 94%         | 110%      |  |  |  |
| FY03               | 98%   | 135%              | 46%                  | 100%          | 93%         | 104%      |  |  |  |
| FY02               | 99%   | 91%               | 57%                  | 104%          | 88%         | 112%      |  |  |  |

#### Column Key:

- (A) Sum of B through F.
- (B) Death penalty cases.
- (C) Includes petitions filed both before the court has issued an opinion in the related automatic appeal and after affirmance.
- (D) Petitions seeking review following Court of Appeal decision in appeals and writs. Detailed breakout is shown in Figures 8-10c.
- (E) Original petitions for writs filed directly in the Supreme Court. Detailed breakout is shown in Figures 11-13b.
- (*F*) Filings include State Bar Court recommendations for disciplinary action, reports of criminal convictions of attorneys, motions for the admissions of attorneys, request for rule proposals, and other administrative matters relating to the State Bar. Detailed breakout is shown in Table 2.

# Fiscal Years 2001-02 through 2010-11

Figure 8: Total Petitions for Review

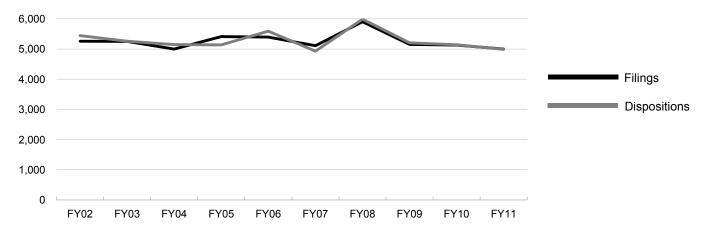


Figure 9: Civil Total

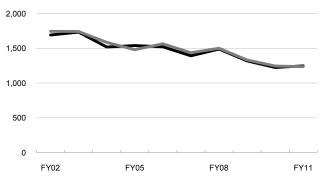


Figure 9a: Civil Appeals 1

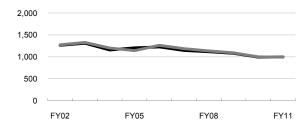
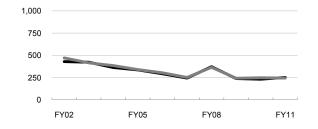


Figure 9b: Civil Writs <sup>2</sup>



#### Notes:

- 1 Petitions for review from decisions in civil appeals
- 2 Petitions for review arising from civil original writs filed in the Courts of Appeal
- 3 Petitions for review from decisions in criminal appeals
- 4 Petitions for review arising from habes corpus petitions filed in the Courts of Appeal
- 5 Petitions for review arising from original criminal writs filed in the Courts of Appeal other than a petition for writ of habeas corpus.

#### Figure 10: Criminal Total

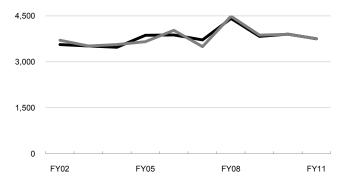


Figure 10a: Criminal Appeals 3

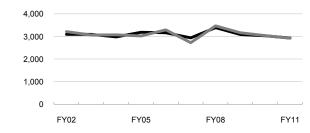


Figure 10b: Criminal Habeas Corpus 4

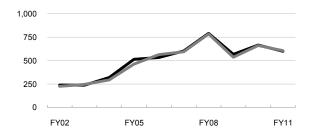
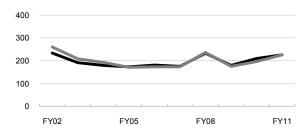


Figure 10c: Criminal - Other Writs 5



**Supreme Court** 

| Filings     |       |       |         |       |          |         |               |             |
|-------------|-------|-------|---------|-------|----------|---------|---------------|-------------|
|             | Grand |       | Civil   |       | Criminal |         |               |             |
| Fiscal year | total | Total | Appeals | Writs | Total    | Appeals | Habeas Corpus | Other Writs |
|             | (A)   | (B)   | (C)     | (D)   | (E)      | (F)     | (G)           | (H)         |
| FY11        | 4,999 | 1,247 | 996     | 251   | 3,752    | 2,929   | 598           | 225         |
| FY10        | 5,131 | 1,225 | 994     | 231   | 3,906    | 3,031   | 666           | 209         |
| FY09        | 5,151 | 1,320 | 1,081   | 239   | 3,831    | 3,086   | 566           | 179         |
| FY08        | 5,903 | 1,488 | 1,118   | 370   | 4,415    | 3,393   | 790           | 232         |
| FY07        | 5,108 | 1,392 | 1,148   | 244   | 3,716    | 2,939   | 602           | 175         |
| FY06        | 5,397 | 1,520 | 1,228   | 292   | 3,877    | 3,163   | 533           | 181         |
| FY05        | 5,410 | 1,540 | 1,206   | 334   | 3,870    | 3,183   | 514           | 173         |
| FY04        | 4,997 | 1,519 | 1,157   | 362   | 3,478    | 2,980   | 319           | 179         |
| FY03        | 5,253 | 1,732 | 1,311   | 421   | 3,521    | 3,093   | 237           | 191         |
| FY02        | 5,255 | 1,691 | 1,263   | 428   | 3,564    | 3,093   | 238           | 233         |

| Dispositions |       |       |         |       |       |         |               |             |
|--------------|-------|-------|---------|-------|-------|---------|---------------|-------------|
|              | Grand |       | Civil   |       |       | C       | riminal       |             |
| Fiscal year  | total | Total | Appeals | Writs | Total | Appeals | Habeas Corpus | Other Writs |
|              | (A)   | (B)   | (C)     | (D)   | (E)   | (F)     | (G)           | (H)         |
| FY11         | 4,989 | 1,235 | 992     | 243   | 3,754 | 2,921   | 607           | 226         |
| FY10         | 5,141 | 1,244 | 998     | 246   | 3,897 | 3,040   | 661           | 196         |
| FY09         | 5,205 | 1,332 | 1,091   | 241   | 3,873 | 3,162   | 536           | 175         |
| FY08         | 5,989 | 1,500 | 1,135   | 365   | 4,489 | 3,469   | 784           | 236         |
| FY07         | 4,930 | 1,436 | 1,186   | 250   | 3,494 | 2,726   | 595           | 173         |
| FY06         | 5,591 | 1,565 | 1,263   | 302   | 4,026 | 3,290   | 563           | 173         |
| FY05         | 5,135 | 1,480 | 1,142   | 338   | 3,655 | 3,021   | 463           | 171         |
| FY04         | 5,149 | 1,586 | 1,202   | 384   | 3,563 | 3,076   | 294           | 193         |
| FY03         | 5,260 | 1,743 | 1,329   | 414   | 3,517 | 3,063   | 246           | 208         |
| FY02         | 5,446 | 1,745 | 1,274   | 471   | 3,701 | 3,216   | 225           | 260         |

#### Column Key:

- (A) B + E.
- (B) C + D.
- (C) Cases in which the Court of Appeal case was a civil appeal.
- (D) Cases in which the Court of Appeal case was a civil original proceeding.
- (E) F + G + H
- (F) Cases in which the Court of Appeal case was a criminal appeal.
- (G) Cases in which the Court of Appeal case was a petition for writ of habeas corpus.
- (H) Cases in which the Court of Appeal case was a criminal original proceeding other than a petition for writ of habeas corpus.

#### **Summary of Actions on Petitions for Review** Fiscal Year 2010-11

| ı | Granted | Granted and held | Granted and transferred | Denied | Per |
|---|---------|------------------|-------------------------|--------|-----|
|   | (C)     | (D)              | (F)                     | (F)    |     |

Actions taken on petitions for review

|  | Disposed | Total | Granted | Granted and held | Granted and transferred | Denied | Percentage granted |
|--|----------|-------|---------|------------------|-------------------------|--------|--------------------|
|  | (A)      | (B)   | (C)     | (D)              | (E)                     | (F)    | (G)                |
| Total                                    | 4,989    | 4,945 | 71      | 69               | 36                      | 4,769  | 4%                 |
|  |          |       |         |                  |                         |        |                    |
| Total civil                              | 1,235    | 1,203 | 25      | 24               | 7                       | 1,147  | 5%                 |
| Civil appeals                            | 992      | 977   | 24      | 22               | 3                       | 928    | 5%                 |
| Civil writs                              | 243      | 226   | 1       | 2                | 4                       | 219    | 3%                 |
|  |          |       |         |                  |                         |        |                    |
| Total criminal                           | 3,754    | 3,742 | 46      | 45               | 29                      | 3,622  | 3%                 |
| Criminal appeals                         | 2,921    | 2,952 | 40      | 39               | 13                      | 2,860  | 3%                 |
| Criminal writs (excluding habeas corpus) | 226      | 205   | 3       | 2                | 9                       | 191    | 7%                 |
| Habeas Corpus                            | 607      | 585   | 3       | 4                | 7                       | 571    | 2%                 |

#### Column Key:

- Sum of C through F. (Administrative dispositions are not included in this table.) (B)
- (C+D+E)/B(G)

Figures 11–13b

Figure 11: Total Original Proceedings

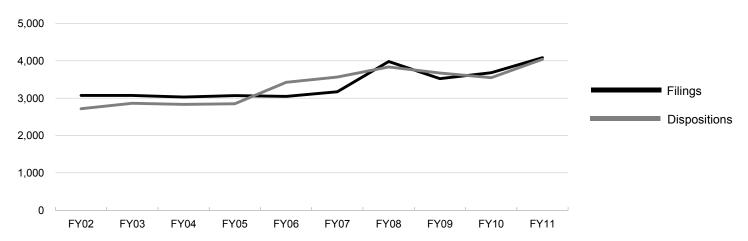


Figure 12: Civil Total <sup>1</sup>

600

500

400

200

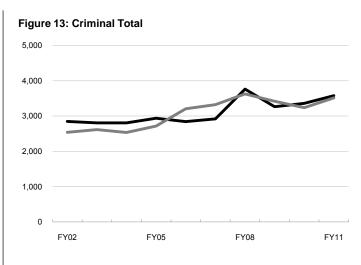
100

FY02

FY05

FY08

FY11



4,000
3,000
2,000

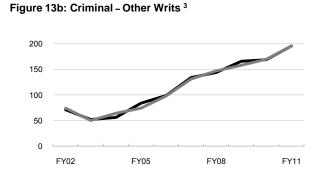
1,000

FY02

FY05

FY08

FY11



#### Notes:

- 1 Includes original writ petitions, questions of state law referred by the federal courts, accusations against attorneys, and petitions pertaining to Commission on Judicial Performance proceedings.
- 2 Petitions for writs of habeas corpus filed in the Supreme Court's original jurisdiction, not including filings related to automatic appeals.
- 3 Primarily petitions for writ of mandate and/or prohibition.

| Filings     |       |       |       |       |       |               |             |  |  |
|-------------|-------|-------|-------|-------|-------|---------------|-------------|--|--|
|             | Grand |       | Civil |       |       | Criminal      |             |  |  |
| Fiscal year | total | Total | PUC   | Other | Total | Habeas Corpus | Other Writs |  |  |
|             | (A)   | (B)   | (C)   | (D)   | (E)   | (F)           | (G)         |  |  |
| FY11        | 4,082 | 507   | 2     | 505   | 3,575 | 3,379         | 196         |  |  |
| FY10        | 3,680 | 323   | 3     | 320   | 3,357 | 3,188         | 169         |  |  |
| FY09        | 3,524 | 262   | 0     | 262   | 3,262 | 3,096         | 166         |  |  |
| FY08        | 3,981 | 221   | 0     | 221   | 3,760 | 3,616         | 144         |  |  |
| FY07        | 3,172 | 256   | 4     | 252   | 2,916 | 2,782         | 134         |  |  |
| FY06        | 3,050 | 211   | 4     | 207   | 2,839 | 2,740         | 99          |  |  |
| FY05        | 3,068 | 133   | 2     | 131   | 2,935 | 2,851         | 84          |  |  |
| FY04        | 3,031 | 227   | 8     | 219   | 2,804 | 2,748         | 56          |  |  |
| FY03        | 3,074 | 270   | 5     | 265   | 2,804 | 2,752         | 52          |  |  |
| FY02        | 3,074 | 228   | 10    | 218   | 2,846 | 2,775         | 71          |  |  |

| Dispositions |       |       |       |       |       |               |             |  |  |
|--------------|-------|-------|-------|-------|-------|---------------|-------------|--|--|
|              | Grand |       | Civil |       |       | Criminal      |             |  |  |
| Fiscal year  | total | Total | PUC   | Other | Total | Habeas Corpus | Other Writs |  |  |
|              | (A)   | (B)   | (C)   | (D)   | (E)   | (F)           | (G)         |  |  |
| FY11         | 4,040 | 530   | 3     | 527   | 3,510 | 3,314         | 196         |  |  |
| FY10         | 3,548 | 314   | 2     | 312   | 3,234 | 3,064         | 170         |  |  |
| FY09         | 3,674 | 258   | 3     | 255   | 3,416 | 3,258         | 158         |  |  |
| FY08         | 3,833 | 210   | 1     | 209   | 3,623 | 3,476         | 147         |  |  |
| FY07         | 3,566 | 247   | 3     | 244   | 3,319 | 3,188         | 131         |  |  |
| FY06         | 3,424 | 221   | 4     | 217   | 3,203 | 3,105         | 98          |  |  |
| FY05         | 2,851 | 138   | 4     | 134   | 2,713 | 2,639         | 74          |  |  |
| FY04         | 2,836 | 302   | 10    | 292   | 2,534 | 2,470         | 64          |  |  |
| FY03         | 2,865 | 249   | 4     | 245   | 2,616 | 2,566         | 50          |  |  |
| FY02         | 2,719 | 180   | 10    | 170   | 2,539 | 2,465         | 74          |  |  |

#### Column Key:

- (A) B + E.
- (B) C + D.
- (C) Petitions for review of Public Utility Commission matters originally filed in the Court of Appeal are reflected in Figure 9b.
- (D) Includes original writ petitions, questions of state law referred by the federal courts, accusations against attorneys, and petitions pertaining to Commission on Judicial Performance proceedings.
- (E) F + G.
- (F) Petitions for writs of habeas corpus filed in the Supreme Court's original jurisdiction, not including filings related to automatic appeals.
- (G) Primarily petitions for writ of mandate and/or prohibition.

Figure 14: Total State Bar Matters Filed <sup>1</sup>

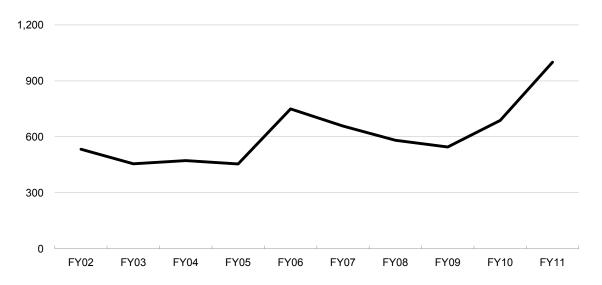


Table 2: Types of State Bar Matters Filed

| Fiscal Year | Total | Admission | Discipline | Other | Reinstatement | Resignation | Rule<br>Proposal |
|-------------|-------|-----------|------------|-------|---------------|-------------|------------------|
| FY11        | 1,000 | 0         | 571        | 4     | 3             | 422         | 0                |
| FY10        | 688   | 2         | 408        | 3     | 5             | 268         | 2                |
| FY09        | 546   | 6         | 230        | 11    | 10            | 286         | 3                |
| FY08        | 582   | 3         | 223        | 7     | 4             | 339         | 6                |
| FY07        | 658   | 3         | 203        | 8     | 1             | 441         | 2                |
| FY06        | 750   | 1         | 226        | 1     | 4             | 516         | 2                |
| FY05        | 455   | 3         | 278        | 4     | 7             | 161         | 2                |
| FY04        | 473   | 4         | 274        | 4     | 8             | 182         | 1                |
| FY03        | 456   | 0         | 265        | 4     | 5             | 182         | 0                |
| FY02        | 534   | 2         | 311        | 1     | 5             | 213         | 2                |

#### Note:

<sup>1</sup> Filings include State Bar Court recommendations for disciplinary action, reports of criminal convictions of attorneys, motions for the admission of attorneys, requests for rule proposals, and other administrative matters relating to the State Bar.

Figure 15: Written Opinions

200

150

50

FY02

FY05

FY08

FY11

4,000
2,000

1,000

FY02

FY05

FY08

FY11

Granted

400

300

200

100

FY02

FY05

FY08

FY11

Figure 17: Petitions for Review <sup>1</sup>

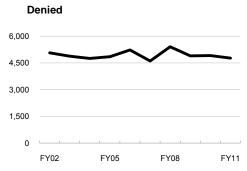


Figure 18: Petitions for Review 1

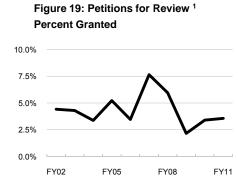


Figure 20: Rehearings – Granted

4

3

2

1

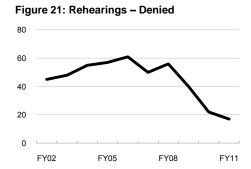
0

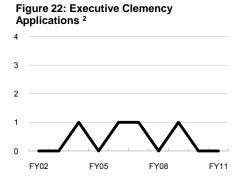
FY02

FY05

FY08

FY11





#### Notes:

- 1 The Supreme Court's exercise of its discretion to grant or deny petitions for review constitutes a significant part of its workload.
- 2 See Cal. Const., art. V, § 8.

|             |                      |             | Pe                   | etitions for review         |                        | Original proceedings         |                       |   |                    |
|-------------|----------------------|-------------|----------------------|-----------------------------|------------------------|------------------------------|-----------------------|---|--------------------|
| Fiscal year | Written opinions (A) | Granted (B) | Granted and held (C) | Granted and transferred (D) | Denied<br>( <i>E</i> ) | Percentage<br>granted<br>(F) | Total<br>( <i>G</i> ) | Alternative writs or orders to show cause (H) | Other dispositions |
| FY11        | 98                   | 71          | 69                   | 36                          | 4769                   | 4%                           | 4027                  | 5   | 4022               |
| FY10        | 96                   | 86          | 44                   | 43                          | 4911                   | 3%                           | 3538                  | 4   | 3534               |
| FY09        | 116                  | 39          | 33                   | 36                          | 4896                   | 2%                           | 3681                  | 20  | 3661               |
| FY08        | 116                  | 82          | 210                  | 51                          | 5406                   | 6%                           | 3827                  | 11  | 3816               |
| FY07        | 113                  | 92          | 252                  | 38                          | 4609                   | 8%                           | 3563                  | 11  | 3552               |
| FY06        | 125                  | 85          | 60                   | 42                          | 5226                   | 3%                           | 3427                  | 13  | 3414               |
| FY05        | 125                  | 101         | 133                  | 33                          | 4847                   | 5%                           | 2846                  | 9   | 2837               |
| FY04        | 108                  | 95          | 48                   | 23                          | 4750                   | 3%                           | 2833                  | 7   | 2826               |
| FY03        | 123                  | 118         | 66                   | 35                          | 4878                   | 4%                           | 2866                  | 17  | 2849               |
| FY02        | 101                  | 136         | 74                   | 24                          | 5064                   | 4%                           | 2721                  | 18  | 2703               |

#### Column Key:

- (F) (B + C + D) / (B + C + D + E).
- (I) Original proceedings disposed of without an alternative writ or order to show cause, e.g., denials and administrative transfers to the Court of Appeal.

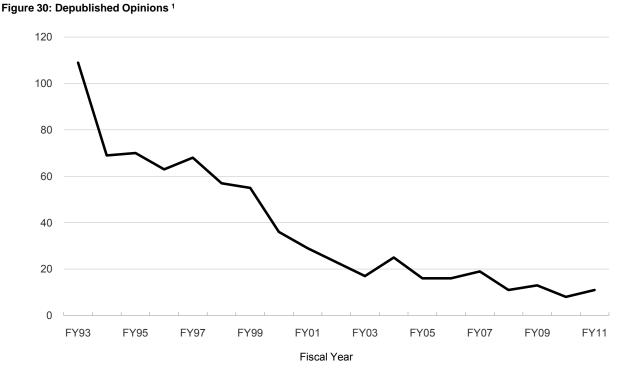
#### Note:

(\*) The Supreme Court's exercise of its discretion to grant or deny petitions for review constitutes a significant part of its workload.

|             |         | Executive |              |
|-------------|---------|-----------|--------------|
|             | Rehea   | clemency  |              |
| Fiscal year | Granted | Denied    | applications |
|             | (A)     | (B)       | (C)          |
| FY11        | 0       | 17        | 0            |
| FY10        | 0       | 22        | 0            |
| FY09        | 0       | 40        | 1            |
| FY08        | 0       | 56        | 0            |
| FY07        | 1       | 50        | 1            |
| FY06        | 1       | 61        | 1            |
| FY05        | 1       | 57        | 0            |
| FY04        | 2       | 55        | 1            |
| FY03        | 2       | 48        | 0            |
| FY02        | 2       | 45        | 0            |

#### Column Key:

(C) See Cal. Const., art. V, § 8.



#### Note:

1 Depublished opinions are Court of Appeal opinions that the Court of Appeal has certified for publication but that the Supreme Court, acting under its constitutional power over opinion publication (Cal. Const., art. VI, § 14), orders not published in the Official Reports, and that may be cited or relied upon only in limited circumstances (see Cal. Rules of Court, rule 8.1115(b)). For information on the total number of published and unpublished opinions issued by the Courts of Appeal, see Tables 9 and 14 in the Courts of Appeal section.

| Fiscal year | Depublished opinions |
|-------------|----------------------|
|             | (A)                  |
| FY11        | 11                   |
| FY10        | 8                    |
| FY09        | 13                   |
| FY08        | 11                   |
| FY07        | 19                   |
| FY06        | 16                   |
| FY05        | 16                   |
| FY04        | 25                   |
| FY03        | 17                   |
| FY02        | 23                   |
| FY01        | 29                   |
| FY00        | 36                   |
| FY99        | 55                   |
| FY98        | 57                   |
| FY97        | 68                   |
| FY96        | 63                   |
| FY95        | 70                   |
| FY94        | 69                   |
| FY93        | 109                  |

#### Column Key:

(A) Depublished opinions are Court of Appeal opinions that the Court of Appeal has certified for publication but that the Supreme Court, acting under its constitutional power over opinion publication (Cal. Const., art VI, § 14), orders not published in the Official Reports, and that may be cited or relied upon only in limited circumstances (see Cal. Rules of Court, rule 8.1115(b)). For information on the total number of published and unpublished opinions issued by the Courts of Appeal, see Tables 9 and 14 in the Courts of Appeal section.

## Capital Cases in Which the Record Was Not Certified for Completeness Within 90 Days, and for Accuracy Within 120 Days

Supreme Court
Table 3

Fiscal Year 2010-2011

In the following cases, the record was not certified for completeness within **90 days**. (See Penal Code, § 190.8(d).)

| County      | Supreme Court case number | Name                                      | Superior court case number | Sentence<br>date     |
|-------------|---------------------------|---|----------------------------|----------------------|
| Alameda     | S182232                   | Evans, Christopher                        | 144254                     | 04/23/10             |
| Los Angeles | S191346<br>S190636        | Bernoudy, Kevin<br>Halvorsen, Arthur Hans | YA065037<br>A030670        | 03/04/11<br>02/09/11 |
| Riverside   | S187726                   | Rottiers, Brooke Marie                    | RIF132260                  | 10/22/10             |

In the following cases, the record was not certified for accuracy within **120 days**. (See Penal Code, § 190.8 (g).)

| County | Supreme Court case number | Name | Superior court case number | Sentence<br>date |
|--------|---------------------------|------|----------------------------|------------------|
|        |                           |      |                            |                  |

There are no cases to report.

# Courts of Appeal



## Performance Indicator Data Fiscal Year 2010–11

|           | Number of                            | Full-time                          | Pending                         | Appeals                          | Appeals                                  | Majority o         | pinions                  |
|-----------|--------------------------------------|------------------------------------|---------------------------------|----------------------------------|--|--------------------|--------------------------|
| District  | authorized<br>justices<br><i>(A)</i> | judge<br>equivalents<br><i>(B)</i> | fully briefed<br>appeals<br>(C) | becoming<br>fully briefed<br>(D) | disposed of by<br>written opinion<br>(E) | Appeals <i>(F)</i> | Original proceedings (G) |
| Statewide | 105                                  | 104.0                              | 3,032                           | 10,320                           | 10,329                                   | 10,129             | 502                      |
| First     | 20                                   | 20.0                               | 411                             | 1,429                            | 1,445                                    | 1,380              | 77                       |
| Second    | 32                                   | 32.7                               | 765                             | 3,213                            | 3,444                                    | 3,416              | 140                      |
| Third     | 11                                   | 9.8                                | 539                             | 1,281                            | 1,227                                    | 1,205              | 36                       |
| Fourth    | 25                                   | 24.5                               | 841                             | 2,929                            | 2,697                                    | 2,644              | 152                      |
| Fifth     | 10                                   | 10.0                               | 287                             | 879                              | 876                                      | 856                | 74                       |
| Sixth     | 7                                    | 7.1                                | 189                             | 589                              | 640                                      | 628                | 23                       |

#### Column Key:

- (A) Authorized justices as of June 30, 2011. Does not include assistance received through assignments or through the Senior Justice Program.
- (B) "Full-time judge equivalents" includes a court's regular number of judges, plus 60 percent of the time reported for judges assigned to the court (translated into full-time positions), minus the time reported for the assignments of the court's regular members to another court and for unfilled vacancies (translated into full-time positions).
- (C) Appeals argued, calendared, or ready as of June 30, 2011.
- (D) The total number of appeals that became fully briefed during fiscal year 2010–11.
- (E) Appeals disposed of by opinion during fiscal year 2010–11. Includes appeals filed prior to fiscal year 2010–11.
- (F) The number of written opinions that decided appeals. One opinion may have decided more than one appeal.
- (G) The number of written opinions that decided original proceedings. One opinion may have decided more than one case.

Fiscal Year 2010-11

Figure 1: Ratio of Pending Fully Briefed Appeals per 100 Appeals Disposed of by Written Opinion

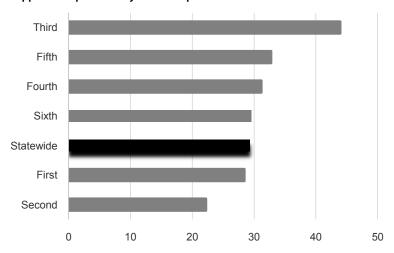


Figure 2: Pending Fully Briefed Appeals per Authorized Justice as of June 30, 2011

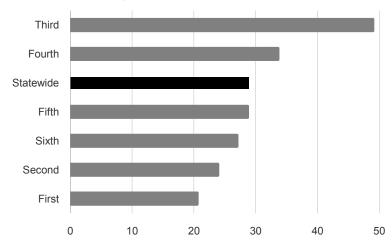
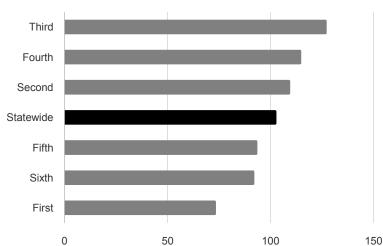


Figure 3: Majority Opinions per Judge Equivalent



This ratio is a measure of pending workload as well as judicial productivity and is an estimate of the time a court needs to dispose of pending fully briefed appeals. A ratio of 100 is equivalent to one year, 50 is equivalent to six months, and so forth. The estimate is based on the assumption that the court will decide the same number of appeals in 2011-12 as in 2010-11.

The Second District had 22 fully briefed appeals per 100 appeals disposed of by opinion in 2010–11, the lowest ratio among the six appellate districts.

The Third District had 44 pending fully briefed appeals per 100 appeals disposed of by opinion, the highest ratio among the six appellate districts.

The statewide average increased from 27 in 2009–10 to 29 in 2010-11.

The Third District reported the highest number of pending fully briefed appeals per authorized justice, 49.

The First District reported the lowest number of pending fully briefed appeals per authorized justice, 21.

The statewide average increased from 27 in 2009–10 to 29 in 2010-11.

"Judge equivalent" refers to the number of authorized justices adjusted for judicial vacancies, assistance given to other courts, and judicial assistance received.

The statewide average opinions per judge equivalent was 102 in 2010–11, compared to 104 in 2009–10.

The Third District reported the highest rate, 127 opinions per judge equivalent—25 percent higher than the statewide average.

The First District reported the lowest opinion rate, 73 per judge equivalent. However, the First District had the lowest number of pending fully briefed appeals per authorized justice. The lower disposition rate may reflect that fewer cases are available for the justices.

Beyond an optimum number of opinions (not yet identified), high rates of disposition indicate overload and a need for additional judgeships.

| District  | Pending appeals<br>as of 6/30/10<br>(A) | Notices filed in FY 2010–11 (B) | Total appeals disposed of in FY 2010–11 (C) | Pending appeals<br>as of 6/30/11<br>(D) | Number of<br>authorized<br>justices<br>(E) |
|-----------|---|---------------------------------|---|---|--|
| Statewide | 12,437                                  | 15,946                          | 15,805                                      | 12,843                                  | 105  |
| First     | 1,780                                   | 2,183                           | 2,191                                       | 1,820                                   | 20   |
| Second    | 4,165                                   | 5,279                           | 5,247                                       | 4,342                                   | 32   |
| Third     | 1,684                                   | 2,044                           | 2,048                                       | 1,715                                   | 11   |
| Fourth    | 3,062                                   | 4,316                           | 4,113                                       | 3,298                                   | 25   |
| Fifth     | 1,009                                   | 1,263                           | 1,303                                       | 966                                     | 10   |
| Sixth     | 737                                     | 861                             | 903   | 702                                     | 7  |

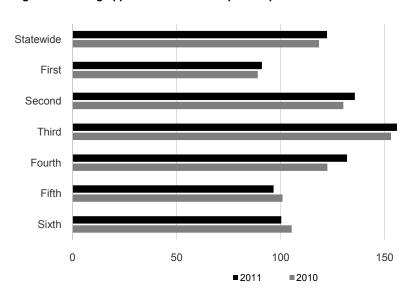
#### Column Key:

(A), (B) Includes appeals for which the record has not been filed.

Includes appeals for which the record has not been filed. Column D should equal A + B - C. Discrepancies may be caused by data entry problems in any of the four data elements.

(E) Authorized justices as of June 30, 2011.

Figure 4: Pending Appeals: Caseload Comparison per Authorized Justice



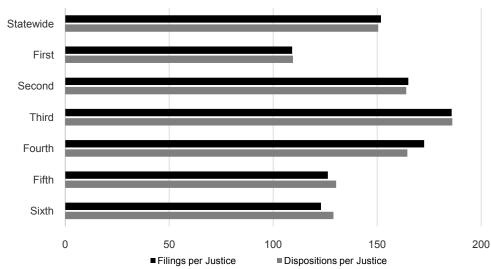
Depicts the change in courts' inventories of appeals per authorized justice by showing pending cases as of June 30, 2010, and pending cases as of June 30, 2011.

The Third District had the highest level of pending appeals per justice as of June 30, 2011—27 percent higher than the statewide average.

The statewide average of pending appeals per justice was 118 as of June 30, 2010, and 122 as of June 30, 2011—an increase of 3 percent.

200

Figure 5: Filings and Dispositions: Caseload Comparison per Authorized Justice



The number of filings and dispositions relates to a court's pending caseload; disposing fewer cases than were filed in a time period would add to the number of pending cases and court backlog.

The Third District had the highest levels of filings and dispositions per justice in 2010–11. Filings per justice in the Third District were 22 percent higher than the statewide average, and dispositions per justice were 23 percent higher than the statewide average.

The First District had the lowest levels of filings and dispositions per justice.

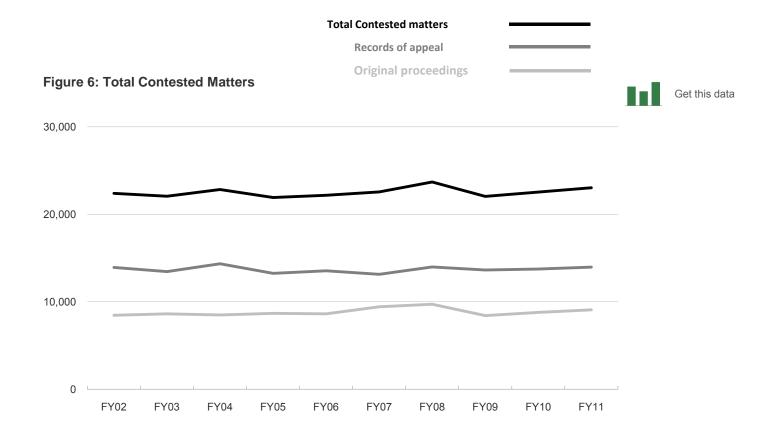
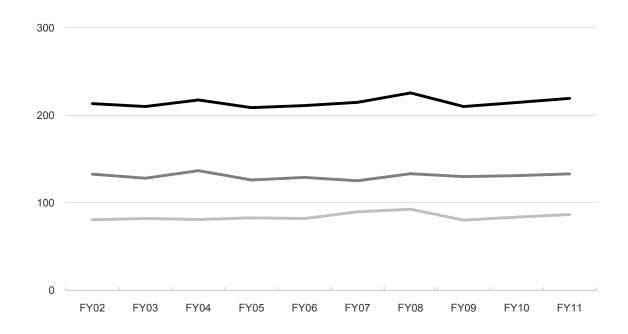
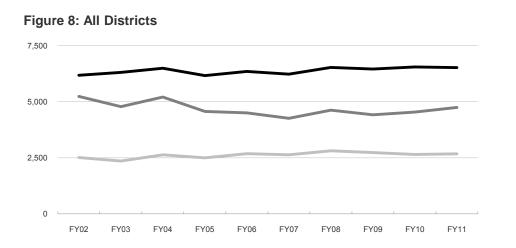
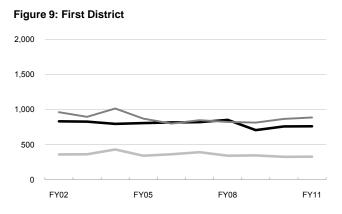


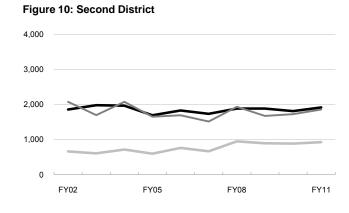
Figure 7: Total Contested Matters per Authorized Justice

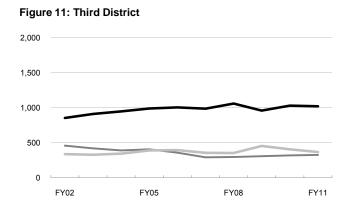


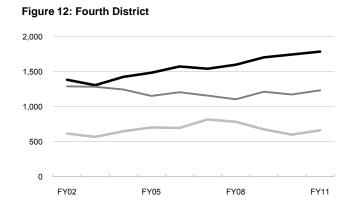


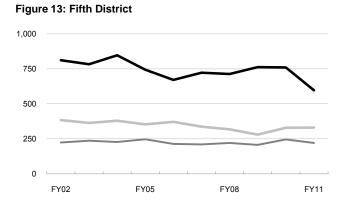


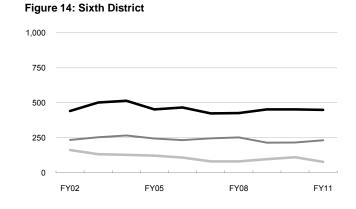






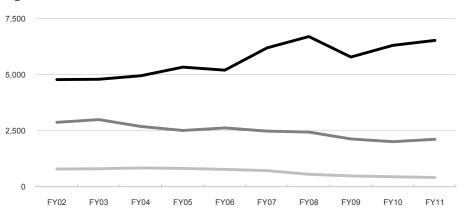






#### Fiscal Years 2001-02 through 2010-11

Figure 15: All Districts



Get this data

Criminal
Civil
Juvenile

Figure 16: First District

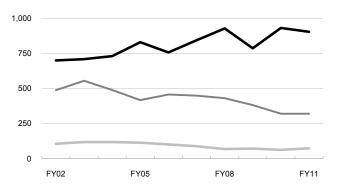


Figure 17: Second District

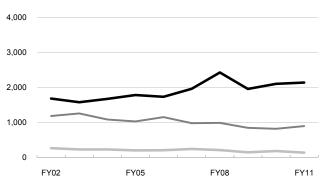


Figure 18: Third District

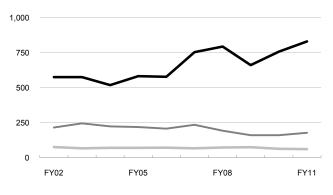


Figure 19: Fourth District

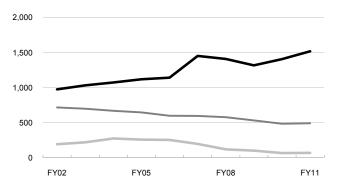


Figure 20: Fifth District

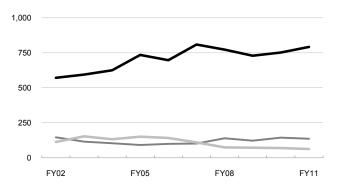
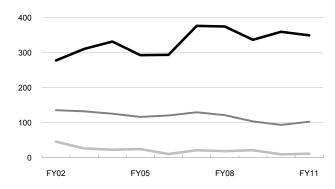


Figure 21: Sixth District



**Affirmed** 

**Reversed** 

Figures 22–27



Figure 22: Total appeals

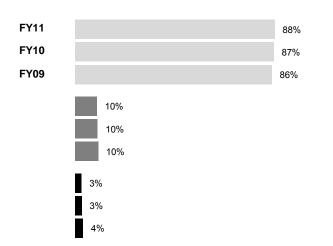


Figure 23: Criminal appeals by defendants

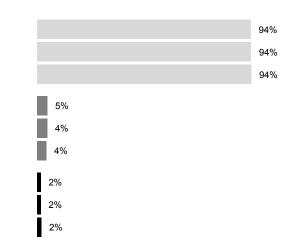


Figure 24: Criminal appeals by prosecution

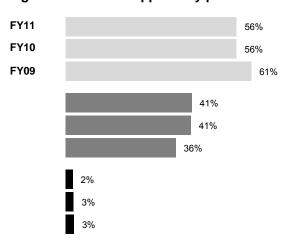


Figure 25: Civil appeals

Dismissed

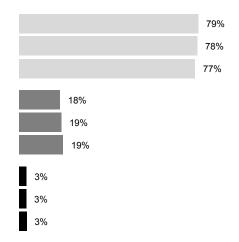


Figure 26: Juvenile appeals (criminal violation)

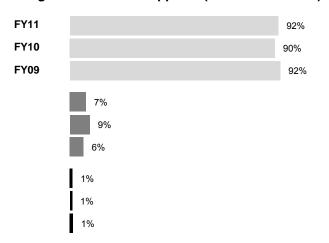


Figure 27: Other juvenile appeals

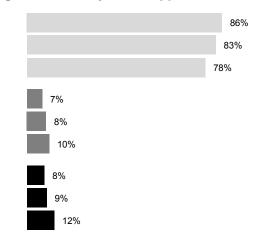


Figure 28: Total Appeals



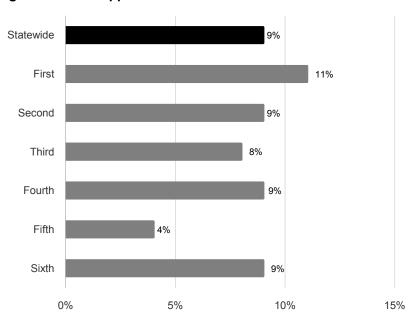


Figure 29: Criminal Appeals

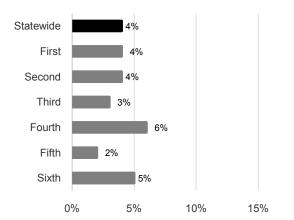


Figure 31: Juvenile Appeals

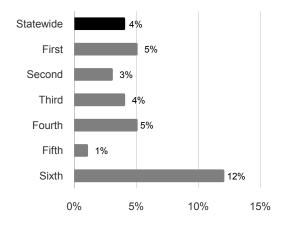


Figure 30: Civil Appeals

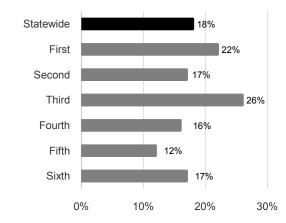
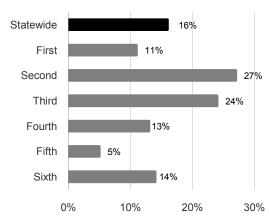


Figure 32: Original Proceedings



# **Civil Appeals: Time From Notice of Appeal to Filing Opinion** (90th Percentile and Median)

Fiscal Year 2010-11

### 90% of Appeals Processed Within

| Court District | Division | Location      | (days) | Median Time in Days |   |
|----------------|----------|---------------|--------|---------------------|---|
|                |          |               |        | -                   |   |
| Second         | 5        | Los Angeles   | 603    | 406                 |   |
| First          | 1        | San Francisco | 724    | 415                 |   |
| Second         | 6        | Ventura       | 672    | 416                 |   |
| Second         | 4        | Los Angeles   | 640    | 418                 |   |
| Second         | 2        | Los Angeles   | 712    | 426                 |   |
| Fourth         | 1        | San Diego     | 566    | 428                 |   |
| Fifth          |          | Fresno        | 620    | 428                 |   |
| Fourth         | 2        | Riverside     | 637    | 428                 |   |
| Fourth         | 3        | Santa Ana     | 657    | 430                 |   |
| First          | 4        | San Francisco | 672    | 438                 |   |
| First          | 2        | San Francisco | 767    | 439                 |   |
| Second         | 1        | Los Angeles   | 642    | 441                 |   |
| Statewide      |          |               | 690    | 442                 |   |
| First          | 3        | San Francisco | 745    | 443                 |   |
| First          | 5        | San Francisco | 671    | 444                 |   |
| Second         | 8        | Los Angeles   | 658    | 458                 |   |
| Second         | 7        | Los Angeles   | 731    | 468                 |   |
| Second         | 3        | Los Angeles   | 729    | 479                 |   |
| Sixth          |          | San Jose      | 827    | 479                 |   |
| Third          |          | Sacramento    | 826    | 52                  | 4 |

Fiscal Year 2010-11

### 90% of Appeals Processed Within

| Court District | Division | Location      | (days) | Median Time in Days |       |
|----------------|----------|---------------|--------|---------------------|-------|
|                |          |               |        | •                   |       |
| First          | 1        | San Francisco | 672    |                     | 361   |
| Fourth         | 1        | San Diego     | 535    |                     | ■ 368 |
| Sixth          |          | San Jose      | 672    |                     | 371   |
| Fourth         | 2        | Riverside     | 546    |                     | 386   |
| Third          |          | Sacramento    | 674    |                     | 392   |
| First          | 2        | San Francisco | 770    |                     | 401   |
| Second         | 7        | Los Angeles   | 606    |                     | 401   |
| Second         | 6        | Ventura       | 623    |                     | 406   |
| First          | 4        | San Francisco | 728    |                     | 408   |
| First          | 3        | San Francisco | 734    |                     | 411   |
| Statewide      |          |               | 641    |                     | 412   |
| Second         | 1        | Los Angeles   | 584    |                     | 413   |
| Fifth          |          | Fresno        | 574    |                     | 414   |
| Second         | 2        | Los Angeles   | 617    |                     | 421   |
| Second         | 5        | Los Angeles   | 628    |                     | 435   |
| Second         | 4        | Los Angeles   | 583    |                     | 436   |
| Second         | 8        | Los Angeles   | 640    |                     | 447   |
| First          | 5        | San Francisco | 729    |                     | 455   |
| Fourth         | 3        | Santa Ana     | 691    |                     | 455   |
| Second         | 3        | Los Angeles   | 698    |                     | 475   |
|                |          |               |        |                     |       |

#### Fiscal Years 2009-10 and 2010-11

|                 |        |        | Filir        | ngs    |                | Dispositions |        |        |              |              |                 |       |  |  |
|-----------------|--------|--------|--------------|--------|----------------|--------------|--------|--------|--------------|--------------|-----------------|-------|--|--|
| •               | To     | otal   | Notic<br>app |        | Orig<br>procee |              | То     | tal    | Notic<br>app | es of<br>eal | Origi<br>procee |       |  |  |
| Court           | FY11   | FY10   | FY11         | FY10   | FY11           | FY10         | FY11   | FY10   | FY11         | FY10         | FY11            | FY10  |  |  |
| Statewide       | 25,017 | 24,515 | 15,946       | 15,738 | 9,071          | 8,777        | 24,967 | 24,442 | 15,805       | 15,524       | 9,162           | 8,918 |  |  |
| First District  | 3,481  | 3,510  | 2,183        | 2,197  | 1,298          | 1,313        | 3,507  | 3,443  | 2,191        | 2,106        | 1,316           | 1,337 |  |  |
| Division 1      | _      | _      | _            | _      | _              | _            | 692    | 699    | 434          | 429          | 258             | 270   |  |  |
| Division 2      | _      | _      | _            | _      | _              | _            | 659    | 703    | 408          | 440          | 251             | 263   |  |  |
| Division 3      | _      | _      | _            | _      | _              | _            | 702    | 653    | 434          | 390          | 268             | 263   |  |  |
| Division 4      | _      | _      | _            | _      | _              | _            | 714    | 726    | 448          | 445          | 266             | 281   |  |  |
| Division 5      | _      | _      | _            | _      | _              | _            | 740    | 662    | 467          | 402          | 273             | 260   |  |  |
| Second District | 8,453  | 8,144  | 5,279        | 5,043  | 3,174          | 3,101        | 8,538  | 8,164  | 5,247        | 5,087        | 3,291           | 3,077 |  |  |
| Division 1      | _      | _      | _            | _      | _              | _            | 1,001  | 967    | 583          | 576          | 418             | 391   |  |  |
| Division 2      | _      | _      | _            | _      | _              | _            | 956    | 984    | 538          | 579          | 418             | 405   |  |  |
| Division 3      | _      | _      | _            | _      | _              | _            | 1,070  | 929    | 648          | 533          | 422             | 396   |  |  |
| Division 4      | _      | _      | _            | _      | _              | _            | 1,010  | 955    | 558          | 581          | 452             | 374   |  |  |
| Division 5      | _      | _      | _            | _      | _              | _            | 983    | 962    | 567          | 569          | 416             | 393   |  |  |
| Division 6      | 962    | 907    | 649          | 584    | 313            | 323          | 938    | 890    | 612          | 575          | 326             | 315   |  |  |
| Division 7      | _      | _      | _            | _      | _              | _            | 1,023  | 979    | 587          | 573          | 436             | 406   |  |  |
| Division 8      | _      | _      | _            | _      | _              | _            | 1,017  | 971    | 618          | 578          | 399             | 393   |  |  |
| Not assigned    | 7,491  | 7,237  | 4,630        | 4,459  | 2,861          | 2,778        | 540    | 527    | 536          | 523          | 4               | 4     |  |  |
| Third District  | 3,111  | 3,073  | 2,044        | 2,094  | 1,067          | 979          | 3,101  | 3,072  | 2,048        | 2,079        | 1,053           | 993   |  |  |
| Fourth District | 6,392  | 6,078  | 4,316        | 4,124  | 2,076          | 1,954        | 6,242  | 6,077  | 4,113        | 4,014        | 2,129           | 2,063 |  |  |
| Division 1      | 2,222  | 2,066  | 1,550        | 1,464  | 672            | 602          | 2,092  | 2,045  | 1,392        | 1,340        | 700             | 705   |  |  |
| Division 2      | 2,616  | 2,432  | 1,695        | 1,575  | 921            | 857          | 2,524  | 2,506  | 1,584        | 1,640        | 940             | 866   |  |  |
| Division 3      | 1,554  | 1,580  | 1,071        | 1,085  | 483            | 495          | 1,626  | 1,526  | 1,137        | 1,034        | 489             | 492   |  |  |
| Fifth District  | 2,254  | 2,373  | 1,263        | 1,407  | 991            | 966          | 2,237  | 2,356  | 1,303        | 1,368        | 934             | 988   |  |  |
| Sixth District  | 1,326  | 1,337  | 861          | 873    | 465            | 464          | 1,342  | 1,330  | 903          | 870          | 439             | 460   |  |  |

#### Summary of Filings Fiscal Years 2009–10 and 2010–11

| _               |       |       | Notices o | f appeal |          |       | Appeal records filed |       |       |               |       |          |       | Original proceedings |       |          |      |      |  |
|-----------------|-------|-------|-----------|----------|----------|-------|----------------------|-------|-------|---------------|-------|----------|-------|----------------------|-------|----------|------|------|--|
|                 | Ci    | vil   | Crim      | ninal    | Juvenile |       | Civil                |       | Crin  | Criminal Juve |       | Juvenile |       | Civil                |       | Criminal |      | nile |  |
| Court           | FY11  | FY10  | FY11      | FY10     | FY11     | FY10  | FY11                 | FY10  | FY11  | FY10          | FY11  | FY10     | FY11  | FY10                 | FY11  | FY10     | FY11 | FY10 |  |
| Statewide       | 6,258 | 6,122 | 6,877     | 6,857    | 2,106    | 2,759 | 4,747                | 4,539 | 6,522 | 6,549         | 2,681 | 2,650    | 2,122 | 2,017                | 6,533 | 6,305    | 416  | 455  |  |
| First District  | 1,062 | 1,088 | 785       | 769      | 194      | 340   | 886                  | 864   | 759   | 756           | 326   | 323      | 320   | 320                  | 904   | 931      | 74   | 62   |  |
| Second District | 2,358 | 2,294 | 1,975     | 1,839    | 742      | 910   | 1,852                | 1,723 | 1,913 | 1,808         | 922   | 884      | 896   | 816                  | 2,140 | 2,100    | 138  | 185  |  |
| Division 6      | 231   | 195   | 364       | 340      | 47       | 49    | 186                  | 146   | 357   | 330           | 51    | 44       | 64    | 77                   | 241   | 231      | 8    | 15   |  |
| Others          | 2,127 | 2,099 | 1,611     | 1,499    | 695      | 861   | 1,666                | 1,577 | 1,556 | 1,478         | 871   | 840      | 832   | 739                  | 1,899 | 1,869    | 130  | 170  |  |
| Third District  | 533   | 534   | 1,103     | 1,130    | 311      | 430   | 324                  | 317   | 1,019 | 1,028         | 366   | 405      | 177   | 160                  | 829   | 756      | 61   | 63   |  |
| Fourth District | 1,686 | 1,575 | 1,926     | 1,915    | 587      | 634   | 1,232                | 1,173 | 1,784 | 1,744         | 659   | 598      | 490   | 483                  | 1,518 | 1,406    | 68   | 65   |  |
| Division 1      | 594   | 536   | 636       | 640      | 269      | 288   | 451                  | 390   | 573   | 557           | 301   | 277      | 157   | 143                  | 495   | 445      | 20   | 14   |  |
| Division 2      | 511   | 462   | 936       | 924      | 204      | 189   | 302                  | 299   | 902   | 851           | 228   | 173      | 160   | 153                  | 733   | 679      | 28   | 25   |  |
| Division 3      | 581   | 577   | 354       | 351      | 114      | 157   | 479                  | 484   | 309   | 336           | 130   | 148      | 173   | 187                  | 290   | 282      | 20   | 26   |  |
| Fifth District  | 297   | 338   | 630       | 737      | 227      | 332   | 221                  | 246   | 597   | 760           | 330   | 329      | 136   | 144                  | 792   | 752      | 63   | 70   |  |
| Sixth District  | 322   | 293   | 458       | 467      | 45       | 113   | 232                  | 216   | 450   | 453           | 78    | 111      | 103   | 94                   | 350   | 360      | 12   | 10   |  |

|                 |       | By written opinion |       |       |       |       |       | Without opinion, record filed |       |       |          |      |       | No record filed |      |       |      |      |
|-----------------|-------|--------------------|-------|-------|-------|-------|-------|-------------------------------|-------|-------|----------|------|-------|-----------------|------|-------|------|------|
| •               | Ci    | vil                | Crin  | ninal | Juv   | enile | Ci    | vil                           | Crin  | ninal | Juvenile |      | Ci    | vil             | Crin | ninal | Juve | nile |
| Court           | FY11  | FY10               | FY11  | FY10  | FY11  | FY10  | FY11  | FY10                          | FY11  | FY10  | FY11     | FY10 | FY11  | FY10            | FY11 | FY10  | FY11 | FY10 |
| Statewide       | 3,117 | 3,056              | 5,444 | 5,399 | 1,768 | 1,815 | 1,457 | 1,338                         | 1,192 | 1,182 | 860      | 933  | 1,579 | 1,462           | 291  | 240   | 97   | 99   |
| First District  | 543   | 557                | 662   | 627   | 240   | 251   | 315   | 274                           | 124   | 114   | 77       | 80   | 193   | 175             | 30   | 22    | 7    | 6    |
| Division 1      | 100   | 111                | 124   | 125   | 51    | 53    | 69    | 58                            | 29    | 24    | 18       | 17   | 32    | 34              | 10   | 6     | 1    | 1    |
| Division 2      | 97    | 115                | 121   | 139   | 45    | 57    | 67    | 49                            | 22    | 24    | 13       | 16   | 39    | 34              | 3    | 6     | 1    | 0    |
| Division 3      | 118   | 102                | 139   | 115   | 47    | 35    | 62    | 46                            | 23    | 25    | 10       | 19   | 29    | 40              | 4    | 5     | 2    | 3    |
| Division 4      | 110   | 111                | 132   | 137   | 52    | 53    | 54    | 66                            | 26    | 25    | 18       | 14   | 44    | 33              | 9    | 4     | 3    | 2    |
| Division 5      | 118   | 118                | 146   | 111   | 45    | 53    | 63    | 55                            | 24    | 16    | 18       | 14   | 49    | 34              | 4    | 1     | 0    | 0    |
| Second District | 1,189 | 1,179              | 1,662 | 1,607 | 593   | 563   | 574   | 543                           | 265   | 234   | 300      | 351  | 595   | 555             | 47   | 34    | 22   | 21   |
| Division 1      | 156   | 149                | 190   | 186   | 79    | 66    | 67    | 69                            | 35    | 35    | 41       | 63   | 7     | 4               | 5    | 3     | 3    | 1    |
| Division 2      | 129   | 157                | 188   | 207   | 78    | 78    | 66    | 57                            | 22    | 19    | 39       | 49   | 9     | 8               | 3    | 3     | 4    | 1    |
| Division 3      | 184   | 147                | 239   | 167   | 75    | 84    | 63    | 56                            | 30    | 21    | 42       | 48   | 10    | 4               | 4    | 4     | 1    | 2    |
| Division 4      | 149   | 161                | 175   | 202   | 81    | 75    | 70    | 62                            | 26    | 24    | 40       | 42   | 10    | 9               | 5    | 5     | 2    | 1    |
| Division 5      | 139   | 152                | 192   | 196   | 91    | 75    | 70    | 62                            | 26    | 27    | 34       | 45   | 5     | 10              | 8    | 1     | 2    | 1    |
| Division 6      | 104   | 107                | 297   | 265   | 36    | 37    | 49    | 45                            | 56    | 54    | 10       | 15   | 53    | 43              | 5    | 4     | 2    | 5    |
| Division 7      | 153   | 153                | 187   | 200   | 75    | 71    | 74    | 66                            | 37    | 24    | 45       | 44   | 5     | 9               | 7    | 5     | 4    | 1    |
| Division 8      | 175   | 153                | 194   | 184   | 78    | 77    | 73    | 79                            | 32    | 28    | 49       | 39   | 7     | 8               | 9    | 6     | 1    | 4    |
| Not assigned    | 0     | 0                  | 0     | 0     | 0     | 0     | 42    | 47                            | 1     | 2     | 0        | 6    | 489   | 460             | 1    | 3     | 3    | 5    |
| Third District  | 241   | 238                | 809   | 812   | 177   | 210   | 75    | 68                            | 200   | 220   | 212      | 223  | 226   | 203             | 84   | 75    | 24   | 30   |
| Fourth District | 822   | 786                | 1,398 | 1,397 | 477   | 514   | 364   | 321                           | 365   | 361   | 130      | 133  | 410   | 379             | 114  | 91    | 33   | 32   |
| Division 1      | 263   | 319                | 471   | 409   | 273   | 267   | 132   | 99                            | 62    | 62    | 17       | 25   | 135   | 113             | 26   | 33    | 13   | 13   |
| Division 2      | 191   | 213                | 600   | 641   | 109   | 133   | 84    | 90                            | 259   | 258   | 75       | 60   | 180   | 174             | 69   | 55    | 17   | 16   |
| Division 3      | 368   | 254                | 327   | 347   | 95    | 114   | 148   | 132                           | 44    | 41    | 38       | 48   | 95    | 92              | 19   | 3     | 3    | 3    |
| Fifth District  | 161   | 151                | 512   | 570   | 203   | 195   | 59    | 72                            | 170   | 169   | 115      | 122  | 66    | 79              | 8    | 2     | 9    | 8    |
| Sixth District  | 161   | 145                | 401   | 386   | 78    | 82    | 70    | 60                            | 68    | 84    | 26       | 24   | 89    | 71              | 8    | 16    | 2    | 2    |

| _               |      |       | By Writter | n Opinion |      |       | Without Opinion |       |       |       |      |      |  |
|-----------------|------|-------|------------|-----------|------|-------|-----------------|-------|-------|-------|------|------|--|
| _               | Civ  | vil . | Crim       | inal      | Juve | enile | Civ             | ⁄il   | Crim  | inal  | Juve | nile |  |
| Court           | FY11 | FY10  | FY11       | FY10      | FY11 | FY10  | FY11            | FY10  | FY11  | FY10  | FY11 | FY10 |  |
| Statewide       | 147  | 149   | 208        | 221       | 226  | 239   | 2,034           | 1,900 | 6,341 | 6,172 | 206  | 237  |  |
| First District  | 17   | 16    | 24         | 41        | 53   | 46    | 321             | 295   | 881   | 924   | 20   | 15   |  |
| Division 1      | 3    | 0     | 4          | 5         | 12   | 16    | 53              | 69    | 180   | 180   | 6    | 0    |  |
| Division 2      | 4    | 1     | 10         | 13        | 9    | 6     | 72              | 63    | 153   | 180   | 3    | 0    |  |
| Division 3      | 2    | 6     | 8          | 12        | 13   | 7     | 68              | 48    | 175   | 189   | 2    | 1    |  |
| Division 4      | 2    | 7     | 1          | 4         | 11   | 10    | 50              | 52    | 199   | 204   | 3    | 4    |  |
| Division 5      | 6    | 2     | 1          | 7         | 8    | 7     | 78              | 63    | 174   | 171   | 6    | 10   |  |
| Second District | 50   | 52    | 59         | 53        | 50   | 56    | 870             | 777   | 2,165 | 2,014 | 97   | 125  |  |
| Division 1      | 9    | 7     | 15         | 25        | 9    | 17    | 93              | 72    | 287   | 263   | 5    | 7    |  |
| Division 2      | 4    | 4     | 3          | 1         | 5    | 4     | 115             | 103   | 281   | 269   | 10   | 24   |  |
| Division 3      | 15   | 16    | 8          | 7         | 6    | 6     | 125             | 91    | 251   | 264   | 17   | 12   |  |
| Division 4      | 8    | 3     | 8          | 2         | 9    | 8     | 109             | 100   | 304   | 247   | 14   | 14   |  |
| Division 5      | 5    | 9     | 4          | 1         | 5    | 7     | 96              | 79    | 289   | 286   | 17   | 11   |  |
| Division 6      | 1    | 1     | 6          | 3         | 9    | 9     | 63              | 78    | 243   | 219   | 4    | 5    |  |
| Division 7      | 5    | 7     | 11         | 9         | 3    | 3     | 120             | 115   | 283   | 255   | 14   | 17   |  |
| Division 8      | 3    | 5     | 4          | 5         | 4    | 2     | 146             | 137   | 226   | 211   | 16   | 33   |  |
| Not assigned    | 0    | 0     | 0          | 0         | 0    | 0     | 3               | 2     | 1     | 0     | 0    | 2    |  |
| Third District  | 14   | 13    | 22         | 15        | 3    | 13    | 161             | 163   | 798   | 733   | 55   | 56   |  |
| Fourth District | 51   | 53    | 77         | 91        | 51   | 52    | 480             | 439   | 1,444 | 1,398 | 26   | 30   |  |
| Division 1      | 7    | 10    | 39         | 35        | 17   | 11    | 167             | 157   | 460   | 477   | 10   | 15   |  |
| Division 2      | 30   | 27    | 12         | 19        | 22   | 17    | 144             | 129   | 724   | 667   | 8    | 7    |  |
| Division 3      | 14   | 16    | 26         | 37        | 12   | 24    | 169             | 153   | 260   | 254   | 8    | 8    |  |
| Fifth District  | 6    | 10    | 8          | 13        | 61   | 67    | 118             | 135   | 738   | 756   | 3    | 7    |  |
| Sixth District  | 9    | 5     | 18         | 8         | 8    | 5     | 84              | 91    | 315   | 347   | 5    | 4    |  |

| Total -         |        |        | Appeals |       |       |          |       |       | Original proceedings |          |      |          |      |      |
|-----------------|--------|--------|---------|-------|-------|----------|-------|-------|----------------------|----------|------|----------|------|------|
|                 |        | Ci     | Civil   |       | inal  | Juvenile |       | Civil |                      | Criminal |      | Juvenile |      |      |
| Court           | FY11   | FY10   | FY11    | FY10  | FY11  | FY10     | FY11  | FY10  | FY11                 | FY10     | FY11 | FY10     | FY11 | FY10 |
| Statewide       | 10,631 | 10,614 | 2,996   | 2,938 | 5,383 | 5,360    | 1,750 | 1,787 | 140                  | 141      | 152  | 162      | 210  | 226  |
| First District  | 1,457  | 1,449  | 493     | 504   | 650   | 618      | 237   | 246   | 17                   | 13       | 16   | 30       | 44   | 38   |
| Division 1      | 274    | 292    | 87      | 98    | 119   | 122      | 51    | 53    | 4                    | 0        | 4    | 5        | 10   | 14   |
| Division 2      | 270    | 300    | 89      | 92    | 119   | 137      | 45    | 57    | 6                    | 1        | 6    | 9        | 7    | 4    |
| Division 3      | 300    | 260    | 103     | 96    | 136   | 112      | 45    | 34    | 4                    | 6        | 4    | 7        | 10   | 5    |
| Division 4      | 295    | 306    | 101     | 105   | 131   | 136      | 51    | 51    | 1                    | 4        | 1    | 2        | 9    | 8    |
| Division 5      | 318    | 291    | 113     | 113   | 145   | 111      | 45    | 51    | 1                    | 2        | 1    | 7        | 8    | 7    |
| Second District | 3,556  | 3,470  | 1,172   | 1,163 | 1,655 | 1,603    | 589   | 561   | 47                   | 50       | 44   | 38       | 49   | 55   |
| Division 1      | 444    | 443    | 150     | 149   | 187   | 186      | 79    | 66    | 8                    | 7        | 12   | 19       | 8    | 16   |
| Division 2      | 406    | 449    | 129     | 155   | 188   | 207      | 78    | 78    | 4                    | 4        | 1    | 1        | 5    | 4    |
| Division 3      | 514    | 420    | 179     | 143   | 238   | 166      | 73    | 84    | 14                   | 15       | 4    | 6        | 6    | 6    |
| Division 4      | 424    | 447    | 148     | 158   | 174   | 202      | 81    | 75    | 8                    | 3        | 4    | 1        | 9    | 8    |
| Division 5      | 434    | 437    | 138     | 151   | 192   | 195      | 90    | 75    | 5                    | 9        | 4    | 0        | 5    | 7    |
| Division 6      | 450    | 421    | 103     | 107   | 296   | 265      | 36    | 36    | 1                    | 1        | 5    | 3        | 9    | 9    |
| Division 7      | 428    | 434    | 150     | 149   | 187   | 199      | 74    | 71    | 4                    | 7        | 10   | 5        | 3    | 3    |
| Division 8      | 456    | 419    | 175     | 151   | 193   | 183      | 78    | 76    | 3                    | 4        | 3    | 3        | 4    | 2    |
| Third District  | 1,241  | 1,272  | 234     | 226   | 798   | 805      | 173   | 203   | 13                   | 11       | 20   | 14       | 3    | 13   |
| Fourth District | 2,796  | 2,816  | 784     | 756   | 1,387 | 1,388    | 473   | 505   | 50                   | 52       | 56   | 66       | 46   | 49   |
| Division 1      | 1,040  | 1,019  | 257     | 309   | 467   | 406      | 269   | 265   | 7                    | 9        | 26   | 20       | 14   | 10   |
| Division 2      | 957    | 1,044  | 185     | 208   | 599   | 640      | 109   | 133   | 30                   | 27       | 12   | 19       | 22   | 17   |
| Division 3      | 799    | 753    | 342     | 239   | 521   | 342      | 95    | 107   | 13                   | 16       | 18   | 27       | 10   | 22   |
| Fifth District  | 930    | 988    | 156     | 150   | 499   | 562      | 201   | 191   | 6                    | 10       | 8    | 9        | 60   | 66   |
| Sixth District  | 651    | 619    | 157     | 139   | 394   | 384      | 77    | 81    | 7                    | 5        | 8    | 5        | 8    | 5    |

|                 | Total pending appeals <sup>a</sup> |          |          |          |          |          |          | Pending fully briefed appeals |          |          |          |          |          |          |          |          |
|-----------------|------------------------------------|----------|----------|----------|----------|----------|----------|-------------------------------|----------|----------|----------|----------|----------|----------|----------|----------|
|                 | To                                 | otal     | Ci       | vil      | Crim     | ninal    | Ju       | /enile                        | To       | otal     | Ci       | vil      | Crim     | ninal    | Juve     | nile     |
| Court           | 06/30/11                           | 06/30/10 | 06/30/11 | 06/30/10 | 06/30/11 | 06/30/10 | 06/30/11 | 06/30/10                      | 06/30/11 | 06/30/10 | 06/30/11 | 06/30/10 | 06/30/11 | 06/30/10 | 06/30/11 | 06/30/10 |
| Statewide       | 12,843                             | 12,437   | 5,063    | 4,889    | 6,300    | 6,231    | 1,480    | 1,317                         | 3,032    | 2,794    | 1,270    | 1,149    | 1,502    | 1,410    | 260      | 235      |
| First District  | 1,820                              | 1,780    | 878      | 842      | 736      | 750      | 206      | 188                           | 411      | 416      | 232      | 218      | 141      | 166      | 38       | 32       |
| Division 1      | 350                                | 340      | 177      | 166      | 136      | 135      | 37       | 39                            | 60       | 66       | 35       | 40       | 21       | 22       | 4        | 4        |
| Division 2      | 393                                | 355      | 181      | 175      | 167      | 145      | 45       | 35                            | 100      | 84       | 53       | 45       | 38       | 33       | 9        | 6        |
| Division 3      | 379                                | 372      | 177      | 173      | 154      | 160      | 48       | 39                            | 97       | 92       | 48       | 48       | 37       | 36       | 12       | 8        |
| Division 4      | 357                                | 355      | 186      | 179      | 136      | 140      | 35       | 36                            | 80       | 88       | 55       | 50       | 22       | 33       | 3        | 5        |
| Division 5      | 341                                | 358      | 157      | 149      | 143      | 170      | 41       | 39                            | 74       | 86       | 41       | 35       | 23       | 42       | 10       | 9        |
| Second District | 4,342                              | 4,165    | 1,935    | 1,888    | 1,840    | 1,809    | 567      | 468                           | 765      | 710      | 395      | 347      | 270      | 288      | 100      | 75       |
| Division 1      | 490                                | 461      | 196      | 185      | 212      | 212      | 82       | 64                            | 74       | 95       | 46       | 53       | 21       | 31       | 7        | 11       |
| Division 2      | 514                                | 450      | 203      | 163      | 230      | 222      | 81       | 65                            | 83       | 48       | 43       | 20       | 26       | 20       | 14       | 8        |
| Division 3      | 502                                | 526      | 205      | 213      | 223      | 252      | 74       | 61                            | 104      | 134      | 54       | 61       | 35       | 63       | 15       | 10       |
| Division 4      | 506                                | 449      | 192      | 165      | 237      | 211      | 77       | 73                            | 110      | 98       | 45       | 50       | 42       | 34       | 23       | 14       |
| Division 5      | 439                                | 387      | 191      | 147      | 194      | 185      | 54       | 55                            | 80       | 66       | 49       | 31       | 26       | 29       | 5        | 6        |
| Division 6      | 528                                | 490      | 195      | 166      | 306      | 302      | 27       | 22                            | 96       | 75       | 48       | 26       | 45       | 44       | 3        | 5        |
| Division 7      | 508                                | 457      | 207      | 191      | 211      | 207      | 90       | 59                            | 123      | 95       | 62       | 50       | 39       | 33       | 22       | 12       |
| Division 8      | 501                                | 476      | 201      | 192      | 219      | 216      | 81       | 68                            | 95       | 99       | 48       | 56       | 36       | 34       | 11       | 9        |
| Not assigned    | 354                                | 469      | 345      | 466      | 8        | 2        | 1        | 1                             | 0        | 0        | 0        | 0        | 0        | 0        | 0        | 0        |
| Third District  | 1,715                              | 1,684    | 460      | 459      | 1,039    | 1,011    | 216      | 214                           | 539      | 492      | 153      | 126      | 351      | 318      | 35       | 48       |
| Fourth District | 3,298                              | 3,062    | 1,283    | 1,181    | 1,701    | 1,626    | 314      | 255                           | 841      | 682      | 324      | 310      | 455      | 331      | 62       | 41       |
| Division 1      | 1,236                              | 1,076    | 459      | 400      | 640      | 562      | 137      | 114                           | 338      | 184      | 121      | 65       | 197      | 103      | 20       | 16       |
| Division 2      | 1,220                              | 1,094    | 372      | 317      | 726      | 700      | 122      | 77                            | 307      | 204      | 101      | 83       | 177      | 106      | 29       | 15       |
| Division 3      | 842                                | 892      | 452      | 464      | 335      | 364      | 55       | 64                            | 196      | 294      | 102      | 162      | 81       | 122      | 13       | 10       |
| Fifth District  | 966                                | 1,009    | 243      | 256      | 579      | 620      | 144      | 133                           | 287      | 257      | 85       | 60       | 182      | 171      | 20       | 26       |
| Sixth District  | 702                                | 737      | 264      | 263      | 405      | 415      | 33       | 59                            | 189      | 237      | 81       | 88       | 103      | 136      | 5        | 13       |

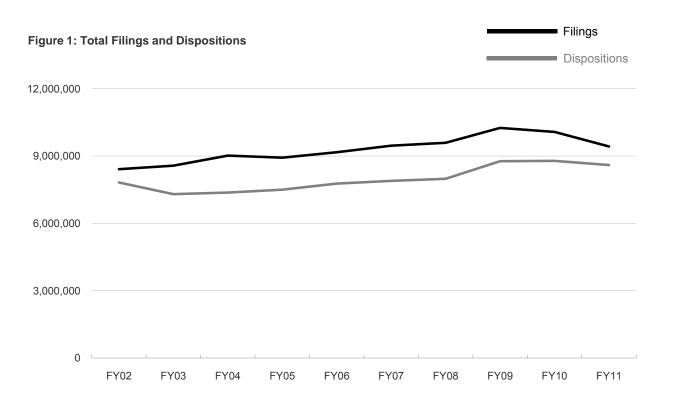
#### Note:

<sup>&</sup>lt;sup>a</sup> Includes appeals for which the record has not been filed.

# **Superior Courts**







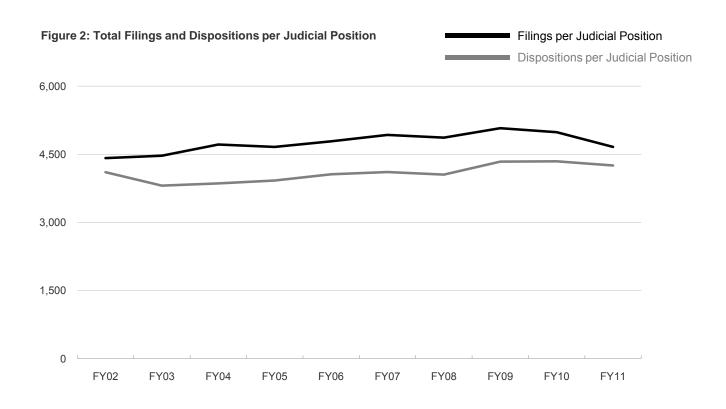


Figure 3: Total Civil Filings and Dispositions

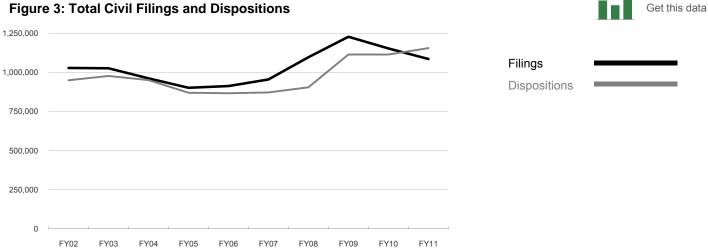
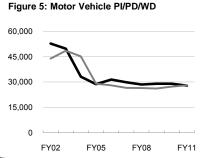
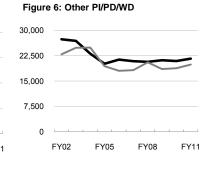


Figure 4: Civil Unlimited 250,000 200,000 150,000 100,000 50,000 FY02 FY05 FY08 FY11





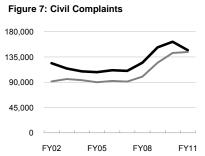


Figure 8: Civil Limited

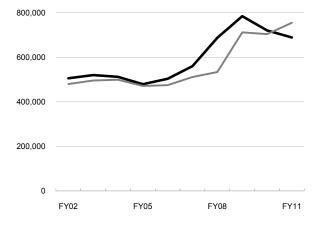
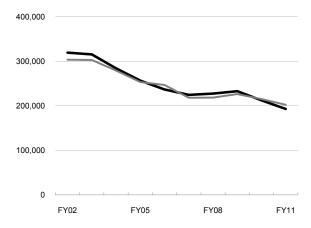


Figure 9: Small Claims



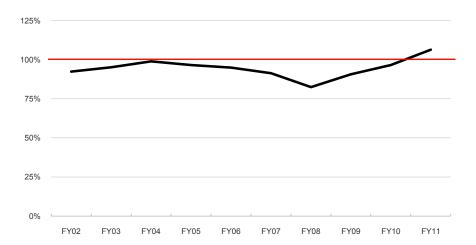
#### CalCourTools: Caseload Clearance Rates Civil Unlimited, Civil Limited, Small Claims

Fiscal Years 2001-02 through 2010-11

**Superior Courts** Figures 10-16



Figure 10: Total Civil



Clearance Rate equals the number of outgoing cases as a percentage of the number of incoming cases. A clearance rate of 100% indicates that the number of cases disposed of in any given year equals the number of cases filed.

Dispositions Clearance Rate =

Filings

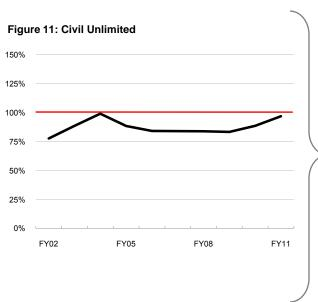


Figure 12: Motor Vehicle PI/PD/WD

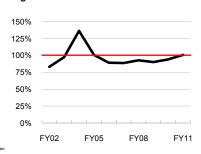
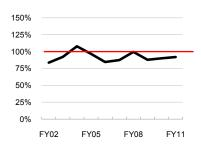


Figure 14: Civil Complaints

Figure 13: Other PI/PD/WD



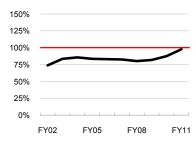


Figure 15: Civil Limited

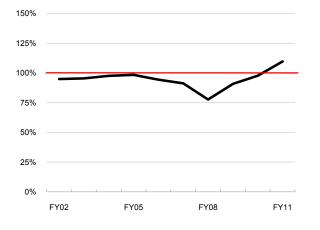
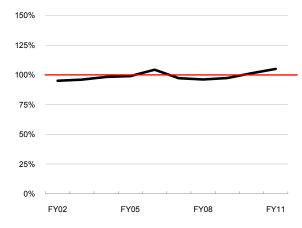


Figure 16: Small Claims



Fiscal Years 2001-02 through 2010-11

Civil Case Processing Time (percent of cases disposed within specified periods)

The Standards of Judicial Administration establishes case processing time to disposition goals for different types of civil cases, which are presented below with the specific time standards and target performance level.

| Stand | <u>Targe</u> |     |
|-------|--------------|-----|
| Time  | standard     | Goa |

Figure 17: Civil Unlimited

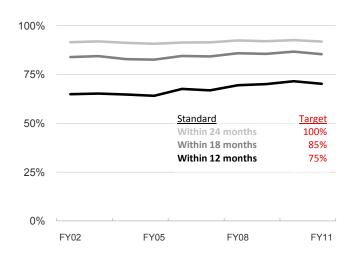


Figure 18: Limited Civil

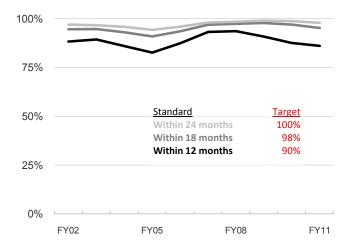


Figure 19: Unlawful Detainer

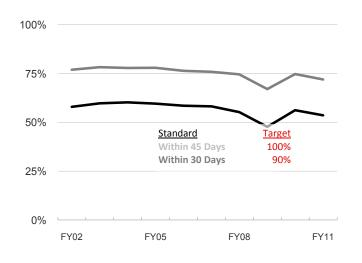


Figure 20: Small Claims

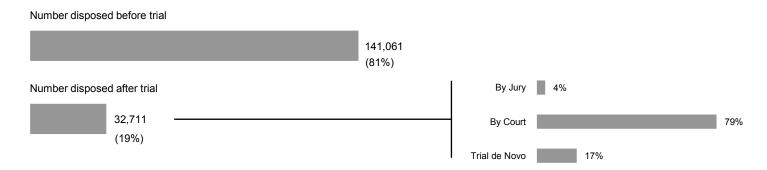


Fiscal Year 2010-11

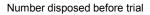


Figure 21: How and at what stage are civil cases resolved?





#### **Limited Civil**





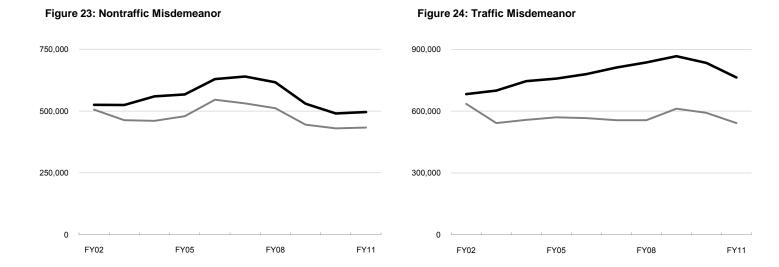
#### **Small Claims**

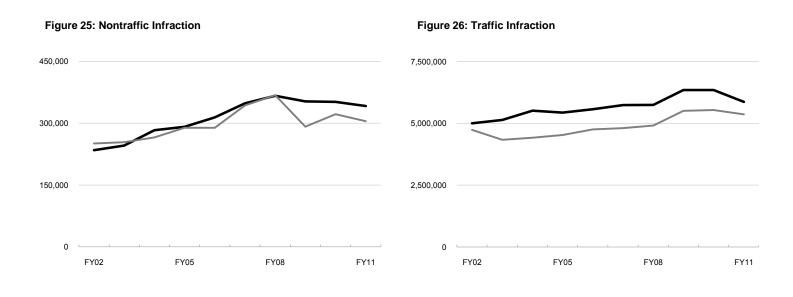
Number disposed before trial



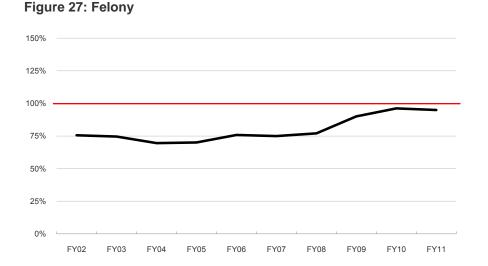
#### Fiscal Years 2001-02 through 2010-11

Get this data Figure 22: Felony 300,000 Filings Dispositions 200,000 100,000 FY02 FY05 FY06 FY07 FY08 FY09 FY10 FY11 FY03 FY04





Get this data



Clearance Rate equals the number of outgoing cases as a percentage of the number of incoming cases. A clearance rate of 100% indicates that the number of cases disposed of in any given year equals the number of cases filed.

Clearance Rate = Dispositions
Filings

Figure 28: Nontraffic Misdemeanor

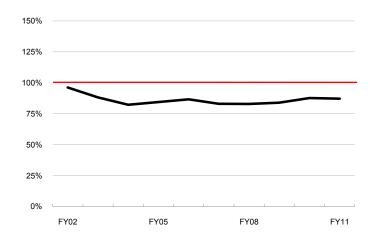


Figure 29: Traffic Misdemeanor

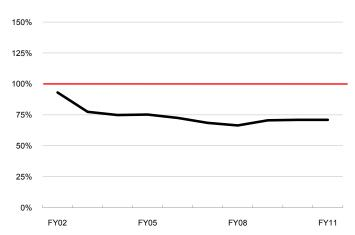


Figure 30: Nontraffic Infraction

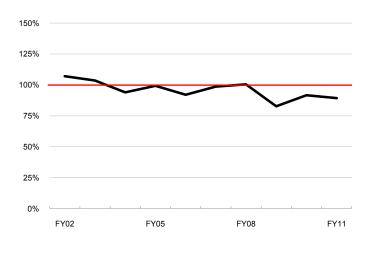
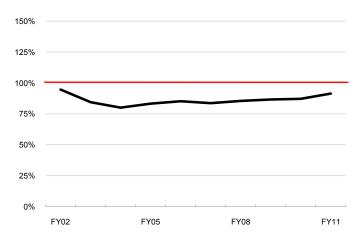


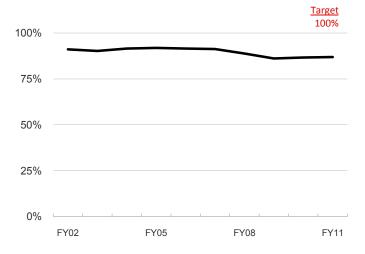
Figure 31: Traffic Infraction



Fiscal Years 2001–02 through 2010–11



Figure 32: Felonies disposed within 12 months



### **Criminal Case Processing Time** (percent of cases disposed within specified periods)

The Standards of Judicial Administration establishes case processing time to disposition goals for different types of criminal cases, which are presented below with the specific time standards and target performance level.

Figure 33: Felonies resulting in bindover or certified pleas

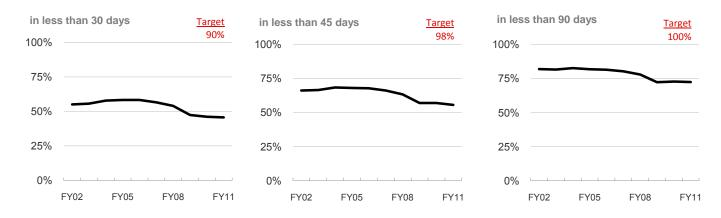


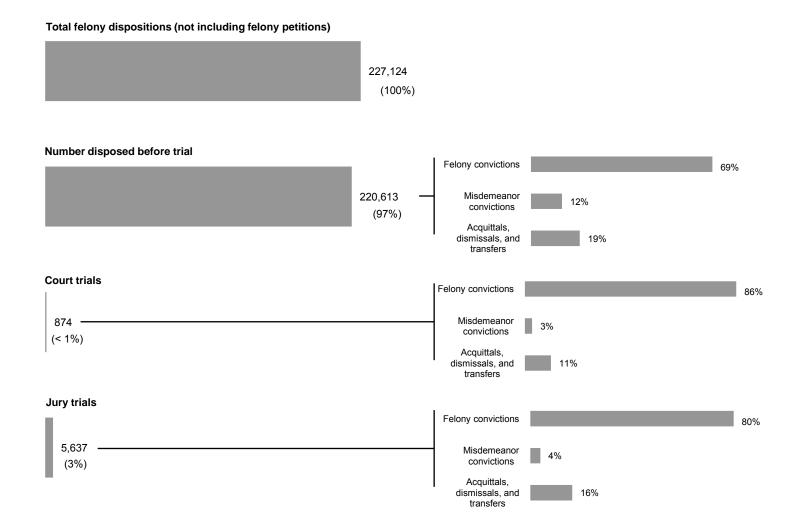
Figure 34: Misdemeanors disposed



Fiscal Year 2010-11



Figure 35: How and at what stage are felony cases resolved?



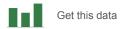
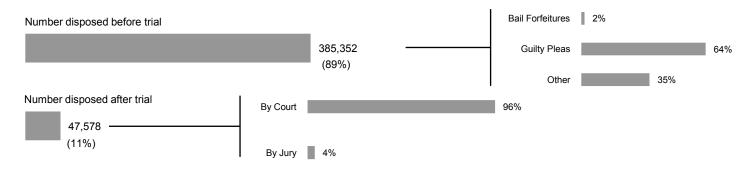
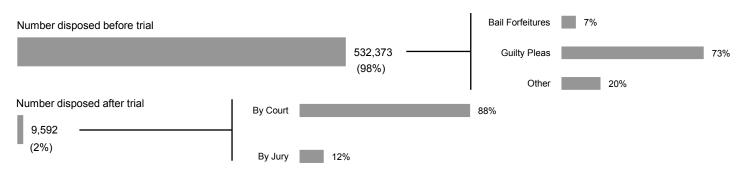


Figure 36: How and at what stage are misdemeanor and infraction cases resolved?

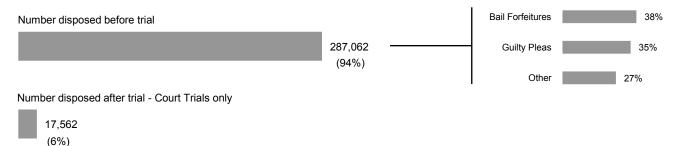
#### **Nontraffic Misdemeanors**



#### **Traffic Misdemeanors**

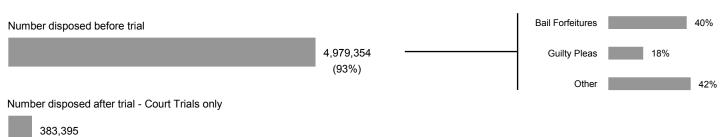


#### **Nontraffic Infractions**



#### **Traffic Infractions**

(7%)



# Family and Juvenile Filings and Dispositions Fiscal Years 2001–02 through 2010–11

# Superior Courts Figures 37–40

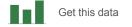




Figure 37: Family Law — Marital

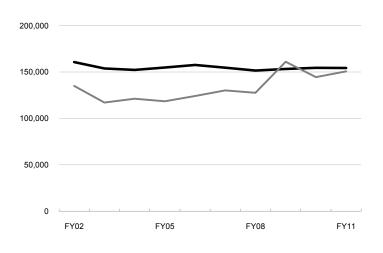


Figure 38: Family Law Petitions

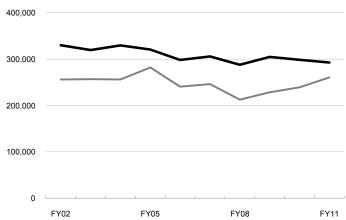


Figure 39: Juvenile Delinquency

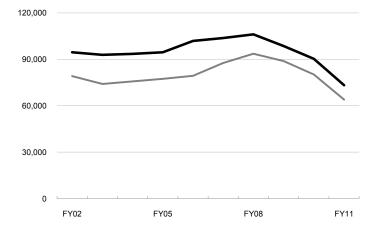
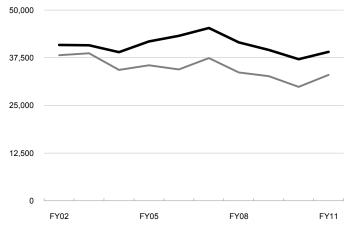
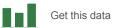


Figure 40: Juvenile Dependency



# CalCourTools: Caseload Clearance Rates Family Law, Juvenile Delinquency, Juvenile Dependency Fiscal Years 2001–02 through 2010–11

# Superior Courts Figures 41–44



Clearance Rate equals the number of outgoing cases as a percentage of the number of incoming cases. A clearance rate of 100% indicates that the number of cases disposed of in any given year equals the number of cases filed.

Figure 41: Family Law — Marital

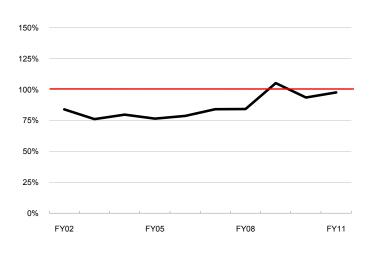


Figure 42: Family Law Petitions

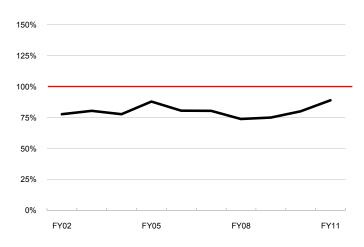


Figure 43: Juvenile Delinquency

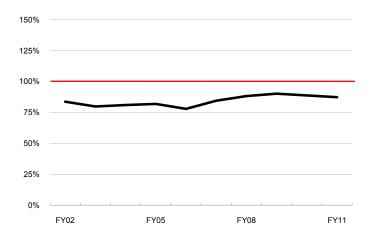
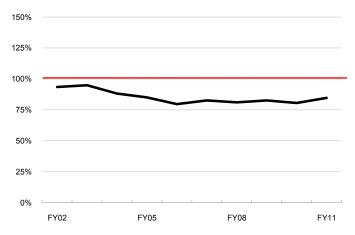
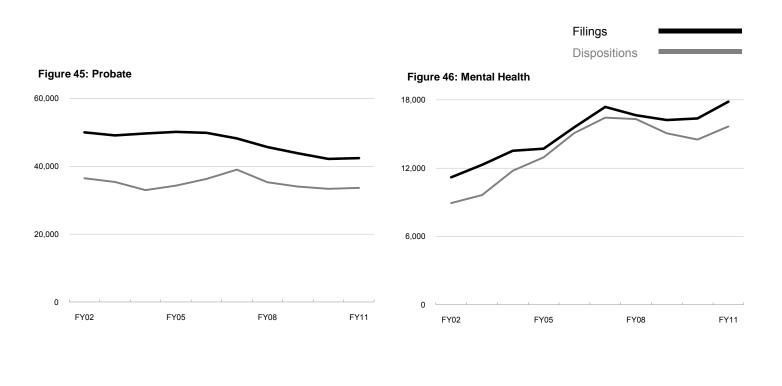
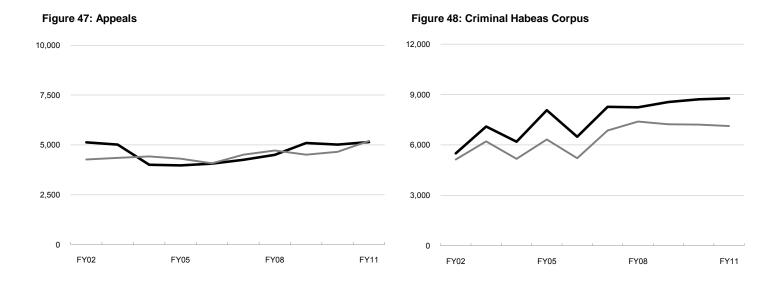


Figure 44: Juvenile Dependency



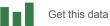






# CalCourTools: Caseload Clearance Rates Probate, Mental Health, Appeals, Habeas Corpus

# Superior Courts Figures 49–52



Fiscal Years 2001-02 through 2010-11

Clearance Rate equals the number of outgoing cases as a percentage of the number of incoming cases. A clearance rate of 100% indicates that the number of cases disposed of in any given year equals the number of cases filed.

Figure 49: Probate

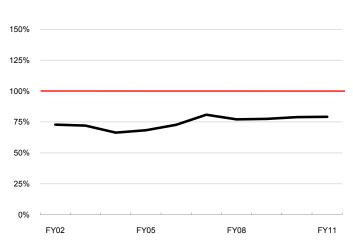


Figure 50: Mental Health

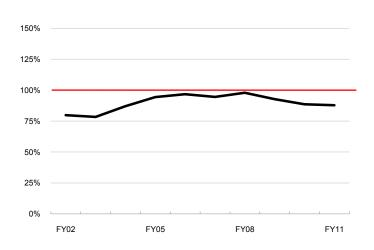


Figure 51: Appeals

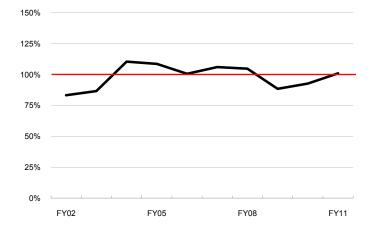
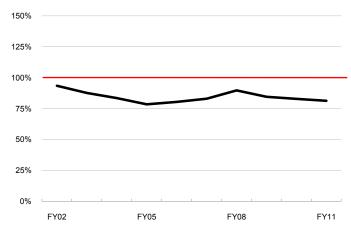


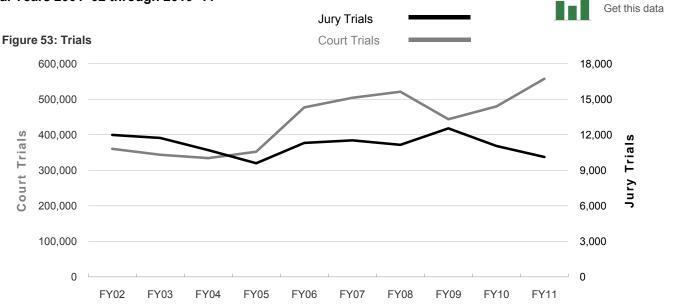
Figure 52: Criminal Habeas Corpus



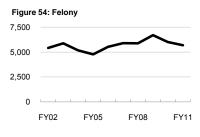
# **Caseflow Management Data Trials By Type of Proceeding**

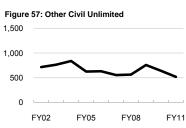
# Superior Courts Figures 53–65

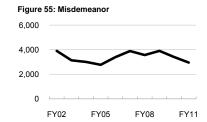
Fiscal Years 2001-02 through 2010-11

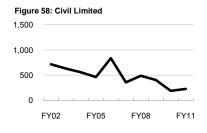


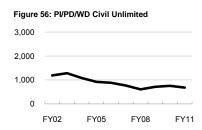
#### **Jury Trials**

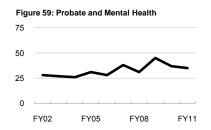




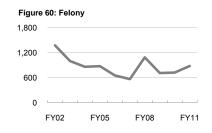


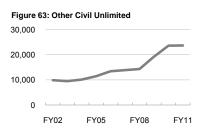


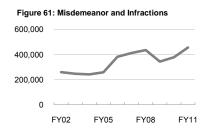


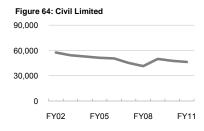


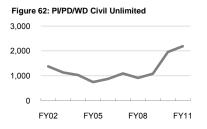
#### **Court Trials**

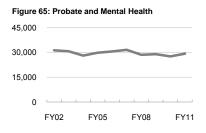












# Trial Court Workload and Resources Judicial Positions and Use of Judicial Assistance

### Superior Courts Figures 66–69

Fiscal Years 2001-02 through 2010-11



#### **Definition of Terms**

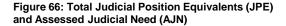
Assessed Judicial Need (AJN): Represents the estimated number of judicial officers needed to handle the workload in the trial courts based on the Judicial Needs Assessment Project. The Judicial Needs Assessment Project was approved by the Judicial Council in 2001 as the methodology for evaluating judicial workload and the need for new judgeships. In 2004, the Judicial Council approved a minor change in the assessment methodology that uses a 3-year average filings data instead of using a single year. The AJN numbers are updated on a 2-year cycle in even-numbered years, and the value for FY 2010-11 represents the recent 2012 update that was presented to the Judicial Council at the October 2012 meeting.

**Judicial Position Equivalents (JPE):** Reflects authorized judicial positions adjusted for vacancies, assistance rendered by the court, and assistance received by the court from assigned judges, temporary judges, commissioners, and referees.

Authorized Judicial Positions (AJP): Number of authorized judgeships, commissioners, and referees.

Authorized Judgeships: Number of judgeships authorized in statute.

**Judicial Assistance Received by Trial Courts:** Includes only assistance rendered by judges through assignments. Does not include assistance rendered by commissioners, referees, and temporary judges (these are included in JPE).



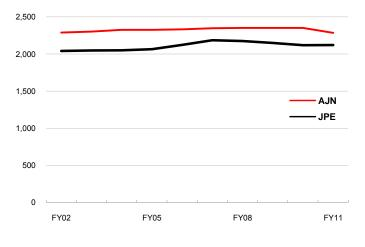


Figure 67: Total Authorized Judicial Positions (AJP) and Assessed Judicial Need (AJN)

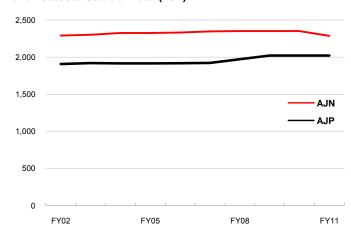


Figure 68: Authorized Judgeships

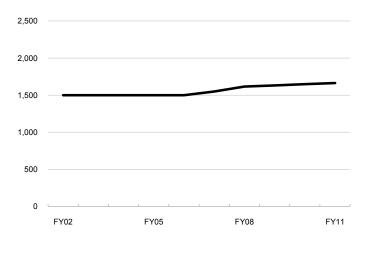
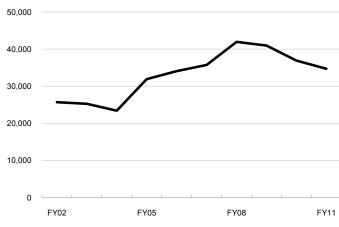


Figure 69: Judicial Assistance Received by Trial Courts (days received)



### Trial Court Workload and Resources New Judgeships

#### **Background**

The number of judges available to serve a given population is an important measure of the public's access to justice. Having a sufficient number of judges ensures that the public will have proper access to justice through the state trial court system, and also enables the court to provide quality of justice to the public.

The California judicial branch uses a weighted caseload method to determine the number of judicial officers needed to manage the work of the courts. The method measures the amount of time that judges spend processing different types of cases, evaluates the amount of time that judges need to spend on these cases, and then calculates the total workload in the court by multiplying filings data by these case weights.

After calculating the total number of judges needed, each court is ranked according to its absolute need for new judgeships—the total number of judgeships needed—and relative need for new judgeships—the percentage that the need represents. These figures are then used to rank the courts to determine how many judges a court should get. Current estimates indicate a statewide shortfall of over 300 judgeships.

In 2006, the California State Legislature created 50 new judgeships in trial courts identified in the Judicial Workload Assessment as having the most urgent need for new judgeships. In 2007, the State Legislature created another 50 judgeships but did not provide funding for these judgeships.

Table 1: New Judgeships Created by the State Legislature

|                | SB 56<br>2006 | AB 159<br>2007* |
|----------------|---------------|-----------------|
| San Bernardino | 8             | 7               |
| Riverside      | 7             | 7               |
| Sacramento     | 5             | 6               |
| Fresno         | 4             | 4               |
| San Joaquin    | 3             | 3               |
| Kern           | 2             | 3               |
| Stanislaus     | 3             | 2               |
| Placer         | 1             | 2               |
| Los Angeles    | 2             | 1               |
| Merced         | 2             | 2               |
| Tulare         | 2             | 2               |
| Orange         | 1             | 1               |
| Solano         | 1             | 1               |
| Sonoma         | 2             | 1               |
| Madera         | 2             | 1               |
| Monterey       | 1             | 1               |
| Shasta         | 1             | 1               |
| Butte          | 1             | 1               |
| Contra Costa   | 1             | 1               |
| Ventura        | 1             | 0               |
| Kings          | 0             | 1               |
| Del Norte      | 0             | 1               |
| Yolo           | 0             | 1               |
| Total          | 50            | 50              |

<sup>\*</sup> AB 159 created 50 new judgeships but did not fund these positions.

# Trial Court Workload and Resources Subordinate Judicial Officer Conversions

Fiscal Years 2007-08 through 2010-11

#### **Background**

California rule of court 10.700 provides for the use of subordinate judicial officers (SJOs) to perform subordinate judicial duties. A presiding judge may also assign a SJO to act as a temporary judge where lawful if the presiding judge determines that it is necessary for the effective administration of justice because of a shortage of judges.

During the 1980s and 1990s, the shortage of judicial positions across the state led many trial courts to create SJO positions to manage their caseloads. The stagnation in the number of new judgeships combined with the growth in the number of SJO positions created an imbalance in many courts, with SJOs spending much of their time working as temporary judges.

To restore the appropriate balance between judges and SJOs in the trial courts, in 2007 the Legislature passed AB 159 which authorized the conversion of 162 SJO positions to judgeships in 25 courts where the judicial workload assessment determined that the number of SJOs exceeded the workload appropriate to SJOs.

Government Code 69615(b)(1)(A) provides for the annual conversion of a maximum of 16 SJO positions to judgeships in the 25 courts identified by the judicial workload assessment.

**Table 2: Subordinate Judicial Officer Conversions** 

|                 | Total Eligible for<br>Conversion | 2007–08 | 2008–09 | 2009–10 | 2010–11 | Positions<br>Remaining for<br>Conversion |
|-----------------|----------------------------------|---------|---------|---------|---------|--|
| Alameda         | 6                                | 0       | 0       | 1       | 2       | 3  |
| Contra Costa    | 6                                | 3       | 0       | 1       |         | 2  |
| El Dorado       | 2                                | 0       | 1       | 0       | 1       | 0  |
| Fresno          | 3                                | 0       | 1       | 0       | 1       | 1  |
| Imperial        | 1                                | 0       | 0       | 0       | 1       | 0  |
| Kern            | 2                                | 0       | 1       | 0       |         | 1  |
| Los Angeles     | 78                               | 4       | 5       | 7       | 7       | 55                                       |
| Marin           | 2                                | 0       | 0       | 0       |         | 2  |
| Merced          | 2                                | 0       | 1       | 0       |         | 1  |
| Napa            | 1                                | 0       | 0       | 0       |         | 1  |
| Orange          | 14                               | 1       | 2       | 2       | 2       | 7  |
| Placer          | 1                                | 0       | 0       | 0       |         | 1  |
| Riverside       | 6                                | 1       | 1       | 0       |         | 4  |
| Sacramento      | 5                                | 1       | 2       | 0       |         | 2  |
| San Diego       | 7                                | 2       | 0       | 0       |         | 5  |
| San Francisco   | 9                                | 1       | 0       | 1       |         | 7  |
| San Luis Obispo | 2                                | 1       | 0       | 0       |         | 1  |
| San Mateo       | 2                                | 0       | 0       | 0       |         | 2  |
| Santa Barbara   | 2                                | 0       | 0       | 2       |         | 0  |
| Santa Cruz      | 1                                | 0       | 0       | 0       |         | 1  |
| Solano          | 3                                | 1       | 2       | 0       |         | 0  |
| Sonoma          | 2                                | 0       | 0       | 1       | 1       | 0  |
| Stanislaus      | 1                                | 0       | 0       | 0       | 1       | 0  |
| Tulare          | 2                                | 0       | 0       | 1       |         | 1  |
| Yolo            | 2                                | 1       | 0       | 0       |         | 1  |
| Total           | 162                              | 16      | 16      | 16      | 16      | 98                                       |

#### JBSIS Courts as of Fiscal Year 2010-11

The following table shows the courts that are submitting data via JBSIS v2.3 (Judicial Branch Statistical Information System) as of the end of fiscal year 2010–11. For updated information, court staff with access to the password-protected Serranus website may log in directly to JBSIS at <a href="http://jbsis.courts.ca.gov">http://jbsis.courts.ca.gov</a>.

|                 | Appellate<br>Court                    | Appellate<br>Division | Limited Civil | Unlimited Civil | Family Law | Felony | Juvenile<br>Delinquency               | Juvenile<br>Dependency | Mental Health | Misdemeanor/<br>Infraction | Probate | Small Claims |
|-----------------|---------------------------------------|-----------------------|---------------|-----------------|------------|--------|---------------------------------------|------------------------|---------------|----------------------------|---------|--------------|
| Superior Court  | 04a                                   | 04b                   | 05a           | 05b             | 06a        | 07c    | 08a                                   | 09a                    | 10a           | 11a                        | 12a     | 13a          |
| Alameda         |                                       |                       | Χ             | Х               | Х          |        | Х                                     | Х                      |               |                            |         | Х            |
| Alpine          | X                                     | Х                     | X             | X               | X          | Х      | X                                     | Х                      | Χ             | Х                          | Х       | X            |
| Calaveras       |                                       |                       | X             | Х               | Х          | X      | X                                     | Х                      | Х             | X                          | Х       | X            |
| Colusa          |                                       |                       | Х             | Х               | Х          |        |                                       |                        |               |                            |         | Х            |
| Contra Costa    |                                       |                       | Х             | Х               | Х          | Х      |                                       |                        |               | X                          | Х       | Х            |
| El Dorado       | Х                                     | Х                     | Х             | Х               | Х          | Х      |                                       |                        | Χ             | Х                          | Х       | Х            |
| Humboldt        | Х                                     | Х                     | Х             | Х               | Х          | Х      | Х                                     | Х                      | Х             | Х                          | Х       | Х            |
| Inyo            |                                       |                       | Х             | Х               | Х          | Х      |                                       |                        |               | Х                          | Х       | Х            |
| Kern            |                                       |                       |               |                 |            | Х      |                                       |                        |               | Х                          |         |              |
| Lake            | X                                     | Х                     | Х             | Х               | Х          | Х      | Х                                     | Х                      | Χ             | Х                          | Х       | Х            |
| Lassen          | X                                     | Х                     | Х             | Х               | Х          | Х      | X                                     | Х                      | Χ             | X                          | Х       | Х            |
| Madera          | X                                     | Х                     | Х             | Х               | Х          | Х      | X                                     | Х                      | Χ             | X                          | Х       | Х            |
| Modoc           | X                                     | Х                     | Х             | Х               | Х          | Х      | X                                     | Х                      | Х             | X                          | Х       | Х            |
| Monterey        | X                                     | Х                     | Х             | Х               | Х          | Х      | X                                     | Х                      | Χ             | X                          | Х       | X            |
| Napa            | X                                     | Х                     | Х             | Х               | Х          | Х      | X                                     | Х                      | Χ             | X                          | Х       | Х            |
| Orange          |                                       |                       |               |                 |            | Х      |                                       |                        |               |                            |         |              |
| Plumas          | X                                     | Х                     | Х             | Х               | Х          | Х      | X                                     | Х                      | Х             | X                          | Х       | X            |
| Riverside       |                                       |                       |               |                 | Х          |        |                                       |                        |               |                            |         |              |
| Sacramento      |                                       |                       |               |                 |            | Х      |                                       |                        |               |                            |         | X            |
| San Benito      | X                                     | Х                     | Х             | Х               | Х          | Х      | X                                     | Х                      | Х             | X                          | Х       | X            |
| San Bernardino  | X                                     | X                     | X             | X               | X          | X      | X                                     | X                      | X             | X                          | X       | X            |
| San Joaquin     |                                       |                       | Х             | Х               | Х          |        |                                       | Х                      | Х             |                            | Х       | Х            |
| San Luis Obispo |                                       |                       |               |                 | X          |        |                                       |                        |               |                            |         |              |
| San Mateo       |                                       |                       |               |                 |            | Х      |                                       |                        |               | X                          |         |              |
| Santa Barbara   |                                       | Х                     | Х             | Х               | Х          | Х      | X                                     | Х                      | Χ             | X                          | X       | X            |
| Santa Clara     |                                       | Х                     | Х             | Х               | Х          | Х      | X                                     | Х                      | Х             | X                          | Х       | X            |
| Santa Cruz      | X                                     | Х                     | Х             | Х               | Х          |        |                                       |                        | Х             |                            | Х       | X            |
| Shasta          |                                       |                       | X             | X               | X          | Х      |                                       |                        |               | Х                          |         | X            |
| Siskiyou        | X                                     | Х                     | X             | X               | X          | X      | X                                     | Х                      | Х             | X                          | Х       | X            |
| Sonoma          | X                                     | X                     | X             | X               | X          | X      | X                                     | X                      | X             | X                          | X       | X            |
| Stanislaus      | X                                     | X                     | X             | X               | X          | X      | X                                     | X                      | X             | X                          | X       | X            |
| Sutter          | X                                     | X                     | X             | X               | X          | X      | X                                     | X                      | X             | X                          | X       | X            |
| Tehama          | X                                     | X                     | X             | X               | X          | X      | X                                     | X                      | X             | X                          | X       | X            |
| Trinity         | X                                     | X                     | X             | X               | X          | X      | X                                     | X                      | X             | X                          | X       | X            |
| Tulare          | X                                     | X                     | X             | X               | X          | X      | X                                     | X                      | X             | X                          | X       | X            |
| Tuolumne        | X                                     | X                     | X             | X               | X          | X      | X                                     | X                      | X             | X                          | X       | X            |
| Ventura         | \ \ \ \ \ \ \ \ \ \ \ \ \ \ \ \ \ \ \ | - ^ -                 | X             | X               | X          | X      |                                       |                        | X             | X                          | X       | X            |
| Yolo            |                                       |                       | X             | X               | X          | X      | X                                     | X                      | X             | X                          | X       | X            |
| Yuba            | X                                     | X                     | X             | X               | X          | X      | \ \ \ \ \ \ \ \ \ \ \ \ \ \ \ \ \ \ \ |                        |               | X                          | X       | X            |
| ı uba           | ^                                     | _ ^                   | ^             | _ ^             | _ ^        | _ ^    |                                       |                        |               | _ ^                        | ^       | _ ^          |

# Appendixes



# Appendix A Courts With Incomplete Data

JBSIS report type 4b Appellate Division Appeals

JBSIS report type 5a Limited Civil
JBSIS report type 5b Unlimited Civil
JBSIS report type 6a Family Law
JBSIS report type 7a/7b/7c Felony

JBSIS report type 10a Mental Health

JBSIS report type 11a Misdemeanors and Infractions

JBSIS report type 12a Probate
JBSIS report type 13a Small Claims

| Court        | Report   | Incomplete Data, Fiscal Year 2010–2011   |
|--------------|--|--|
| Contra Costa | JBSIS report types 8a, 9a  | Reports submitted but no disposition data reported.  |
| Orange       | JBSIS report types 5a, 5b, 13a  JBSIS report types 6a, 10a, 11a, 12a | Reports submitted but do not include detailed breakout of disposition data.  Reports submitted but incomplete or no disposition data reported. |
| Placer       | JBSIS report types 7a, 7b, 11a                                       | Reports submitted but incomplete disposition data reported.  |
| Sierra       | JBSIS report types 5a, 5b, 6a, 8a, 9a,13a                            | Reports submitted but incomplete disposition data reported.  |

# APPENDIX B Supreme Court Glossary

The definitions in this glossary are intended only to provide context and a general understanding of the information in this publication. They are not to be relied on as legal authority or cited as authoritative.

attorney disciplinary proceedings Proceedings concerning possible suspension, disbarment, and public or private reproval of attorneys for alleged violations of law or rules of professional conduct. Other State Bar filings include requests for approval of rule proposals, motions for the admission of attorneys, reports of criminal convictions and other administrative matters relating to the admission and discipline of attorneys. Most matters are resolved by the entry of an order in the Supreme Court adopting the recommendation of the State Bar Court. Requests for approval of a rule may be resolved by an order adopting or denying the request, or a retransfer of the matter to the State Bar, all undertaken by the Court acting at its weekly conference. If the Supreme Court grants review of an attorney disciplinary proceeding, the matter will be handling in the same manner as any case in which review has been granted. The California Rules of Court govern petitions for review of disciplinary matters by the respondent attorney and the State Bar's Office of Chief Trial Counsel. In addition, the Supreme Court may, on its own motion, grant review or return a matter to the State Bar Court for reconsideration.

**automatic appeal** A criminal appeal by operation of law, directly from a superior court to the Supreme Court, upon imposition of a judgment of death.

**civil** Pertaining to an appeal or original proceeding in a case that is neither a criminal nor a juvenile delinquency case.

**criminal** Pertaining to an appeal or original proceeding in a case charging the violation of criminal law.

**depublished opinion** A Court of Appeal opinion that the Court of Appeal has certified for publication but that the Supreme Court, acting under its constitutional power over opinion publication, directs the Reporter of Decisions not to publish in the *Official Reports*, and that may be cited or relied upon only in limited circumstances (see Cal. Rules of Court, rule 8.1115(b)).

**original proceedings** Petitions for writs within the Supreme Court's original jurisdiction. The most common types are mandamus and prohibition, which may relate to either civil or criminal matters, and habeas corpus.

**petition for review** A request for Supreme Court review of a Court of Appeal decision.

**petition for review denied** An order by the Supreme Court declining review of a Court of Appeal decision.

**petition for review granted** An order by the Supreme Court granting review of a Court of Appeal decision.

petition for review granted and held An order by the Supreme Court granting review of a Court of Appeal decision that will be held for final action until a lead case addressing a related issue has been decided by the Supreme Court.

petition for review granted and transferred An order by the Supreme Court granting review of a Court of Appeal summary denial in an original proceeding and transferring review of the case to a Court of Appeal for further proceedings.

#### request for publication or depublication

A case in which the sole relief requested is for the Supreme Court to order that a Court of Appeal decision be either published or depublished.

written opinion The written decision, with reasons stated, that describes and explains the outcome of a Supreme Court case.

# APPENDIX C Courts of Appeal Glossary

The definitions in this glossary are intended only to provide context and a general understanding of the information in this publication. They are not to be relied on as legal authority or cited as authoritative.

**appeal** A proceeding for direct review of a judgment of an appealable order of a trial court. Excludes collateral review by means of an original proceeding. (See "civil appeal" and "criminal appeal.")

**civil appeal** An appeal in a case that is neither a criminal nor a juvenile delinquency case.

**civil original proceeding** Any original proceeding in which the underlying case is not related to a violation of criminal law.

**Court of Appeal** The California court that hears (1) appeals in all noncapital cases in which a superior court has original jurisdiction and (2) appeals under other special circumstances, as prescribed by law.

**criminal appeal** An appeal from the judgment or order in a case charging a violation of criminal law.

**criminal original proceeding** Any original proceeding in which the underlying case is related to a violation of criminal law.

**disposition** Termination of an appeal or original proceeding. Court of Appeal dispositions are either by written opinion or without opinion (with or without a record filed).

**fully briefed appeal** A pending appeal in which all briefs have been filed.

**median time** In a listing where time values are placed in order from shortest to longest, the value with half of the cases above it and half below it.

**90th percentile time** In a listing where time values are placed in order from shortest to longest, the value with 10 percent of the cases above it and 90 percent below it.

**notice filed** The filing of a notice of appeal in the superior court, initiating the appellate process.

original proceedings Cases begun in an appellate court, commonly called writ proceedings. The most common are writs of mandamus and prohibition, usually seeking an order addressed to a lower court, and writs of habeas corpus, usually addressed to a person holding another in official custody. (See "civil original proceeding" and "criminal original proceeding.")

pending appeal An appeal awaiting decision.

**record filed** The filing of the trial court clerk's transcript (copies of documents filed in the case) and the reporter's transcript (the typed version of oral proceedings).

# APPENDIX D Superior Courts Glossary

The definitions in this glossary are intended only to provide context and a general understanding of the information in this publication. They are not to be relied on as legal authority or cited as authoritative.

**appeal** A proceeding for direct review of a civil or criminal judgment from a limited-jurisdiction case, including small claims matters.

**assessed judge need (AJN):** Represents the estimated number of judicial officers needed to handle the workload in the trial courts based on the Judicial Needs Assessment Project.

caseload clearance rate Clearance rates show the number of outgoing cases as a percentage of the number of incoming cases. They measure whether the court is disposing of cases in a timely fashion or whether a backlog of cases is growing.

**commissioner** A subordinate judicial officer, employed by the court, who performs judicial or quasi-judicial duties assigned to him or her. A commissioner may be authorized to decide only limited pretrial issues of fact and law or to conduct complete trials. Commissioners frequently act as temporary judges.

disposition Termination of a proceeding. Civil dispositions before trial include transfers to another trial court, dismissals, summary judgments, and other judgments. Criminal dispositions before trial include transfers to another trial court, sentences after pleas of guilty or no contest, and dismissals. Civil dispositions after trial include entry of judgment after jury trial and court trial. Criminal dispositions after trial include acquittals, grants of probation, and sentences after conviction.

**family law (marital)** Proceedings in which a petition has been filed for dissolution or voiding of a marriage or for legal separation.

family law petitions Family law cases other than marital cases, such as domestic violence petitions and petitions filed by the Department of Child Support Services (DCSS) for reimbursement of child support.

**felony** A criminal case alleging an offense punishable by imprisonment in a state prison or by death.

**filings in civil matters** Civil cases for which complaints or petitions have been filed.

**filings in criminal matters** The number of defendants against whom criminal charges have been filed.

**filings in juvenile matters** The number of minors who are the subjects of petitions.

**judgeship** A judicial position conferring power to exercise the full legal authority of the court in which the judge sits (by selection or assignment). The term "Judgeships," as used in this report, represents the number of positions authorized by law, whether filled or vacant.

judicial position equivalents An estimate of the number of judicial officers who were present and available to conduct court business. The number includes authorized judgeships (adjusted to reflect judicial vacancies and assistance given to other courts) and assistance received from assigned judges, full-time and part-time commissioners and referees, and temporary judges serving by stipulation of the parties.

**judicial positions** The number of judgeships authorized by law, plus positions of referees and commissioners.

juvenile delinquency proceedings Petitions filed under Welfare and Institutions Code section 602, alleging violation of a criminal statute, and petitions filed under Welfare and Institutions Code section 601, alleging that a minor is beyond the control of parents or guardians but has not

violated any law. An *original petition* begins a delinquency proceeding. A *subsequent petition* adds allegations against a minor child who is already subject to the court's jurisdiction.

juvenile dependency proceedings Petitions filed under Welfare and Institutions Code section 300, seeking to make a minor child a ward of the court because of abuse or neglect. An *original petition* begins a dependency proceeding. A *subsequent petition* adds allegations regarding a minor child who is already subject to the court's jurisdiction.

**limited civil** All civil matters with a value of \$25,000 or less, except small claims matters.

mental health proceedings Includes most types of mental health cases, including but not limited to postcertification treatment (W&I 5300), LPS Conservatorship (W&I 5350), narcotics addict (W&I 3050/3051), commitments (PC 2966), mental competency (PC 1368), sexually violent predator (W&I 6600), juvenile (W&I 1800), mentally retarded and dangerous (W&I 6500), and W&I Code, § 4500.

motor vehicle personal injury, death, and property damage Actions for damages in excess of \$25,000 for physical injury to persons and property and actions for wrongful death related to motor vehicle accidents.

**nontraffic infractions** Nontraffic violations of state statutes or local ordinances specified as infractions.

**nontraffic misdemeanors** Misdemeanors including intoxication complaints and violations of the Penal Code, local city and county ordinances, and the Fish and Game Code.

other civil complaints and petitions Cases not covered in any other civil case category, including complaints for declaratory relief only, mechanics' liens, and petitions for partnership and corporate governance. If the requested relief is for money, it must be in excess of \$25,000 to be filed as a general-jurisdiction case.

other mental health proceedings Includes other mental health cases not included in the mental health category as well as noncriminal habeas corpus.

**damage** All actions for damages in excess of \$25,000 for physical injury to persons and property and all actions for wrongful death.

probate and guardianship All probate proceedings, will contests, guardianship and conservatorship proceedings (including conservatorship proceedings under the Lanterman-Petris-Short Act), and petitions to compromise minors' claims (when not part of a pending action or proceeding).

**reduced to misdemeanor** Cases in which a charge originally filed as a felony is disposed of as a misdemeanor.

**referee** A subordinate judicial officer employed by a county to handle matters assigned by the court, such as traffic law violations.

**small claims** All matters filed in small claims court (value of \$7,500 or less in FY 2010-11, but changed to \$10,000 effective January 1, 2012).

**time to disposition** The amount of time it takes a court to dispose of cases within established time frames.

**traffic infractions** Traffic-related violations of state statutes or city or county ordinances specified as infractions, excluding parking violations.

traffic misdemeanors Violations of Vehicle Code § 20002 (hit and run, property damage), 23104 (reckless driving, causing injury), and 23152 (driving und,er the influence of alcohol or drugs) and all other traffic misdemeanors.

**unlimited civil** All civil matters with a value of more than \$25,000.

# **APPENDIX E** — Courts of Appeal Data Tables

# **Summary of Filings**

Fiscal Years 2001-02 through 2010-11

Courts of Appeal
Data for Figures 6-7

|             | Contested matters |        | Records    | Records of appeal |            | l proceedings |            |
|-------------|-------------------|--------|------------|-------------------|------------|---------------|------------|
|             |                   |        | Per        |                   | Per        |               | Per        |
|             | Authorized        |        | authorized |                   | authorized |               | authorized |
| Fiscal year | justices          | Total  | justice    | Total             | justice    | Total         | justice    |
|             | (A)               | (B)    | (C)        | (D)               | (E)        | (F)           | (G)        |
| FY11        | 105               | 23,021 | 219        | 13,950            | 133        | 9,071         | 86         |
| FY10        | 105               | 22,515 | 214        | 13,738            | 131        | 8,777         | 84         |
| FY09        | 105               | 22,030 | 210        | 13,617            | 130        | 8,413         | 80         |
| FY08        | 105               | 23,675 | 225        | 13,970            | 133        | 9,705         | 92         |
| FY07        | 105               | 22,532 | 215        | 13,125            | 125        | 9,407         | 90         |
| FY06        | 105               | 22,150 | 211        | 13,539            | 129        | 8,611         | 82         |
| FY05        | 105               | 21,901 | 209        | 13,227            | 126        | 8,674         | 83         |
| FY04        | 105               | 22,824 | 217        | 14,340            | 137        | 8,484         | 81         |
| FY03        | 105               | 22,043 | 210        | 13,437            | 128        | 8,606         | 82         |
| FY02        | 105               | 22,379 | 213        | 13,925            | 133        | 8,454         | 81         |

#### Column Key:

- (B) D+F. "Total contested matters" means all appeals and original proceedings; it excludes motions to dismiss on clerk's certificate, rehearings, and miscellaneous orders, which do not significantly add to the court's workload.
- (C) B/A.
- (E) D/A.
- (G) F/A.

Fiscal Years 2001-02 through 2010-11

Courts of Appeal
Data for Figures 8–14

# **All Districts**

|      | Total  | Civil | Criminal | Juvenile |
|------|--------|-------|----------|----------|
| FY11 | 13,950 | 4,747 | 6,522    | 2,681    |
| FY10 | 13,738 | 4,539 | 6,549    | 2,650    |
| FY09 | 13,617 | 4,422 | 6,458    | 2,737    |
| FY08 | 13,970 | 4,623 | 6,531    | 2,816    |
| FY07 | 13,125 | 4,262 | 6,224    | 2,639    |
| FY06 | 13,539 | 4,501 | 6,351    | 2,687    |
| FY05 | 13,227 | 4,566 | 6,162    | 2,499    |
| FY04 | 14,340 | 5,211 | 6,490    | 2,639    |
| FY03 | 13,437 | 4,780 | 6,303    | 2,354    |
| FY02 | 13,925 | 5,238 | 6,175    | 2,512    |

| District 1 |  |
|------------|--|
|------------|--|

|      | Total | Civil | Criminal | Juvenile |
|------|-------|-------|----------|----------|
| FY11 | 1,971 | 886   | 759      | 326      |
| FY10 | 1,943 | 864   | 756      | 323      |
| FY09 | 1,861 | 812   | 704      | 345      |
| FY08 | 2,010 | 820   | 851      | 339      |
| FY07 | 2,054 | 846   | 818      | 390      |
| FY06 | 1,973 | 798   | 814      | 361      |
| FY05 | 2,014 | 868   | 806      | 340      |
| FY04 | 2,236 | 1,013 | 793      | 430      |
| FY03 | 2,081 | 895   | 825      | 361      |
| FY02 | 2,148 | 960   | 831      | 357      |

#### District 2

|      | Total | Civil | Criminal | Juvenile |
|------|-------|-------|----------|----------|
| FY11 | 4,687 | 1,852 | 1,913    | 922      |
| FY10 | 4,415 | 1,723 | 1,808    | 884      |
| FY09 | 4,442 | 1,672 | 1,881    | 889      |
| FY08 | 4,761 | 1,931 | 1,884    | 946      |
| FY07 | 3,906 | 1,513 | 1,732    | 661      |
| FY06 | 4,275 | 1,692 | 1,826    | 757      |
| FY05 | 3,931 | 1,647 | 1,690    | 594      |
| FY04 | 4,748 | 2,069 | 1,966    | 713      |
| FY03 | 4,278 | 1,694 | 1,979    | 605      |
| FY02 | 4,585 | 2,071 | 1,856    | 658      |

# District 3

|      | Total | Civil | Criminal | Juvenile |
|------|-------|-------|----------|----------|
| FY11 | 1,709 | 324   | 1,019    | 366      |
| FY10 | 1,750 | 317   | 1,028    | 405      |
| FIIU | 1,750 | 317   | 1,020    | 405      |
| FY09 | 1,715 | 305   | 957      | 453      |
| FY08 | 1,704 | 294   | 1,058    | 352      |
| FY07 | 1,629 | 290   | 985      | 354      |
| FY06 | 1,753 | 357   | 1,002    | 394      |
| FY05 | 1,782 | 406   | 987      | 389      |
| FY04 | 1,679 | 390   | 946      | 343      |
| FY03 | 1,652 | 418   | 908      | 326      |
| FY02 | 1,644 | 458   | 851      | 335      |

# District 4

|      | Total | Civil | Criminal | Juvenile |
|------|-------|-------|----------|----------|
| FY11 | 3,675 | 1,232 | 1,784    | 659      |
| FY10 | 3,515 | 1,173 | 1,744    | 598      |
| FY09 | 3,585 | 1,211 | 1,701    | 673      |
| FY08 | 3,482 | 1,104 | 1,598    | 780      |
| FY07 | 3,513 | 1,157 | 1,541    | 815      |
| FY06 | 3,472 | 1,206 | 1,571    | 695      |
| FY05 | 3,335 | 1,153 | 1,482    | 700      |
| FY04 | 3,313 | 1,244 | 1,423    | 646      |
| FY03 | 3,153 | 1,282 | 1,305    | 566      |
| FY02 | 3.288 | 1.290 | 1.383    | 615      |

# District 5

|      | Total | Civil | Criminal | Juvenile |
|------|-------|-------|----------|----------|
| FY11 | 1,148 | 221   | 597      | 330      |
| FY10 | 1,335 | 246   | 760      | 329      |
| FY09 | 1,249 | 207   | 762      | 280      |
| FY08 | 1,252 | 221   | 713      | 318      |
| FY07 | 1,270 | 210   | 723      | 337      |
| FY06 | 1,256 | 214   | 671      | 371      |
| FY05 | 1,344 | 247   | 744      | 353      |
| FY04 | 1,454 | 228   | 847      | 379      |
| FY03 | 1,383 | 237   | 783      | 363      |
| FY02 | 1,420 | 224   | 812      | 384      |
|      |       |       |          |          |

### **District 6**

| District | U     |       |          |          |
|----------|-------|-------|----------|----------|
|          | Total | Civil | Criminal | Juvenile |
| FY11     | 760   | 232   | 450      | 78       |
| FY10     | 780   | 216   | 453      | 111      |
| FY09     | 765   | 215   | 453      | 97       |
| FY08     | 761   | 253   | 427      | 81       |
| FY07     | 753   | 246   | 425      | 82       |
| FY06     | 810   | 234   | 467      | 109      |
| FY05     | 821   | 245   | 453      | 123      |
| FY04     | 910   | 267   | 515      | 128      |
| FY03     | 890   | 254   | 503      | 133      |
| FY02     | 840   | 235   | 442      | 163      |
|          |       |       |          |          |

Fiscal Years 2001-02 through 2010-11

| - | $\boldsymbol{\nu}$ | <br>cts |
|---|--------------------|---------|

|      | Total | Civil | Criminal | Juvenile |
|------|-------|-------|----------|----------|
| FY11 | 9,071 | 2,122 | 6,533    | 416      |
| FY10 | 8,777 | 2,017 | 6,305    | 455      |
| FY09 | 8,413 | 2,139 | 5,788    | 486      |
| FY08 | 9,705 | 2,444 | 6,701    | 560      |
| FY07 | 9,407 | 2,488 | 6,195    | 724      |
| FY06 | 8,611 | 2,633 | 5,197    | 781      |
| FY05 | 8,674 | 2,517 | 5,339    | 818      |
| FY04 | 8,484 | 2,692 | 4,950    | 842      |
| FY03 | 8,606 | 3,000 | 4,796    | 810      |
| FY02 | 8,454 | 2,881 | 4,779    | 794      |

| ı |
|---|
|   |
|   |
|   |

| D.001.101 | •     |       |          |          |
|-----------|-------|-------|----------|----------|
|           | Total | Civil | Criminal | Juvenile |
| FY11      | 1,298 | 320   | 904      | 74       |
| FY10      | 1,313 | 320   | 931      | 62       |
| FY09      | 1,239 | 381   | 787      | 71       |
| FY08      | 1,426 | 430   | 928      | 68       |
| FY07      | 1,379 | 448   | 843      | 88       |
| FY06      | 1,314 | 456   | 757      | 101      |
| FY05      | 1,361 | 417   | 830      | 114      |
| FY04      | 1,337 | 488   | 731      | 118      |
| FY03      | 1,381 | 554   | 709      | 118      |
| FY02      | 1,293 | 487   | 700      | 106      |

### District 2

|      | Total | Civil | Criminal | Juvenile |
|------|-------|-------|----------|----------|
| FY11 | 3,174 | 896   | 2,140    | 138      |
| FY10 | 3,101 | 816   | 2,100    | 185      |
| FY09 | 2,948 | 842   | 1,958    | 148      |
| FY08 | 3,619 | 984   | 2,426    | 209      |
| FY07 | 3,183 | 978   | 1,962    | 243      |
| FY06 | 3,087 | 1,151 | 1,731    | 205      |
| FY05 | 3,012 | 1,028 | 1,781    | 203      |
| FY04 | 2,982 | 1,083 | 1,672    | 227      |
| FY03 | 3,061 | 1,256 | 1,577    | 228      |
| FY02 | 3,127 | 1,182 | 1,681    | 264      |

# District 3

|      | Total | Civil | Criminal | Juvenile |
|------|-------|-------|----------|----------|
| FY11 | 1,067 | 177   | 829      | 61       |
| FY10 | 979   | 160   | 756      | 63       |
| FY09 | 894   | 160   | 660      | 74       |
| FY08 | 1,056 | 192   | 792      | 72       |
| FY07 | 1,052 | 234   | 752      | 66       |
| FY06 | 855   | 207   | 577      | 71       |
| FY05 | 869   | 218   | 581      | 70       |
| FY04 | 810   | 223   | 517      | 70       |
| FY03 | 884   | 244   | 574      | 66       |
| FY02 | 863   | 214   | 574      | 75       |

# **District 4**

|      | Total | Civil | Criminal | Juvenile |
|------|-------|-------|----------|----------|
| FY11 | 2,076 | 490   | 1,518    | 68       |
| FY10 | 1,954 | 483   | 1,406    | 65       |
| FY09 | 1,946 | 530   | 1,317    | 99       |
| FY08 | 2,103 | 577   | 1,408    | 118      |
| FY07 | 2,243 | 596   | 1,452    | 195      |
| FY06 | 1,990 | 598   | 1,141    | 251      |
| FY05 | 2,019 | 645   | 1,119    | 255      |
| FY04 | 2,012 | 668   | 1,072    | 272      |
| FY03 | 1,945 | 697   | 1,030    | 218      |
| FY02 | 1,880 | 716   | 974      | 190      |

### District 5

|      | Total | Civil | Criminal | Juvenile |
|------|-------|-------|----------|----------|
| FY11 | 991   | 136   | 792      | 63       |
| FY10 | 966   | 144   | 752      | 70       |
| FY09 | 923   | 122   | 729      | 72       |
| FY08 | 985   | 139   | 772      | 74       |
| FY07 | 1,021 | 102   | 809      | 110      |
| FY06 | 939   | 100   | 697      | 142      |
| FY05 | 978   | 92    | 735      | 151      |
| FY04 | 862   | 104   | 626      | 132      |
| FY03 | 864   | 116   | 595      | 153      |
| FY02 | 831   | 146   | 572      | 113      |

### **District 6**

|      | Total | Civil | Criminal | Juvenile |
|------|-------|-------|----------|----------|
| FY11 | 465   | 103   | 350      | 12       |
| FY10 | 464   | 94    | 360      | 10       |
| FY09 | 463   | 104   | 337      | 22       |
| FY08 | 516   | 122   | 375      | 19       |
| FY07 | 529   | 130   | 377      | 22       |
| FY06 | 426   | 121   | 294      | 11       |
| FY05 | 435   | 117   | 293      | 25       |
| FY04 | 481   | 126   | 332      | 23       |
| FY03 | 471   | 133   | 311      | 27       |
| FY02 | 460   | 136   | 278      | 46       |
|      |       |       |          |          |

|              | Total       | Total cases |                    | Affirmance |        |         |          |            |        | rsed    | Dismi  | ssed    |
|--------------|-------------|-------------|--------------------|------------|--------|---------|----------|------------|--------|---------|--------|---------|
|              |             |             | To                 | tal        | Fι     | ıll     | With mod | dification |        |         |        |         |
| Fiscal year  | Number      | Percent     | Number             | Percent    | Number | Percent | Number   | Percent    | Number | Percent | Number | Percent |
|              | (A)         | (B)         | (C)                | (D)        | (E)    | (F)     | (G)      | (H)        | (1)    | (J)     | (K)    | (L)     |
|              |             |             |                    |            |        |         |          |            |        |         |        |         |
| Total appea  | ls          |             |                    |            |        |         |          |            |        |         |        |         |
| FY11         | 10,093      | 100%        | 8,843              | 88%        | 6,869  | 68%     | 1,974    | 20%        | 969    | 10%     | 281    | 3%      |
| FY10         | 10,022      | 100%        | 8,743              | 87%        | 7,001  | 70%     | 1,742    | 17%        | 990    | 10%     | 289    | 3%      |
| FY09         | 10,574      | 100%        | 9,132              | 86%        | 7,449  | 70%     | 1,683    | 16%        | 1,068  | 10%     | 374    | 4%      |
| Criminal ap  | peals by de | efendants   | <b>;</b>           |            |        |         |          |            |        |         |        |         |
| FY11         | 5,143       | 100%        | 4,830              | 94%        | 3,402  | 66%     | 1,428    | 28%        | 232    | 5%      | 81     | 2%      |
| FY10         | 5,125       | 100%        | 4,820              | 94%        | 3,598  | 70%     | 1,222    | 24%        | 226    | 4%      | 79     | 2%      |
| FY09         | 5,299       | 100%        | 4,985              | 94%        | 3,836  | 72%     | 1,149    | 22%        | 215    | 4%      | 99     | 2%      |
|              |             |             |                    |            |        |         |          |            |        |         |        |         |
| Criminal ap  | peals by p  | rosecutio   | n                  |            |        |         |          |            |        |         |        |         |
| FY11         | 176         | 100%        | 99                 | 56%        | 56     | 32%     | 43       | 24%        | 73     | 41%     | 4      | 2%      |
| FY10         | 153         | 100%        | 86                 | 56%        | 73     | 48%     | 13       | 8%         | 63     | 41%     | 4      | 3%      |
| FY09         | 185         | 100%        | 113                | 61%        | 91     | 49%     | 22       | 12%        | 67     | 36%     | 5      | 3%      |
| Civil appeal | ls          |             |                    |            |        |         |          |            |        |         |        |         |
| FY11         | 3,023       | 100%        | 2,380              | 79%        | 2,088  | 69%     | 292      | 10%        | 544    | 18%     | 99     | 3%      |
| FY10         | 2,960       | 100%        | 2,317              | 78%        | 2,031  | 69%     | 286      | 10%        | 549    | 19%     | 94     | 3%      |
| FY09         | 3,226       | 100%        | 2,495              | 77%        | 2,193  | 68%     | 302      | 9%         | 625    | 19%     | 106    | 3%      |
| Juvenile ap  | neals (crim | ninal viola | tion) <sup>a</sup> |            |        |         |          |            |        |         |        |         |
| FY11         | 573         | 100%        | 525                | 92%        | 378    | 66%     | 147      | 26%        | 41     | 7%      | 7      | 1%      |
| FY10         | 566         | 100%        | 510                | 90%        | 349    | 62%     | 161      | 28%        | 50     | 9%      | 6      | 1%      |
| FY09         | 558         | 100%        | 516                | 92%        | 377    | 68%     | 139      | 25%        | 34     | 6%      | 8      | 1%      |
|              |             |             |                    |            |        |         |          |            |        |         |        |         |
| Other juven  | ile appeals | b           |                    |            |        |         |          |            |        |         |        |         |
| FY11         | 1,178       | 100%        | 1009               | 86%        | 945    | 80%     | 64       | 5%         | 79     | 7%      | 90     | 8%      |
| FY10         | 1,218       | 100%        | 1010               | 83%        | 950    | 78%     | 60       | 5%         | 102    | 8%      | 106    | 9%      |
| FY09         | 1,306       | 100%        | 1023               | 78%        | 952    | 73%     | 71       | 5%         | 127    | 10%     | 156    | 12%     |

#### Column Key:

- (A) C + I + K. Total does not match that in column E of Table 1 because of missing data. Percentages are calculated based on totals shown in column A.
- (B) D + J + L. Components may not add to total because of rounding.

#### Notes:

- <sup>a</sup> Juvenile appeals filed under Welf. & Inst. Code, § 602, alleging violation of a criminal statute.
- <sup>b</sup> Juvenile appeals filed under Welf. & Inst. Code, § 300 or § 601. These cases do not involve violations of criminal statutes.

# Fiscal Year 2010-11

| District  | Total | Civil Appeals | Criminal<br>Appeals | Juvenile<br>Appeals | Original Proceedings |
|-----------|-------|---------------|---------------------|---------------------|----------------------|
| Statewide | 9%    | 18%           | 4%                  | 4%                  | 16%                  |
| First     | 11%   | 22%           | 4%                  | 5%                  | 11%                  |
| Second    | 9%    | 17%           | 4%                  | 3%                  | 27%                  |
| Third     | 8%    | 26%           | 3%                  | 4%                  | 24%                  |
| Fourth    | 9%    | 16%           | 6%                  | 5%                  | 13%                  |
| Fifth     | 4%    | 12%           | 2%                  | 1%                  | 5%                   |
| Sixth     | 9%    | 17%           | 5%                  | 12%                 | 14%                  |

# **APPENDIX F** — Superior Court Statewide Data Tables

#### **Caseloads and Authorized Judicial Positions**

Fiscal Years 2001-02 through 2010-11

Superior Courts
Data for Figures 1–2

|             |           | Fili       | ngs          | Dispo     | sitions      |
|-------------|-----------|------------|--------------|-----------|--------------|
|             |           |            |              |           |              |
|             | Judicial  |            | Per judicial |           | Per judicial |
| Fiscal year | positions | Total      | position     | Total     | position     |
|             | (A)       | (B)        | (C)          | (E)       | (F)          |
| FY11        | 2,022     | 9,425,508  | 4,661        | 8,595,440 | 4,251        |
| FY10        | 2,022     | 10,076,550 | 4,983        | 8,783,300 | 4,344        |
| FY09        | 2,022     | 10,255,913 | 5,072        | 8,768,289 | 4,336        |
| FY08        | 1,972     | 9,591,883  | 4,864        | 7,989,033 | 4,051        |
| FY07        | 1,922     | 9,467,092  | 4,926        | 7,891,831 | 4,106        |
| FY06        | 1,917     | 9,171,190  | 4,784        | 7,775,925 | 4,056        |
| FY05        | 1,915     | 8,926,004  | 4,662        | 7,505,112 | 3,920        |
| FY04        | 1,914     | 9,020,431  | 4,713        | 7,378,846 | 3,855        |
| FY03        | 1,919     | 8,570,030  | 4,467        | 7,304,883 | 3,807        |
| FY02        | 1,906     | 8,414,840  | 4,415        | 7,825,606 | 4,105        |

#### Column Key:

- (A) Judicial positions include authorized commissioners and referees in addition to the number of judges authorized for the court. The 50 new judgeships authorized but not funded by Assembly Bill 159, effective January 2008, are included in column A.
- (C) B / A.
- (F) E / A.

#### Note:

Dispositions are underreported due to incomplete data from some courts. See Appendix A for more details.

|                |                              |   | ι                                   | Jnlimited Civil                 |   |                                   |                         |                        |
|----------------|------------------------------|---|-------------------------------------|---------------------------------|---|-----------------------------------|-------------------------|------------------------|
| Fiscal<br>Year | Total<br>Civil<br><i>(A)</i> | Total<br>Unlimited<br>Civil<br><i>(B)</i> | Motor<br>Vehicle<br>PI/PD/WD<br>(C) | Other<br>PI/PD/WD<br><i>(D)</i> | Other Civil<br>Complaints<br>& Petitions<br>(E) | Small<br>Claims<br>Appeals<br>(F) | Limited<br>Civil<br>(G) | Small<br>Claims<br>(H) |
| Filings        |                              |   |                                     |                                 |   |                                   |                         |                        |
| FY11           | 1,085,189                    | 204,178                                   | 27,803                              | 21,646                          | 147,096   | 7,633                             | 688,434                 | 192,577                |
| FY10           | 1,152,928                    | 220,633                                   | 28,964                              | 20,928                          | 162,298   | 8,443                             | 720,308                 | 211,987                |
| FY09           | 1,227,779                    | 211,555                                   | 28,945                              | 21,142                          | 152,262   | 9,206                             | 783,883                 | 232,341                |
| FY08           | 1,096,959                    | 182,815                                   | 28,431                              | 20,684                          | 124,696   | 9,004                             | 686,903                 | 227,241                |
| FY07           | 954,183                      | 169,723                                   | 29,830                              | 20,875                          | 110,335   | 8,683                             | 560,069                 | 224,391                |
| FY06           | 912,923                      | 173,079                                   | 31,390                              | 21,338                          | 111,270   | 9,081                             | 503,326                 | 236,518                |
| FY05           | 901,377                      | 156,697                                   | 28,661                              | 20,113                          | 107,923   | 9,640                             | 478,954                 | 256,086                |
| FY04           | 961,299                      | 165,582                                   | 33,121                              | 23,111                          | 109,350   | 10,793                            | 511,621                 | 284,096                |
| FY03           | 1,026,035                    | 191,316                                   | 49,756                              | 26,941                          | 114,619   | 11,044                            | 519,571                 | 315,148                |
| FY02           | 1,028,598                    | 204,100                                   | 52,809                              | 27,404                          | 123,887   | 11,568                            | 505,333                 | 319,165                |
| Dispositio     | ns                           |   |                                     |                                 |   |                                   |                         |                        |
| FY11           | 1,154,503                    | 197,822                                   | 28,060                              | 19,884                          | 144,065   | 5,813                             | 754,487                 | 202,194                |
| FY10           | 1,113,649                    | 195,378                                   | 27,294                              | 18,821                          | 142,446   | 6,817                             | 703,350                 | 214,921                |
| FY09           | 1,113,499                    | 176,219                                   | 26,123                              | 18,583                          | 124,894   | 6,619                             | 711,169                 | 226,111                |
| FY08           | 904,672                      | 153,299                                   | 26,402                              | 20,572                          | 100,131   | 6,194                             | 533,091                 | 218,282                |
| FY07           | 871,428                      | 142,476                                   | 26,514                              | 18,252                          | 91,225  | 6,485                             | 510,833                 | 218,119                |
| FY06           | 866,559                      | 145,553                                   | 27,995                              | 18,049                          | 92,579  | 6,930                             | 474,293                 | 246,713                |
| FY05           | 870,090                      | 138,565                                   | 28,922                              | 19,429                          | 90,214  | 7,672                             | 470,673                 | 253,180                |
| FY04           | 950,520                      | 163,976                                   | 45,174                              | 24,908                          | 93,894  | 9,020                             | 498,598                 | 278,926                |
| FY03           | 976,647                      | 169,321                                   | 48,493                              | 24,848                          | 95,980  | 9,380                             | 495,408                 | 302,538                |
| FY02           | 949,744                      | 158,437                                   | 43,892                              | 22,926                          | 91,619  | 8,736                             | 479,339                 | 303,232                |
| Caseload       | Clearance Rate               |   |                                     |                                 |   |                                   |                         |                        |
| FY11           | 106%                         | 97%                                       | 101%                                | 92%                             | 98%   | 76%                               | 110%                    | 105%                   |
| FY10           | 97%                          | 89%                                       | 94%                                 | 90%                             | 88%   | 81%                               | 98%                     | 101%                   |
| FY09           | 91%                          | 83%                                       | 90%                                 | 88%                             | 82%   | 72%                               | 91%                     | 97%                    |
| FY08           | 82%                          | 84%                                       | 93%                                 | 99%                             | 80%   | 69%                               | 78%                     | 96%                    |
| FY07           | 91%                          | 84%                                       | 89%                                 | 87%                             | 83%   | 75%                               | 91%                     | 97%                    |
| FY06           | 95%                          | 84%                                       | 89%                                 | 85%                             | 83%   | 76%                               | 94%                     | 104%                   |
| FY05           | 97%                          | 88%                                       | 101%                                | 97%                             | 84%   | 80%                               | 98%                     | 99%                    |
| FY04           | 99%                          | 99%                                       | 136%                                | 108%                            | 86%   | 84%                               | 97%                     | 98%                    |
| FY03           | 95%                          | 89%                                       | 97%                                 | 92%                             | 84%   | 85%                               | 95%                     | 96%                    |
| FY02           | 92%                          | 78%                                       | 83%                                 | 84%                             | 74%   | 76%                               | 95%                     | 95%                    |

#### Column Key:

- (A) Sum of C through H.
- (B) Sum of C through F.
- (E) Civil complaints and petitions not specified in columns C and D. Prior to the 2004 Court Statistics Report, this case type included miscellaneous family law petitions, which are now reported in the Family and Juvenile section.

### Fiscal Years 2001-02 through 2010-11

| General civil unlimite<br>disposed of in less<br>than _ months |     | ess |     |     |     | Unlawful detainers<br>disposed of in less than<br>_ months |     | Small claims<br>disposed of in less than<br>_ months |     |     |
|--|-----|-----|-----|-----|-----|--|-----|--|-----|-----|
| Fiscal year  | 12  | 18  | 24  | 12  | 18  | 24   | 30  | 45   | 70  | 90  |
|  | (A) | (B) | (C) | (D) | (E) | (F)  | (G) | (H)  | (1) | (J) |
| FY11   | 70% | 85% | 92% | 86% | 95% | 98%  | 54% | 72%  | 62% | 74% |
| FY10   | 72% | 87% | 93% | 88% | 97% | 99%  | 56% | 75%  | 61% | 73% |
| FY09   | 70% | 86% | 92% | 91% | 98% | 99%  | 48% | 67%  | 61% | 74% |
| FY08   | 70% | 86% | 93% | 94% | 97% | 98%  | 55% | 75%  | 59% | 75% |
| FY07   | 67% | 84% | 92% | 93% | 97% | 98%  | 58% | 76%  | 64% | 78% |
| FY06   | 68% | 85% | 91% | 87% | 94% | 96%  | 59% | 76%  | 65% | 76% |
| FY05   | 64% | 83% | 91% | 83% | 91% | 94%  | 60% | 78%  | 71% | 81% |
| FY04   | 65% | 83% | 91% | 86% | 93% | 96%  | 60% | 78%  | 71% | 83% |
| FY03   | 65% | 84% | 92% | 89% | 95% | 97%  | 60% | 78%  | 75% | 86% |
| FY02   | 65% | 84% | 92% | 88% | 95% | 97%  | 58% | 77%  | 77% | 88% |

#### Column Key:

(G), (H) Includes only

Includes only limited jurisdiction civil unlawful detainers.

# Caseflow Management Data Stage of Case at Disposition — Civil

Superior Courts
Data for Figure 21

Fiscal Year 2010-11

| Unlimited Civil |                    | _                     | Before Tr                                | After Trial           |         |          |                  |
|-----------------|--------------------|-----------------------|--|-----------------------|---------|----------|------------------|
|                 | Total<br>Filings   | Total<br>Dispositions | Dismissal for<br>Delay in<br>Prosecution | Other<br>Before Trial | By Jury | By Court | Trial de<br>Novo |
| STATEWIDE       | 204,178            | 197,822               | 7,104                                    | 133,957               | 1,204   | 25,797   | 5,710            |
| Dispositi       | ons Before Trial   | 141,061               |  |                       |         |          |                  |
| Dispos          | itions After Trial | 32,711                |  |                       | 4%      | 79%      | 17%              |

| Limited Civil |                   | _                     | Before Trial                             |                       | After Trial |          |
|---------------|-------------------|-----------------------|--|-----------------------|-------------|----------|
|               | Total<br>Filings  | Total<br>Dispositions | Dismissal for<br>Delay in<br>Prosecution | Other<br>Before Trial | By Jury     | By Court |
| STATEWIDE     | 688,434           | 754,487               | 19,853                                   | 558,427               | 228         | 46,417   |
| Disposition   | ons Before Trial  | 578,280               |  |                       |             |          |
| Disposi       | tions After Trial | 46,645                |  |                       | 0%          | 100%     |

| Small Claims |                  | _                     | Before Tr                                | rial                  |             |
|--------------|------------------|-----------------------|--|-----------------------|-------------|
|              | Total<br>Filings | Total<br>Dispositions | Dismissal for<br>Delay in<br>Prosecution | Other<br>Before Trial | After Trial |
| STATEWIDE    | 192,577          | 202,194               | 18,260                                   | 57,746                | 107,590     |
| Dispositio   | ns Before Trial  | 76,006                |  |                       |             |
| Disposit     | ions After Trial | 107,590               |  |                       |             |

**Notes:** Other Before Trial includes other dismissals and transfers, summary judgments and all other judgments before trial.

|   | Total             |          | Nontraff     | ic          | Traffic      |             |
|---|-------------------|----------|--------------|-------------|--------------|-------------|
| Fiscal year                             | Total<br>Criminal | Felonies | Misdemeanors | Infractions | Misdemeanors | Infractions |
| , | (A)               | (B)      | (C)          | (D)         | (E)          | (F)         |
|   | , ,               | , ,      | · , ,        | , ,         | · · ·        | · /         |
| Filings                                 |                   |          |              |             |              |             |
| FY11                                    | 7,706,941         | 241,069  | 496,189      | 341,549     | 763,068      | 5,865,066   |
| FY10                                    | 8,270,991         | 248,420  | 490,131      | 351,703     | 833,719      | 6,347,018   |
| FY09                                    | 8,358,300         | 261,768  | 529,399      | 352,893     | 866,702      | 6,347,538   |
| FY08                                    | 7,832,780         | 272,764  | 616,597      | 366,440     | 836,491      | 5,740,488   |
| FY07                                    | 7,825,391         | 289,230  | 639,623      | 348,193     | 811,425      | 5,736,920   |
| FY06                                    | 7,581,211         | 289,852  | 629,415      | 314,194     | 780,102      | 5,567,648   |
| FY05                                    | 7,337,186         | 285,788  | 567,331      | 291,160     | 758,208      | 5,434,699   |
| FY04                                    | 7,371,646         | 271,754  | 559,333      | 283,047     | 745,279      | 5,512,233   |
| FY03                                    | 6,863,562         | 263,321  | 524,547      | 245,745     | 699,581      | 5,130,368   |
| FY02                                    | 6,688,430         | 249,268  | 525,129      | 234,568     | 682,715      | 4,996,750   |
|   |                   |          |              |             |              |             |
| Dispositions                            |                   |          |              |             |              |             |
| FY11                                    | 6,871,139         | 228,871  | 432,930      | 304,624     | 541,965      | 5,362,749   |
| FY10                                    | 7,116,249         | 238,747  | 429,715      | 321,855     | 591,713      | 5,534,219   |
| FY09                                    | 7,082,731         | 235,399  | 444,480      | 291,589     | 612,022      | 5,499,241   |
| FY08                                    | 6,553,253         | 210,035  | 511,238      | 368,005     | 555,829      | 4,908,146   |
| FY07                                    | 6,452,279         | 216,701  | 531,267      | 343,268     | 555,960      | 4,805,083   |
| FY06                                    | 6,370,261         | 219,478  | 545,980      | 289,052     | 565,930      | 4,749,821   |
| FY05                                    | 6,063,700         | 200,110  | 479,108      | 288,721     | 570,002      | 4,525,759   |
| FY04                                    | 5,886,617         | 188,850  | 460,360      | 265,769     | 557,567      | 4,414,071   |
| FY03                                    | 5,785,918         | 196,110  | 462,758      | 254,143     | 542,138      | 4,330,769   |
| FY02                                    | 6,312,348         | 188,215  | 505,562      | 250,917     | 635,509      | 4,732,145   |
|   | , ,               | ,        | ,            | •           | •            | , ,         |
| Caseload Clear                          | ance Rate         |          |              |             |              |             |
| FY11                                    | 89%               | 95%      | 87%          | 89%         | 71%          | 91%         |
| FY10                                    | 86%               | 96%      | 88%          | 92%         | 71%          | 87%         |
| FY09                                    | 85%               | 90%      | 84%          | 83%         | 71%          | 87%         |
| FY08                                    | 84%               | 77%      | 83%          | 100%        | 66%          | 86%         |
| FY07                                    | 82%               | 75%      | 83%          | 99%         | 69%          | 84%         |
| FY06                                    | 84%               | 76%      | 87%          | 92%         | 73%          | 85%         |
| FY05                                    | 83%               | 70%      | 84%          | 92%         | 75%          | 83%         |
| FY04                                    | 80%               | 69%      | 82%          | 94%         | 75%          | 80%         |
| FY03                                    |                   |          |              |             |              |             |
|   | 84%               | 74%      | 88%          | 103%        | 77%          | 84%         |
| FY02                                    | 94%               | 76%      | 96%          | 107%        | 93%          | 95%         |

#### Column Key:

<sup>(</sup>A) Sum of B through F.

<sup>(</sup>B) Since 2001, a felony is counted as one filing and one disposition for each defendant throughout all stages of criminal proceedings. This change eliminated the double counting of defendants who were held to answer, certified on guilty pleas, or waived preliminary hearings, and it reduced the numbers of filings and dispositions reported.

#### Fiscal Years 2001-02 through 2010-11

|             | Felonies<br>disposed of<br>in less than | •   | es resulting in bi<br>or certified pleas<br>n less than _ day | S   | Misdemeanors disposed of in less than _ days |     |     |  |
|-------------|---|-----|---|-----|--|-----|-----|--|
| Fiscal year | 12 months                               | 30  | 45  | 90  | 30   | 90  | 120 |  |
|             | (A)                                     | (B) | (C)   | (D) | (E)  | (F) | (G) |  |
| FY10        | 87%                                     | 46% | 56%   | 72% | 63%  | 79% | 83% |  |
| FY09        | 87%                                     | 46% | 57%   | 73% | 62%  | 78% | 83% |  |
| FY08        | 86%                                     | 47% | 57%   | 72% | 64%  | 80% | 85% |  |
| FY07        | 89%                                     | 54% | 63%   | 78% | 70%  | 85% | 88% |  |
| FY06        | 91%                                     | 57% | 66%   | 80% | 71%  | 86% | 90% |  |
| FY05        | 92%                                     | 58% | 68%   | 81% | 72%  | 86% | 90% |  |
| FY04        | 92%                                     | 58% | 68%   | 82% | 70%  | 86% | 90% |  |
| FY03        | 92%                                     | 58% | 68%   | 83% | 70%  | 87% | 91% |  |
| FY02        | 90%                                     | 56% | 66%   | 82% | 70%  | 87% | 91% |  |
| FY01        | 91%                                     | 55% | 66%   | 82% | 69%  | 87% | 91% |  |

#### Column Key:

(A) This column consists only of cases where defendants were held to answer or were certified on guilty pleas.

Processing time is based on time from first appearance in limited jurisdiction court to final disposition.

(D) Based on the time from filing of the initial complaint to certified plea, bindover, or dismissal at or before

(B)–(D) Based on the time from filing of the initial complaint to certified plea, b preliminary hearing.

Fiscal Year 2010-11

|           |                    |         | Man                | ner of Disposition      | n   |
|-----------|--------------------|---------|--------------------|-------------------------|---|
|           |                    |         | Felony convictions | Misdemeanor convictions | Acquittals,<br>dismissals, and<br>transfers |
| STATEWIDE |                    | 227,124 | 158,396            | 26,504                  | 42,224                                      |
|           | Stage of Dispositi | ion     |                    |                         |   |
|           | Before Trial       | 220,613 | 153,153            | 26,256                  | 41,204                                      |
|           | After Court Trial  | 874     | 755                | 26                      | 93  |
|           | After Jury Trial   | 5,637   | 4,488              | 222                     | 927   |
|           | Before Trial       | 97%     | 69%                | 12%                     | 19%   |
|           | After Court Trial  | < 1%    | 86%                | 3%                      | 11%   |
|           | After Jury Trial   | 2%      | 80%                | 4%                      | 16%   |

**Note:** Does not include disposition of felony petitions, which are reported only by JBSIS courts and are only classified as a disposition before hearing or after hearing.

# Caseflow Management Data Stage of Case at Disposition — Misdemeanors and Infractions Fiscal Year 2010-11

Superior Courts
Data for Figure 36

#### **Nontraffic Misdemeanors**

|           |                     | ,       |                  |              | After Trial |          |         |
|-----------|---------------------|---------|------------------|--------------|-------------|----------|---------|
|           |                     |         | Bail Forfeitures | Guilty Pleas | Other       | By Court | By Jury |
| STATEWIDE | 496,189             | 432,930 | 6,270            | 244,921      | 134,161     | 45,814   | 1,764   |
| Disposit  | ions Before Trial   | 385,352 | 2%               | 64%          | 35%         |          |         |
| Dispos    | sitions After Trial | 47,578  |                  |              |             | 96%      | 4%      |

#### **Traffic Misdemeanors**

|           |                       |         |                  |              | After T | rial     |         |
|-----------|-----------------------|---------|------------------|--------------|---------|----------|---------|
|           |                       |         | Bail Forfeitures | Guilty Pleas | Other   | By Court | By Jury |
| STATEWIDE | 763,068               | 541,965 | 39,217           | 387,032      | 106,124 | 8,398    | 1,194   |
| Dispo     | sitions Before Trial  | 532,373 | 7%               | 73%          | 20%     |          |         |
| Disp      | oositions After Trial | 9,592   |                  |              |         | 88%      | 12%     |

#### **Nontraffic Infractions**

|           |                     | -       | E                |              | After Trial |          |
|-----------|---------------------|---------|------------------|--------------|-------------|----------|
|           |                     |         | Bail Forfeitures | Guilty Pleas | Other       | By Court |
| STATEWIDE | 341,549             | 304,624 | 108,537          | 100,089      | 78,436      | 17,562   |
|           |                     |         |                  |              |             |          |
| Disposit  | ions Before Trial   | 287,062 | 38%              | 35%          | 27%         |          |
| Dispos    | sitions After Trial | 17,562  |                  |              |             |          |

#### **Traffic Infractions**

|           |                      |           | E                | After Trial  |           |          |
|-----------|----------------------|-----------|------------------|--------------|-----------|----------|
|           |                      |           | Bail Forfeitures | Guilty Pleas | Other     | By Court |
| STATEWIDE | 5,865,066            | 5,362,749 | 1,995,831        | 887,286      | 2,096,237 | 383,395  |
| Dispos    | itions Before Trial  | 4,979,354 | 40%              | 18%          | 42%       |          |
| Dispo     | ositions After Trial | 383,395   |                  |              |           |          |

**Notes:** Other Before Trial includes transfers, dismissals and dismissal after diversion.

|                | F         | amily Law |           |         | Delinquenc | y          |        | Dependenc | y          |
|----------------|-----------|-----------|-----------|---------|------------|------------|--------|-----------|------------|
| Fiscal year    | Total     | Marital   | Petitions | Total   | Original   | Subsequent | Total  | Original  | Subsequent |
|                | (A)       | (B)       | (C)       | (D)     | (E)        | (F)        | (G)    | (H)       | (1)        |
| Filings        |           |           |           |         |            |            |        |           |            |
| FY11           | 446,927   | 154,279   | 292,648   | 73,231  | 47,982     | 25,249     | 39,003 | 33,372    | 5,631      |
| FY10           | 452,932   | 154,534   | 298,398   | 90,303  | 62,801     | 27,502     | 37,084 | 31,063    | 6,021      |
| FY09           | 457,989   | 153,205   | 304,784   | 98,553  | 67,923     | 30,630     | 39,538 | 33,170    | 6,368      |
| FY08           | 439,420   | 151,505   | 287,915   | 106,114 | 73,972     | 32,142     | 41,513 | 35,372    | 6,141      |
| FY07           | 460,375   | 154,636   | 305,739   | 103,702 | 71,102     | 32,600     | 45,290 | 38,657    | 6,633      |
| FY06           | 455,901   | 157,719   | 298,182   | 101,876 | 70,643     | 31,233     | 43,248 | 37,384    | 5,864      |
| FY05           | 475,271   | 154,895   | 320,376   | 94,487  | 65,405     | 29,082     | 41,766 | 36,022    | 5,744      |
| FY04           | 481,640   | 152,237   | 329,403   | 93,508  | 64,060     | 29,448     | 38,937 | 33,264    | 5,673      |
| FY03           | 473,248   | 153,858   | 319,390   | 92,895  | 62,418     | 30,477     | 40,762 | 34,326    | 6,436      |
| FY02           | 490,602   | 160,785   | 329,817   | 94,516  | 63,724     | 30,792     | 40,846 | 34,560    | 6,286      |
|                |           |           |           |         |            |            |        |           |            |
| Dispositions   |           |           |           |         |            |            |        |           |            |
| FY11           | 411,254   | 150,740   | 260,514   | 63,926  | 40,294     | 23,632     | 33,003 | 30,905    | 2,098      |
| FY10           | 383,733   | 144,628   | 239,105   | 80,121  | 54,129     | 25,992     | 29,849 | 27,866    | 1,983      |
| FY09           | 389,785   | 161,129   | 228,656   | 88,831  | 60,019     | 28,812     | 32,655 | 30,318    | 2,337      |
| FY08           | 340,238   | 127,654   | 212,584   | 93,578  | 64,153     | 29,425     | 33,611 | 31,825    | 1,786      |
| FY07           | 376,279   | 130,170   | 246,109   | 87,604  | 58,871     | 28,733     | 37,420 | 35,599    | 1,821      |
| FY06           | 364,680   | 124,239   | 240,441   | 79,336  | 53,170     | 26,166     | 34,422 | 32,635    | 1,787      |
| FY05           | 400,542   | 118,467   | 282,075   | 77,378  | 53,310     | 24,068     | 35,526 | 33,602    | 1,924      |
| FY04           | 377,415   | 121,355   | 256,060   | 75,672  | 52,405     | 23,267     | 34,295 | 31,870    | 2,425      |
| FY03           | 373,978   | 117,135   | 256,843   | 74,091  | 51,001     | 23,090     | 38,663 | 34,571    | 4,092      |
| FY02           | 391,448   | 135,150   | 256,298   | 79,113  | 54,187     | 24,926     | 38,149 | 33,738    | 4,411      |
|                |           |           |           |         |            |            |        |           |            |
| Caseload clear | ance rate |           |           |         |            |            |        |           |            |
| FY11           | 92%       | 98%       | 89%       | 87%     | 84%        | 94%        | 85%    | 93%       | 37%        |
| FY10           | 85%       | 94%       | 80%       | 89%     | 86%        | 95%        | 80%    | 90%       | 33%        |
| FY09           | 85%       | 105%      | 75%       | 90%     | 88%        | 94%        | 83%    | 91%       | 37%        |
| FY08           | 77%       | 84%       | 74%       | 88%     | 87%        | 92%        | 81%    | 90%       | 29%        |
| FY07           | 82%       | 84%       | 80%       | 84%     | 83%        | 88%        | 83%    | 92%       | 27%        |
| FY06           | 80%       | 79%       | 81%       | 78%     | 75%        | 84%        | 80%    | 87%       | 30%        |
| FY05           | 84%       | 76%       | 88%       | 82%     | 82%        | 83%        | 85%    | 93%       | 33%        |
| FY04           | 78%       | 80%       | 78%       | 81%     | 82%        | 79%        | 88%    | 96%       | 43%        |
| FY03           | 79%       | 76%       | 80%       | 80%     | 82%        | 76%        | 95%    | 101%      | 64%        |
| FY02           | 80%       | 84%       | 78%       | 84%     | 85%        | 81%        | 93%    | 98%       | 70%        |

#### Column Key:

<sup>(</sup>B) Includes dissolution, legal separation, and nullity.

<sup>(</sup>C) Includes Department of Child Support Services (DCSS), domestic violence prevention, and other miscellaneous family law petitions.

# Probate, Mental Health, Appeals, Habeas Corpus Filings, Dispositions, and Caseload Clearance Rate Fiscal Years 2001–02 through 2010–11

Superior Courts
Data for Figures 45–52

|                 |         |        | Mental Health |       | ,     | Appeals |          | Habeas<br>Corpus |
|-----------------|---------|--------|---------------|-------|-------|---------|----------|------------------|
| Fiscal year     | Probate | Total  | Mental Health | Other | Total | Civil   | Criminal | Criminal         |
| •               | (A)     | (B)    | (C)           | (D)   | (E)   | (F)     | (G)      | (H)              |
| Filings         |         |        |               |       |       |         | · ·      |                  |
| FY11            | 42,453  | 17,852 | 13,443        | 4,409 | 5,145 | 1,596   | 3,549    | 8,767            |
| FY10            | 42,214  | 16,378 | 12,623        | 3,755 | 5,013 | 1,296   | 3,717    | 8,707            |
| FY09            | 43,879  | 16,229 | 12,859        | 3,370 | 5,096 | 1,398   | 3,698    | 8,550            |
| FY08            | 45,713  | 16,651 | 13,364        | 3,287 | 4,500 | 1,225   | 3,275    | 8,233            |
| FY07            | 48,262  | 17,384 | 14,114        | 3,270 | 4,245 | 1,246   | 2,999    | 8,260            |
| FY06            | 49,898  | 15,599 | 13,763        | 1,836 | 4,052 | 1,322   | 2,730    | 6,482            |
| FY05            | 50,174  | 13,718 | 13,100        | 618   | 3,966 | 1,311   | 2,655    | 8,059            |
| FY04            | 49,687  | 13,530 | 13,145        | 385   | 4,000 | 1,083   | 2,917    | 6,184            |
| FY03            | 49,119  | 12,300 | 12,146        | 154   | 5,018 | 2,124   | 2,894    | 7,091            |
| FY02            | 50,031  | 11,197 | 11,180        | 17    | 5,127 | 2,048   | 3,079    | 5,493            |
|                 |         |        |               |       |       |         |          |                  |
| Dispositions    |         |        |               |       |       |         |          |                  |
| FY11            | 33,631  | 15,664 | 11,696        | 3,968 | 5,195 | 1,517   | 3,678    | 7,125            |
| FY10            | 33,330  | 14,511 | 11,174        | 3,337 | 4,649 | 1,306   | 3,343    | 7,209            |
| FY09            | 33,994  | 15,057 | 11,847        | 3,210 | 4,510 | 1,499   | 3,011    | 7,227            |
| FY08            | 35,276  | 16,305 | 13,345        | 2,960 | 4,713 | 1,529   | 3,184    | 7,387            |
| FY07            | 39,029  | 16,436 | 13,548        | 2,888 | 4,504 | 1,711   | 2,793    | 6,852            |
| FY06            | 36,295  | 15,084 | 13,544        | 1,540 | 4,076 | 1,394   | 2,682    | 5,212            |
| FY05            | 34,292  | 12,953 | 12,643        | 310   | 4,308 | 1,655   | 2,653    | 6,323            |
| FY04            | 32,973  | 11,767 | 11,545        | 222   | 4,420 | 1,547   | 2,873    | 5,167            |
| FY03            | 35,392  | 9,636  | 9,542         | 94    | 4,348 | 1,867   | 2,481    | 6,210            |
| FY02            | 36,467  | 8,937  | 8,927         | 10    | 4,268 | 1,715   | 2,553    | 5,132            |
| Caseload cleara | ance    |        |               |       |       |         |          |                  |
| FY11            | 79%     | 88%    | 87%           | 90%   | 101%  | 95%     | 104%     | 81%              |
| FY10            | 79%     | 89%    | 89%           | 89%   | 93%   | 101%    | 90%      | 83%              |
| FY09            | 77%     | 93%    | 92%           | 95%   | 89%   | 107%    | 81%      | 85%              |
| FY08            | 77%     | 98%    | 100%          | 90%   | 105%  | 125%    | 97%      | 90%              |
| FY07            | 81%     | 95%    | 96%           | 88%   | 106%  | 137%    | 93%      | 83%              |
| FY06            | 73%     | 97%    | 98%           | 84%   | 101%  | 105%    | 98%      | 80%              |
| FY05            | 68%     | 94%    | 97%           | 50%   | 109%  | 126%    | 100%     | 78%              |
| FY04            | 66%     | 87%    | 88%           | 58%   | 111%  | 143%    | 98%      | 84%              |
| FY03            | 72%     | 78%    | 79%           | 61%   | 87%   | 88%     | 86%      | 88%              |
| FY02            | 73%     | 80%    | 80%           | _     | 83%   | 84%     | 83%      | 93%              |
|                 |         |        |               |       |       |         |          |                  |

#### Column Key:

<sup>(</sup>C) Includes most types of mental health cases including but not limited to Postcertification Treatment (W&I 5300), LPS Conservatorship (W&I 5350), Narcotics Addict (W&I 3050/3051), Commitments (PC 2966), Mental Competency (PC 1368), Sexually Violent Predator (W&I 6600), Juvenile (W&I 1800), Mentally Retarded and Dangerous (W&I 6500), and Welf. & Inst. Code, § 4500.

<sup>(</sup>D) Includes other mental health cases not included in (C) for JBSIS courts, and noncriminal habeas corpus reported by non-JBSIS courts.

# Fiscal Years 2001-02 through 2010-11

#### **Jury Trials**

|      | Total<br>(A) | Felony<br>(B) | Misdemeanors<br>(C) | PI/PD/WD<br>Civil Unlimited<br>(D) | Other<br>Civil Unlimited<br>(E) | Civil<br>Limited<br>(F) | Probate and<br>Mental Health<br>(G) |
|------|--------------|---------------|---------------------|------------------------------------|---------------------------------|-------------------------|-------------------------------------|
| FY11 | 10,110       | 5,685         | 2,958               | 684                                | 520                             | 228                     | 35                                  |
| FY10 | 11,052       | 6,021         | 3,404               | 758                                | 642                             | 190                     | 37                                  |
| FY09 | 12,532       | 6,705         | 3,904               | 714                                | 758                             | 406                     | 45                                  |
| FY08 | 11,138       | 5,882         | 3,563               | 608                                | 566                             | 488                     | 31                                  |
| FY07 | 11,521       | 5,906         | 3,891               | 772                                | 557                             | 357                     | 38                                  |
| FY06 | 11,308       | 5,531         | 3,397               | 881                                | 633                             | 838                     | 28                                  |
| FY05 | 9,587        | 4,776         | 2,771               | 921                                | 626                             | 462                     | 31                                  |
| FY04 | 10,698       | 5,181         | 3,007               | 1,087                              | 840                             | 557                     | 26                                  |
| FY03 | 11,728       | 5,878         | 3,139               | 1,286                              | 766                             | 632                     | 27                                  |
| FY02 | 11,975       | 5,418         | 3,901               | 1,193                              | 717                             | 718                     | 28                                  |

#### **Court Trials**

|      | Total   | Felony | Misdemeanor and Infractions | PI/PD/WD<br>Civil Unlimited | Other Civil Unlimited | Civil<br>Limited | Probate and<br>Mental Health |
|------|---------|--------|-----------------------------|-----------------------------|-----------------------|------------------|------------------------------|
|      | (A)     | (B)    | (C)                         | (D)                         | (E)                   | (F)              | (G)                          |
| FY11 | 557,448 | 882    | 455,169                     | 2,186                       | 23,611                | 46,417           | 29,183                       |
| FY10 | 479,550 | 724    | 378,169                     | 1,954                       | 23,545                | 47,643           | 27,515                       |
| FY09 | 443,533 | 711    | 343,731                     | 1,078                       | 19,147                | 50,036           | 28,830                       |
| FY08 | 520,779 | 1,088  | 434,677                     | 913                         | 14,283                | 41,374           | 28,444                       |
| FY07 | 503,909 | 567    | 411,878                     | 1,092                       | 13,812                | 45,125           | 31,435                       |
| FY06 | 476,945 | 656    | 381,089                     | 873                         | 13,365                | 50,487           | 30,475                       |
| FY05 | 352,049 | 877    | 257,910                     | 745                         | 11,426                | 51,359           | 29,732                       |
| FY04 | 334,092 | 863    | 241,383                     | 1,030                       | 10,065                | 52,715           | 28,036                       |
| FY03 | 343,450 | 1,002  | 247,053                     | 1,129                       | 9,443                 | 54,239           | 30,584                       |
| FY02 | 360,004 | 1,377  | 258,685                     | 1,376                       | 9,821                 | 57,567           | 31,178                       |

|             |       |        | Subo  |               | Judicial position | Assessed<br>Judicial Need |       |
|-------------|-------|--------|-------|---------------|-------------------|---------------------------|-------|
| Fiscal year | Total | Judges | Total | Commissioners | Referees          | equivalents               | (AJN) |
|             | (A)   | (B)    | (C)   | (D)           | (E)               | (F)                       | (G)   |
| FY11        | 2,022 | 1,662  | 360   | 333           | 27                | 2,121                     | 2,286 |
| FY10        | 2,022 | 1,646  | 376   | 349           | 27                | 2,118                     | 2,352 |
| FY09        | 2,022 | 1,630  | 392   | 365           | 27                | 2,150                     | 2,352 |
| FY08        | 2,022 | 1,614  | 408   | 381           | 27                | 2,175                     | 2,352 |
| FY07        | 1,972 | 1,548  | 424   | 397           | 27                | 2,187                     | 2,348 |
| FY06        | 1,922 | 1,498  | 424   | 397           | 27                | 2,123                     | 2,332 |
| FY05        | 1,917 | 1,498  | 419   | 386           | 33                | 2,064                     | 2,326 |
| FY04        | 1,915 | 1,498  | 417   | 382           | 35                | 2,048                     | 2,326 |
| FY03        | 1,914 | 1,498  | 416   | 380           | 36                | 2,047                     | 2,302 |
| FY02        | 1,919 | 1,498  | 421   | 384           | 37                | 2,041                     | 2,290 |

#### Column Key:

- (A) B+C.
- (B) The 50 new judgeships authorized but not funded by Assembly Bill 159, effective January 2008, are included in column B.
- (C) D + E. Total may not match exactly due to rounding caused by part-time commissioner and referee positions.
- (F) Reflects authorized judicial positions adjusted for vacancies, assistance rendered by the court to other courts, and assistance received by the court from assigned judges, temporary judges, commissioners, and referees. With the 50 new judgeships authorized by Assembly Bill 159 positions unfilled, pending funding approval by the Legislature, they are considered vacant and are excluded in column (F) in the same way as other judicial vacancies.
- (G) Represents the estimated number of judicial officers needed to handle the workload in the trial courts based on the Judicial Needs Assessment Project. The Judicial Needs Assessment Project was approved by the Judicial Council in 2001 as the methodology for evaluating judicial workload and the need for new judgeships. In 2004, the Judicial Council approved a minor change in the assessment methodology that uses a 3-year average filings data instead of using a single year. The AJN numbers are updated on a 2-year cycle in even-numbered years, and the value for FY 2010-11 represents the recent 2012 update that was presented to the Judicial Council at the October 2012 meeting.

# Assistance Received and Rendered by Type of Court Fiscal Years 2001–02 through 2010–11

|                                   | Days rendered by judge source |                                 |                              |                              |  |  |  |
|-----------------------------------|-------------------------------|---------------------------------|------------------------------|------------------------------|--|--|--|
| Fiscal year                       | Total<br><i>(A)</i>           | Retired<br>judges<br><i>(B)</i> | Court of Appeal justices (C) | Trial court<br>judges<br>(D) |  |  |  |
|                                   | (7.9                          | (2)                             | (0)                          | (2)                          |  |  |  |
| Days received by all courts       |                               |                                 |                              |                              |  |  |  |
| FY11                              | 34,714                        | 34,002                          | 0                            | 712                          |  |  |  |
| FY10                              | 36,883                        | 36,203                          | 0                            | 680                          |  |  |  |
| FY09                              | 40,977                        | 39,987                          | 1                            | 989                          |  |  |  |
| FY08                              | 41,948                        | 40,100                          | 13                           | 1,835                        |  |  |  |
| FY07                              | 35,729                        | 35,554                          | 17                           | 158                          |  |  |  |
| FY06                              | 34,045                        | 33,691                          | 0                            | 354                          |  |  |  |
| FY05                              | 31,896                        | 31,364                          | 0                            | 532                          |  |  |  |
| FY04                              | 23,393                        | 23,320                          | 0                            | 73                           |  |  |  |
| FY03                              | 25,265                        | 24,889                          | 0                            | 376                          |  |  |  |
| FY02                              | 25,700                        | 25,289                          | 8                            | 404                          |  |  |  |
| Days received by Courts of Appeal | 607                           | 75                              | 0                            | <b>5</b> 22                  |  |  |  |
| FY11                              | 607                           | 75                              | 0                            | 532                          |  |  |  |
| FY10                              | 630                           | 112                             | 0                            | 518                          |  |  |  |
| FY09                              | 1,350                         | 500                             | 1                            | 849                          |  |  |  |
| FY08                              | 1,058                         | 105                             | 0                            | 953                          |  |  |  |
| FY07                              | 545                           | 528                             | 17                           | 0                            |  |  |  |
| FY06                              | 413                           | 73                              | 0                            | 340                          |  |  |  |
| FY05                              | 465                           | 0                               | 0                            | 465                          |  |  |  |
| FY04                              | 44                            | 0                               | 0                            | 44                           |  |  |  |
| FY03                              | 275                           | 0                               | 0                            | 275                          |  |  |  |
| FY02                              | 232                           | 0                               | 0                            | 232                          |  |  |  |
| Days received by trial courts     |                               |                                 |                              |                              |  |  |  |
| FY11                              | 34,107                        | 33,927                          | 0                            | 180                          |  |  |  |
| FY10                              | 36,253                        | 36,091                          | 0                            | 162                          |  |  |  |
| FY09                              | 39,627                        | 39,487                          | 0                            | 140                          |  |  |  |
| FY08                              | 40,890                        | 39,995                          | 13                           | 882                          |  |  |  |
| FY07                              | 35,184                        | 35,026                          | 0                            | 158                          |  |  |  |
| FY06                              | 33,632                        | 33,618                          | 0                            | 14                           |  |  |  |
| FY05                              | 31,431                        | 31,364                          | 0                            | 67                           |  |  |  |
| FY04                              | 23,349                        | 23,320                          | 0                            | 29                           |  |  |  |
| FY03                              | 24,990                        | 24,889                          | 0                            | 101                          |  |  |  |
| FY02                              | 25,469                        | 25,289                          | 8                            | 172                          |  |  |  |
|                                   | =0,.00                        | _0,_00                          |                              | .,_                          |  |  |  |

#### Column Key:

(A) Components may not add to total due to rounding. Includes only assistance rendered by judges through assignments. Does not include assistance rendered by commissioners, referees, and temporary judges.

# **APPENDIX G — County Tables**

# Caseloads and Judicial Positions, by County

Fiscal Year 2010-11

Superior Courts
Table 1

|                 | Authorized         |                        |           | Filings      |      | Dis         | positions             |      |
|-----------------|--------------------|------------------------|-----------|--------------|------|-------------|-----------------------|------|
|                 | Judicial positions | Judicial<br>position   |           | Per judicial |      |             | Per judicial position |      |
| County          | as of<br>06/30/11  | equivalents<br>2010–11 | Total     | position     | Rank | Total       | equivalent            | Rank |
| County          | (A)                | (B)                    | (C)       | (D)          | (E)  | (F)         | (G)                   | (H)  |
| STATEWIDE       | 2,022.2            | 2,120.9                | 9,425,508 | 4,661        | _    | 8,595,440   | 4,053                 | _    |
| Alameda         | 85.0               | 90.2                   | 385,802   | 4,539        | 20   | 370,569     | 4,110                 | 22   |
| Alpine          | 2.3                | 2.3                    | 1,389     | 604          | 57   | 1,142       | 506                   | 54   |
| Amador          | 2.3                | 3.0                    | 9,078     | 3,947        | 30   | 7,180       | 2,395                 | 45   |
| Butte           | 14.0               | 14.6                   | 44,697    | 3,193        | 44   | 43,690      | 3,000                 | 41   |
| Calaveras       | 2.3                | 3.0                    | 7,278     | 3,164        | 45   | 7,160       | 2,392                 | 46   |
| Colusa          | 2.3                | 2.2                    | 13,585    | 5,907        | 5    | 13,746      | 6,138                 | 3    |
| Contra Costa    | 47.0               | 49.4                   | 197,302   | 4,198        | 26   | (i) 210,780 | (i) 4,269             | _    |
| Del Norte       | 3.8                | 3.3                    | 9,276     | 2,441        | 51   | 14,520      | 4,347                 | 18   |
| El Dorado       | 9.0                | 10.4                   | 30,510    | 3,390        | 41   | 32,150      | 3,095                 | 40   |
| Fresno          | 53.0               | 52.7                   | 211,653   | 3,993        | 29   | 168,835     | 3,204                 | 37   |
| Glenn           | 2.3                | 2.4                    | 14,082    | 6,123        | 2    | 14,220      | 5,933                 | 4    |
| Humboldt        | 8.0                | 8.9                    | 33,431    | 4,179        | 27   | 34,100      | 3,825                 | 29   |
| Imperial        | 11.4               | 11.5                   | 76,022    | 6,680        | 1    | 75,912      | 6,580                 | 1    |
| Inyo            | 2.3                | 2.8                    | 13,849    | 6,021        | 4    | 13,516      | 4,898                 | 10   |
| Kern            | 46.0               | 42.6                   | 260,964   | 5,673        | 9    | 245,254     | 5,752                 | 5    |
| Kings           | 9.5                | 10.1                   | 41,654    | 4,385        | 22   | 39,587      | 3,924                 | 27   |
| Lake            | 4.8                | 6.1                    | 13,305    | 2,772        | 50   | 13,236      | 2,158                 | 50   |
| Lassen          | 2.3                | 3.2                    | 11,586    | 5,037        | 12   | 10,716      | 3,320                 | 36   |
| Los Angeles     | 586.3              | 606.1                  | 2,906,963 | 4,959        | 13   | 2,831,257   | 4,671                 | 13   |
| Madera          | 10.3               | 11.0                   | 31,974    | 3,104        | 47   | 31,585      | 2,874                 | 43   |
| Marin           | 14.5               | 14.7                   | 62,055    | 4,280        | 24   | 57,273      | 3,902                 | 28   |
| Mariposa        | 2.3                | 2.5                    | 4,403     | 1,914        | 54   | 10,757      | 4,321                 | 19   |
| Mendocino       | 8.4                | 8.3                    | 23,474    | 2,795        | 49   | 28,287      | 3,397                 | 34   |
| Merced          | 14.0               | 14.1                   | 71,495    | 5,107        | 11   | 65,782      | 4,670                 | 14   |
| Modoc           | 2.3                | 2.3                    | 2,314     | 1,006        | 56   | 2,299       | 1,008                 | 53   |
| Mono            | 2.3                | 2.1                    | 10,569    | 4,595        | 19   | 10,959      | 5,153                 | 9    |
| Monterey        | 22.2               | 21.9                   | 94,865    | 4,273        | 25   | 88,790      | 4,059                 | 24   |
| Napa            | 8.0                | 8.1                    | 27,553    | 3,444        | 40   | 30,103      | 3,705                 | 30   |
| Nevada          | 7.6                | 8.8                    | 23,289    | 3,064        | 48   | 19,426      | 2,214                 | 49   |
| Orange          | 145.0              | 158.0                  | 683,321   | 4,713        | 16   | (i) 133,368 | (i) 844               | _    |
| Placer          | 16.5               | 16.4                   | 62,095    | 3,763        | 36   | (i) 19,421  | (i) 1,185             | _    |
| Plumas          | 2.3                | 2.7                    | 4,489     | 1,952        | 53   | 4,380       | 1,613                 | 52   |
| Riverside       | 83.0               | 98.2                   | 499,996   | 6,024        | 3    | 526,615     | 5,361                 | 8    |
| Sacramento      | 78.5               | 82.8                   | 407,117   | 5,186        | 10   | 327,937     | 3,963                 | 25   |
| San Benito      | 2.5                | 3.0                    | 9,662     | 3,865        | 34   | 9,507       | 3,119                 | 39   |
| San Bernardino  | 91.0               | 90.9                   | 523,109   | 5,748        | 7    | 511,859     | 5,632                 | 7    |
| San Diego       | 154.0              | 169.1                  | 716,411   | 4,652        | 18   | 709,029     | 4,193                 | 20   |
| San Francisco   | 65.0               | 68.3                   | 212,113   | 3,263        | 42   | 162,507     | 2,381                 | 48   |
| San Joaquin     | 36.5               | 37.7                   | 149,495   | 4,096        | 28   | 155,790     | 4,132                 | 21   |
| San Luis Obispo | 15.0               | 15.6                   | 64,596    | 4,306        | 23   | 97,321      | 6,230                 | 2    |
| San Mateo       | 33.0               | 35.5                   | 193,794   | 5,873        | 6    | 201,705     | 5,674                 | 6    |
| Santa Barbara   | 24.0               | 24.9                   | 112,635   | 4,693        | 17   | 108,811     | 4,371                 | 17   |
| Santa Clara     | 89.0               | 91.4                   | 330,109   | 3,709        | 37   | 323,070     | 3,536                 | 31   |
| Santa Cruz      | 13.5               | 13.9                   | 52,772    | 3,909        | 33   | 62,608      | 4,514                 | 15   |
| Shasta          | 13.0               | 13.9                   | 44,926    | 3,456        | 39   | 43,620      | 3,149                 | 38   |
| Chaola          | 10.0               | 10.0                   | 77,020    | 0,700        | - 00 | 70,020      | 0, 170                | 50   |

|            | Authorized<br>Judicial                | Judicial                     |                     | Filings                   |                    | Di:                 | spositions                       |                    |
|------------|---------------------------------------|------------------------------|---------------------|---------------------------|--------------------|---------------------|----------------------------------|--------------------|
| County     | positions<br>as of<br>06/30/11<br>(A) | position equivalents 2010–11 | Total<br><i>(C)</i> | Per judicial position (D) | Rank<br><i>(E)</i> | Total<br><i>(F)</i> | Per judicial position equivalent | Rank<br><i>(H)</i> |
| STATEWIDE  | 2,022.2                               | 2,120.9                      | 9,425,508           | 4,661                     |                    | 8,595,440           | 4,053                            |                    |
| Sierra     | 2.3                                   | 2.2                          | 871                 | 379                       | 58                 | (i) 718             | (i) 328                          | _                  |
| Siskiyou   | 5.0                                   | 5.3                          | 21,960              | 4,392                     | 21                 | 23,730              | 4,475                            | 16                 |
| Solano     | 24.0                                  | 25.1                         | 86,115              | 3,588                     | 38                 | 87,921              | 3,507                            | 32                 |
| Sonoma     | 24.0                                  | 24.9                         | 113,923             | 4,747                     | 15                 | 117,872             | 4,729                            | 11                 |
| Stanislaus | 26.0                                  | 24.0                         | 102,268             | 3,933                     | 31                 | 98,027              | 4,081                            | 23                 |
| Sutter     | 5.3                                   | 5.9                          | 20,743              | 3,914                     | 32                 | 20,212              | 3,400                            | 33                 |
| Tehama     | 4.3                                   | 4.6                          | 20,795              | 4,803                     | 14                 | 15,446              | 3,361                            | 35                 |
| Trinity    | 2.3                                   | 2.4                          | 4,344               | 1,889                     | 55                 | 4,040               | 1,655                            | 51                 |
| Tulare     | 25.0                                  | 24.6                         | 95,179              | 3,807                     | 35                 | 97,413              | 3,953                            | 26                 |
| Tuolumne   | 4.8                                   | 4.8                          | 11,318              | 2,383                     | 52                 | 11,533              | 2,383                            | 47                 |
| Ventura    | 33.0                                  | 37.4                         | 187,690             | 5,688                     | 8                  | 176,109             | 4,713                            | 12                 |
| Yolo       | 13.4                                  | 13.0                         | 42,036              | 3,137                     | 46                 | 34,868              | 2,684                            | 44                 |
| Yuba       | 5.3                                   | 5.7                          | 17,209              | 3,229                     | 43                 | 17,172              | 2,987                            | 42                 |

- (A) Judicial positions include court commissioners and referees in addition to the number of judges authorized for the court.
- (B) Reflects authorized judicial positions adjusted for vacancies, assistance rendered by the court to other courts, and assistance received by the court from assigned judges, temporary judges, commissioners, and referees.
- (D) C/A
- (G) F/B

#### Notes:

- (i) Reports were either incomplete or not submitted for a full year.
- 0 or The court reported that no cases occurred or the court did not submit a report in this category. Ranks not computed for courts with missing or incomplete data.

### Court Trials, by County and Type of Proceeding Fiscal Year 2010–11

| COUNTY          | Total      | Felony | Misdemeanor and Infractions | PI/PD/WD<br>Unlimited<br>Civil | Other<br>Unlimited<br>Civil | Limited<br>Civil | Probate<br>and<br>Mental Health |
|-----------------|------------|--------|-----------------------------|--------------------------------|-----------------------------|------------------|---------------------------------|
|                 | (A)        | (B)    | (C)                         | (D)                            | (E)                         | (F)              | (G)                             |
| STATEWIDE       | 557,448    | 882    | 455,169                     | 2,186                          | 23,611                      | 46,417           | 29,183                          |
| Alameda         | 17,007     | 4      | 12,745                      | 11                             | 2,887                       | 684              | 676                             |
| Alpine          | 215        | 9      | 206                         | 0                              | 0                           | 0                | 0                               |
| Amador          | 1,869      | 127    | 1,580                       | 2                              | 33                          | 28               | 99                              |
| Butte           | 1,974      | 12     | 899                         | 39                             | 115                         | 451              | 458                             |
| Calaveras       | 921        | 0      | 739                         | 1                              | 84                          | 80               | 17                              |
| Colusa          | 407        | 0      | 365                         | 0                              | 0                           | 7                | 35                              |
| Contra Costa    | 17,591     | 6      | 13,928                      | 131                            | 876                         | 2,497            | 153                             |
| Del Norte       | 939        | 5      | 845                         | 2                              | 5                           | 74               | 8                               |
| El Dorado       | 2,494      | 5      | 1,856                       | 85                             | 307                         | 198              | 43                              |
| Fresno          | 4,239      | 2      | 1,928                       | 19                             | 174                         | 1,957            | 159                             |
| Glenn           | 857        | 3      | 695                         | 6                              | 32                          | 45               | 76                              |
| Humboldt        | 2,481      | 4      | 1,654                       | 3                              | 248                         | 166              | 406                             |
| Imperial        | 4,653      | 64     | 4,230                       | 6                              | 152                         | 187              | 14                              |
| Inyo            | 1,652      | 2      | 1,523                       | 2                              | 28                          | 96               | 1                               |
| Kern            | 11,119     | 10     | 6,399                       | 70                             | 27                          | 2,955            | 1,658                           |
| Kings           | 1,019      | 0      | 997                         | 0                              | 0                           | 0                | 22                              |
| Lake            | 3,514      | 6      | 3,252                       | 4                              | 79                          | 80               | 93                              |
| Lassen          | 245        | 0      | 226                         | 0                              | 7                           | 12               | 0                               |
| Los Angeles     | 181,994    | 55     | 152,932                     | 206                            | 4,322                       | 12,882           | 11,597                          |
| Madera          | 3,743      | 1      | 3,213                       | 6                              | 168                         | 190              | 165                             |
| Marin           | 3,389      | 10     | 3,064                       | 4                              | 142                         | 124              | 45                              |
| Mariposa        | 5,807      | 323    | 5,336                       | 1                              | 25                          | 22               | 100                             |
| Mendocino       | 3,474      | 14     | 3,402                       | 0                              | 3                           | 49               | 6                               |
| Merced          | 4,682      | 1      | 4,034                       | 4                              | 127                         | 296              | 220                             |
| Modoc           | 285        | 0      | 234                         | 0                              | 33                          | 13               | 5                               |
| Mono            | 486        | 26     | 453                         | 0                              | 0                           | 7                | 0                               |
| Monterey        | 3,744      | 20     | 2,752                       | 10                             | 338                         | 310              | 314                             |
| Napa            | 4,837      | 4      | 4,399                       | 1                              | 210                         | 134              | 89                              |
| Nevada          | 637        | 2      | 506                         | 1                              | 25                          | 73               | 30                              |
| Orange          | (i) 2      | (i) 2  | 0                           | 0                              | 0                           | 0                | 0                               |
| Placer          | (i) 283    | (i) 7  | (i) 28                      | (i) 2                          | (i) 26                      | (i) 209          | (i) 11                          |
| Plumas          | 199        | 0      | 124                         | 1                              | 48                          | 13               | 13                              |
| Riverside       | 28,632     | 23     | 14,858                      | 65                             | 4,129                       | 8,219            | 1,338                           |
| Sacramento      | (i) 11,652 | 0      | 11,032                      | 0                              | 0                           | 0                | 620                             |
| San Benito      | 315        | 2      | 234                         | 1                              | 20                          | 54               | 4                               |
| San Bernardino  | 35,186     | 13     | 29,813                      | 30                             | 496                         | 4,216            | 618                             |
| San Diego       | 58,066     | 12     | 52,319                      | 662                            | 1,444                       | 2,394            | 1,235                           |
| San Francisco   | 22,626     | 0      | 19,733                      | 26                             | 66                          | 19               | 2,782                           |
| San Joaquin     | 6,658      | 0      | 4,122                       | 16                             | 715                         | 1,361            | 444                             |
| San Luis Obispo | 4,039      | 3      | 2,202                       | 16                             | 428                         | 502              | 888                             |
| San Mateo       | 12,122     | 17     | 11,447                      | 9                              | 52                          | 284              | 313                             |
| Santa Barbara   | 3,604      | 12     | 2,960                       | 5                              | 161                         | 297              | 169                             |
| Santa Clara     | 39,755     | 18     | 34,627                      | 48                             | 1,675                       | 1,296            | 2,091                           |
| Santa Cruz      | 4,245      | 1      | 1,374                       | 563                            | 1,467                       | 787              | 53                              |
| Shasta          | 1,686      | 6      | 1,247                       | 1                              | 157                         | 266              | 9                               |
|                 | .,000      |        | .,= .,                      |                                |                             |                  |                                 |

| COUNTY     | Total<br><i>(A)</i> | Felony<br><i>(B)</i> | Misdemeanor and Infractions (C) | PI/PD/WD<br>Unlimited<br>Civil<br>(D) | Other<br>Unlimited<br>Civil<br>(E) | Limited<br>Civil<br><i>(F)</i> | Probate<br>and<br>Mental Health<br>(G) |
|------------|---------------------|----------------------|---------------------------------|---------------------------------------|------------------------------------|--------------------------------|--|
| STATEWIDE  | 557,448             | 882                  | 455,169                         | 2,186                                 | 23,611                             | 46,417                         | 29,183                                 |
| Sierra     | (i) 35              | 1                    | 34                              | 0                                     | 0                                  | 0                              | 0                                      |
| Siskiyou   | 1,120               | 0                    | 1,052                           | 4                                     | 38                                 | 24                             | 2                                      |
| Solano     | 5,606               | 13                   | 4,840                           | 3                                     | 66                                 | 505                            | 179                                    |
| Sonoma     | 3,179               | 8                    | 2,064                           | 5                                     | 520                                | 326                            | 256                                    |
| Stanislaus | 3,667               | 5                    | 3,611                           | 2                                     | 15                                 | 31                             | 3                                      |
| Sutter     | 1,647               | 2                    | 1,234                           | 17                                    | 191                                | 139                            | 64                                     |
| Tehama     | 806                 | 1                    | 731                             | 1                                     | 15                                 | 58                             | 0                                      |
| Trinity    | 131                 | 0                    | 75                              | 0                                     | 39                                 | 14                             | 3                                      |
| Tulare     | 14,310              | 2                    | 13,152                          | 5                                     | 121                                | 518                            | 512                                    |
| Tuolumne   | 1,491               | 0                    | 1,223                           | 1                                     | 74                                 | 87                             | 106                                    |
| Ventura    | 6,956               | 4                    | 3,948                           | 80                                    | 1,036                              | 999                            | 889                                    |
| Yolo       | 2,140               | 0                    | 1,957                           | 2                                     | 65                                 | 75                             | 41                                     |
| Yuba       | 1,016               | 15                   | 736                             | 7                                     | 100                                | 107                            | 51                                     |

(B) Includes trials for defendants whose felony charges were reduced to misdemeanors before the start of trial.

#### Notes:

(i) Incomplete data; reports were submitted for less than a full year.

### Jury Trials, by County and Type of Proceeding Fiscal Year 2010–11

| COUNTY          | Total   | Felony | Misdemeanor | PI/PD/WD<br>Unlimited<br>Civil | Other<br>Unlimited<br>Civil | Limited<br>Civil | Probate<br>and<br>Mental Health |
|-----------------|---------|--------|-------------|--------------------------------|-----------------------------|------------------|---------------------------------|
|                 | (A)     | (B)    | (C)         | (D)                            | (E)                         | (F)              | (G)                             |
| STATEWIDE       | 10,110  | 5,685  | 2,958       | 684                            | 520                         | 228              | 35                              |
| Alameda         | 259     | 66     | 129         | 31                             | 19                          | 14               | 0                               |
| Alpine          | 0       | 0      | 0           | 0                              | 0                           | 0                | 0                               |
| Amador          | 12      | 3      | 6           | 1                              | 2                           | 0                | 0                               |
| Butte           | 23      | 13     | 8           | 2                              | 0                           | 0                | 0                               |
| Calaveras       | 9       | 1      | 2           | 0                              | 6                           | 0                | 0                               |
| Colusa          | 7       | 4      | 2           | 0                              | 0                           | 0                | 1                               |
| Contra Costa    | 269     | 104    | 150         | 10                             | 5                           | 0                | 0                               |
| Del Norte       | 13      | 8      | 4           | 0                              | 1                           | 0                | 0                               |
| El Dorado       | 41      | 12     | 22          | 2                              | 3                           | 1                | 1                               |
| Fresno          | 168     | 108    | 17          | 17                             | 25                          | 1                | 0                               |
| Glenn           | 11      | 11     | 0           | 0                              | 0                           | 0                | 0                               |
| Humboldt        | 39      | 14     | 18          | 1                              | 5                           | 0                | 1                               |
| Imperial        | 34      | 18     | 9           | 2                              | 3                           | 2                | 0                               |
| Inyo            | 1       | 0      | 1           | 0                              | 0                           | 0                | 0                               |
| Kern            | 277     | 138    | 73          | 18                             | 48                          | 0                | 0                               |
| Kings           | 42      | 41     | 1           | 0                              | 0                           | 0                | 0                               |
| Lake            | 31      | 23     | 5           | 1                              | 1                           | 1                | 0                               |
| Lassen          | 14      | 10     | 2           | 1                              | 0                           | 1                | 0                               |
| Los Angeles     | 3,356   | 2,100  | 777         | 289                            | 151                         | 39               | 0                               |
| Madera          | 34      | 16     | 9           | 2                              | 5                           | 2                | 0                               |
| Marin           | 81      | 15     | 57          | 4                              | 4                           | 1                | 0                               |
| Mariposa        | 1       | 0      | 1           | 0                              | 0                           | 0                | 0                               |
| Mendocino       | 33      | 7      | 25          | 0                              | 0                           | 1                | 0                               |
| Merced          | 44      | 23     | 19          | 0                              | 0                           | 2                | 0                               |
| Modoc           | 2       | 1      | 0           | 0                              | 0                           | 1                | 0                               |
| Mono            | 0       | 0      | 0           | 0                              | 0                           | 0                | 0                               |
| Monterey        | 67      | 35     | 22          | 5                              | 4                           | 0                | 1                               |
| Napa            | 42      | 16     | 17          | 4                              | 5                           | 0                | 0                               |
| Nevada          | 20      | 3      | 10          | 2                              | 2                           | 1                | 2                               |
| Orange          | (i) 329 | 329    | 0           | 0                              | 0                           | 0                | 0                               |
| Placer          | (i) 79  | (i) 18 | (i) 41      | (i) 13                         | (i) 6                       | (i) 1            | 0                               |
| Plumas          | 1       | 1      | 0           | 0                              | 0                           | 0                | 0                               |
| Riverside       | 786     | 592    | 140         | 25                             | 27                          | 2                | 0                               |
| Sacramento      | (i) 310 | 272    | 38          | 0                              | 0                           | 0                | 0                               |
| San Benito      | 12      | 8      | 0           | 0                              | 4                           | 0                | 0                               |
| San Bernardino  | 565     | 291    | 203         | 29                             | 20                          | 17               | 5                               |
| San Diego       | 690     | 190    | 279         | 65                             | 77                          | 79               | 0                               |
| San Francisco   | 345     | 180    | 82          | 47                             | 25                          | 11               | 0                               |
| San Joaquin     | 134     | 90     | 17          | 11                             | 5                           | 10               | 1                               |
| San Luis Obispo | 56      | 19     | 23          | 6                              | 6                           | 2                | 0                               |
| San Mateo       | 88      | 34     | 33          | 6                              | 10                          | 5                | 0                               |
| Santa Barbara   | 91      | 43     | 34          | 6                              | 7                           | 1                | 0                               |
| Santa Clara     | 242     | 130    | 89          | 7                              | 8                           | 4                | 4                               |
| Santa Cruz      | 38      | 12     | 18          | 6                              | 1                           | 1                | 0                               |
| Shasta          | 135     | 77     | 49          | 8                              | 0                           | 1                | 0                               |
| Chaola          | 100     | 11     | 75          | 0                              | U                           |                  | 0                               |

| COUNTY     | Total<br><i>(A)</i> | Felony<br><i>(B)</i> | Misdemeanor<br>(C) | PI/PD/WD<br>Unlimited<br>Civil<br>(D) | Other<br>Unlimited<br>Civil<br>(E) | Limited<br>Civil<br><i>(F)</i> | Probate<br>and<br>Mental Health<br>(G) |
|------------|---------------------|----------------------|--------------------|---------------------------------------|------------------------------------|--------------------------------|--|
| STATEWIDE  | 10,110              | 5,685                | 2,958              | 684                                   | 520                                | 228                            | 35                                     |
| Sierra     | (i)                 | 0                    | 0                  | 0                                     | 0                                  | 0                              | 0                                      |
| Siskiyou   | 16                  | 10                   | 4                  | 0                                     | 1                                  | 0                              | 1                                      |
| Solano     | 123                 | 86                   | 33                 | 2                                     | 0                                  | 1                              | 1                                      |
| Sonoma     | 157                 | 56                   | 87                 | 8                                     | 6                                  | 0                              | 0                                      |
| Stanislaus | 244                 | 118                  | 112                | 7                                     | 6                                  | 1                              | 0                                      |
| Sutter     | 28                  | 17                   | 3                  | 6                                     | 2                                  | 0                              | 0                                      |
| Tehama     | 7                   | 4                    | 3                  | 0                                     | 0                                  | 0                              | 0                                      |
| Trinity    | 5                   | 3                    | 2                  | 0                                     | 0                                  | 0                              | 0                                      |
| Tulare     | 136                 | 54                   | 57                 | 8                                     | 2                                  | 0                              | 15                                     |
| Tuolumne   | 34                  | 10                   | 22                 | 1                                     | 1                                  | 0                              | 0                                      |
| Ventura    | 371                 | 144                  | 157                | 29                                    | 15                                 | 24                             | 2                                      |
| Yolo       | 126                 | 92                   | 32                 | 1                                     | 0                                  | 1                              | 0                                      |
| Yuba       | 32                  | 15                   | 14                 | 1                                     | 2                                  | 0                              | 0                                      |

(B) Includes trials for defendants whose felony charges were reduced to misdemeanors before the start of trial.

#### Notes:

(i) Incomplete data; reports were submitted for less than a full year.

|                 |                              |                                    | L                                   | Inlimited Civil                 |   |  |                         |                               |
|-----------------|------------------------------|------------------------------------|-------------------------------------|---------------------------------|---|--|-------------------------|-------------------------------|
| COUNTY          | Total<br>Civil<br><i>(A)</i> | Total<br>Unlimited<br>Civil<br>(B) | Motor<br>Vehicle<br>PI/PD/WD<br>(C) | Other<br>PI/PD/WD<br><i>(D)</i> | Other Civil<br>Complaints<br>& Petitions<br>(E) | Small<br>Claims<br>Appeals<br><i>(F)</i> | Limited<br>Civil<br>(G) | Small<br>Claims<br><i>(H)</i> |
| STATEWIDE       | 1,085,189                    | 204,178                            | 27,803                              | 21,646                          | 147,096   | 7,633                                    | 688,434                 | 192,577                       |
| Alameda         | 38,061                       | 9,682                              | 1,084                               | 925                             | 7,334   | 339                                      | 21,122                  | 7,257                         |
| Alpine          | 88                           | 33                                 | 0                                   | 12                              | 21  | 0  | 35                      | 20                            |
| Amador          | 796                          | 223                                | 39                                  | 12                              | 167   | 5  | 423                     | 150                           |
| Butte           | 4,868                        | 789                                | 149                                 | 105                             | 508   | 27                                       | 3,267                   | 812                           |
| Calaveras       | 1,107                        | 318                                | 16                                  | 22                              | 275   | 5  | 640                     | 149                           |
| Colusa          | 272                          | 78                                 | 5                                   | 2                               | 71  | 0  | 154                     | 40                            |
| Contra Costa    | 26,403                       | 5,061                              | 594                                 | 379                             | 3,886   | 202                                      | 17,546                  | 3,796                         |
| Del Norte       | 903                          | 483                                | 8                                   | 38                              | 437   | 0  | 335                     | 85                            |
| El Dorado       | 4,236                        | 1,007                              | 103                                 | 105                             | 752   | 47                                       | 2,418                   | 811                           |
| Fresno          | 24,304                       | 4,632                              | 765                                 | 390                             | 3,375   | 102                                      | 16,440                  | 3,232                         |
| Glenn           | 524                          | 83                                 | 9                                   | 2                               | 72  | 0  | 373                     | 68                            |
| Humboldt        | 2,651                        | 793                                | 42                                  | 48                              | 683   | 20                                       | 1,388                   | 470                           |
| Imperial        | 3,580                        | 571                                | 62                                  | 50                              | 439   | 20                                       | 2,519                   | 490                           |
| Inyo            | 302                          | 91                                 | 8                                   | 6                               | 74  | 3  | 137                     | 74                            |
| Kern            | 18,454                       | 1,947                              | 542                                 | 330                             | 1,060   | 15                                       | 13,847                  | 2,660                         |
| Kings           | 2,959                        | 301                                | 51                                  | 83                              | 156   | 11                                       | 2,326                   | 332                           |
| Lake            | 1,832                        | 434                                | 40                                  | 21                              | 372   | 1  | 1,119                   | 279                           |
| Lassen          | 1,165                        | 233                                | 9                                   | 15                              | 199   | 10                                       | 729                     | 203                           |
| Los Angeles     | 320,407                      | 61,350                             | 9,419                               | 8,086                           | 41,022  | 2,823                                    | 194,752                 | 64,305                        |
| Madera          | 4,724                        | 578                                | 86                                  | 58                              | 430   | 4  | 3,778                   | 368                           |
| Marin           | 5,093                        | 1,534                              | 208                                 | 148                             | 1,119   | 59                                       | 2,546                   | 1,013                         |
| Mariposa        | 292                          | 205                                | 4                                   | 6                               | 192   | 3  | 70                      | 17                            |
| Mendocino       | 1,652                        | 211                                | 11                                  | 10                              | 179   | 11                                       | 1,131                   | 310                           |
| Merced          | 6,275                        | 819                                | 107                                 | 76                              | 615   | 21                                       | 4,224                   | 1,232                         |
| Modoc           | 184                          | 51                                 | 1                                   | 1                               | 48  | 1  | 92                      | 41                            |
| Mono            | 235                          | 78                                 | 1                                   | 7                               | 60  | 10                                       | 66                      | 91                            |
| Monterey        | 7,525                        | 1,731                              | 197                                 | 152                             | 1,346   | 36                                       | 4,797                   | 997                           |
| Napa            | 3,092                        | 822                                | 78                                  | 52                              | 654   | 38                                       | 1,781                   | 489                           |
| Nevada          | 2,234                        | 505                                | 42                                  | 49                              | 397   | 17                                       | 1,355                   | 374                           |
| Orange          | 90,485                       | 19,528                             | 2,251                               | 1,821                           | 14,834  | 622                                      | 53,162                  | 17,795                        |
| Placer          | 7,983                        | 1,883                              | 311                                 | 177                             | 1,325   | 70                                       | 4,851                   | 1,249                         |
| Plumas          | 421                          | 141                                | 7                                   | 14                              | 120   | 0  | 210                     | 70                            |
| Riverside       | 74,685                       | 13,218                             | 999                                 | 551                             | 11,360  | 308                                      | 49,364                  | 12,103                        |
| Sacramento      | 84,768                       | 7,483                              | 1,700                               | 879                             | 4,789   | 115                                      | 70,342                  | 6,943                         |
| San Benito      | 1,234                        | 190                                | 20                                  | 17                              | 150   | 3  | 900                     | 144                           |
| San Bernardino  | 71,275                       | 9,987                              | 1,223                               | 972                             | 7,487   | 305                                      | 47,319                  | 13,969                        |
| San Diego       | 78,983                       | 14,567                             | 2,196                               | 1,720                           | 9,446   | 1,205                                    | 46,132                  | 18,284                        |
| San Francisco   | 22,349                       | 8,288                              | 922                                 | 1,403                           | 5,747   | 216                                      | 10,429                  | 3,632                         |
| San Joaquin     | 19,371                       | 3,153                              | 452                                 | 272                             | 2,344   | 85                                       | 13,005                  | 3,213                         |
| San Luis Obispo | 5,375                        | 1,158                              | 108                                 | 138                             | 868   | 44                                       | 3,162                   | 1,055                         |
| San Mateo       | 15,150                       | 2,752                              | 412                                 | 135                             | 2,100   | 105                                      | 9,874                   | 2,524                         |
| Santa Barbara   | 8,162                        | 1,886                              | 250                                 | 193                             | 1,381   | 62                                       | 4,741                   | 1,535                         |
| Santa Clara     | 35,774                       | 8,352                              | 968                                 | 688                             | 6,509   | 187                                      | 21,572                  | 5,850                         |
| Santa Cruz      | 5,140                        | 1,231                              | 117                                 | 119                             | 942   | 53                                       | 2,946                   | 963                           |
|                 |                              |                                    | 98                                  | 94                              |   |  |                         |                               |
| Shasta          | 4,619                        | 1,021                              | 98                                  | 94                              | 791   | 38                                       | 2,871                   | 727                           |

|            |           |           | L        | Inlimited Civil |             |         |         |         |
|------------|-----------|-----------|----------|-----------------|-------------|---------|---------|---------|
|            | <b>+</b>  | Total     | Motor    | 011             | Other Civil | Small   |         | 0 "     |
| COLINITY   | Total     | Unlimited | Vehicle  | Other           | Complaints  | Claims  | Limited | Small   |
| COUNTY     | Civil     | Civil     | PI/PD/WD | PI/PD/WD        | & Petitions | Appeals | Civil   | Claims  |
|            | (A)       | (B)       | (C)      | (D)             | (E)         | (F)     | (G)     | (H)     |
| STATEWIDE  | 1,085,189 | 204,178   | 27,803   | 21,646          | 147,096     | 7,633   | 688,434 | 192,577 |
| Sierra     | 54        | 28        | 0        | 0               | 28          | 0       | 18      | 8       |
| Siskiyou   | 840       | 191       | 8        | 8               | 172         | 3       | 506     | 143     |
| Solano     | 12,006    | 2,012     | 297      | 175             | 1,450       | 90      | 8,628   | 1,366   |
| Sonoma     | 9,529     | 2,548     | 358      | 200             | 1,937       | 53      | 5,279   | 1,702   |
| Stanislaus | 11,900    | 1,779     | 308      | 153             | 1,282       | 36      | 8,582   | 1,539   |
| Sutter     | 2,258     | 547       | 99       | 46              | 380         | 22      | 1,368   | 343     |
| Tehama     | 1,817     | 324       | 17       | 9               | 295         | 3       | 976     | 517     |
| Trinity    | 220       | 100       | 4        | 6               | 88          | 2       | 76      | 44      |
| Tulare     | 9,147     | 1,497     | 215      | 136             | 1,124       | 22      | 6,503   | 1,147   |
| Tuolumne   | 1,361     | 258       | 31       | 26              | 196         | 5       | 667     | 436     |
| Ventura    | 20,794    | 4,230     | 607      | 435             | 3,060       | 128     | 12,192  | 4,372   |
| Yolo       | 3,576     | 813       | 103      | 43              | 660         | 7       | 2,217   | 546     |
| Yuba       | 1,695     | 370       | 42       | 26              | 288         | 14      | 1,132   | 193     |

(B) Civil Unlimited includes columns (C)–(F.)

(E) Prior to the 2004 Court Statistics Report, this case type included miscellaneous family law petitions that are now reported in Table 11a.

#### Notes:

(i) Incomplete data; reports were submitted for less than a full year.

| Unlimited Civil |                              |                                    |                                     |                          |   |                                   |                         |                               |
|-----------------|------------------------------|------------------------------------|-------------------------------------|--------------------------|---|-----------------------------------|-------------------------|-------------------------------|
| COUNTY          | Total<br>Civil<br><i>(A)</i> | Total<br>Unlimited<br>Civil<br>(B) | Motor<br>Vehicle<br>PI/PD/WD<br>(C) | Other<br>PI/PD/WD<br>(D) | Other Civil<br>Complaints<br>& Petitions<br>(E) | Small<br>Claims<br>Appeals<br>(F) | Limited<br>Civil<br>(G) | Small<br>Claims<br><i>(H)</i> |
| STATEWIDE       | 1,154,503                    | 197,822                            | 28,060                              | 19,884                   | 144,065   | 5,813                             | 754,487                 | 202,194                       |
| Alameda         | 39,681                       | 9,160                              | 1,062                               | 853                      | 7,238   | 7                                 | 23,309                  | 7,212                         |
| Alpine          | 75                           | 40                                 | 7                                   | 4                        | 29  | 0                                 | 29                      | 6                             |
| Amador          | 750                          | 181                                | 41                                  | 15                       | 125   | 0                                 | 398                     | 171                           |
| Butte           | 5,082                        | 643                                | 154                                 | 90                       | 382   | 17                                | 3,625                   | 814                           |
| Calaveras       | 1,169                        | 332                                | 18                                  | 32                       | 276   | 6                                 | 692                     | 145                           |
| Colusa          | 228                          | 45                                 | 6                                   | 4                        | 35  | 0                                 | 127                     | 56                            |
| Contra Costa    | 32,232                       | 5,729                              | 652                                 | 522                      | 4,448   | 107                               | 22,620                  | 3,883                         |
| Del Norte       | 1,673                        | 715                                | 1                                   | 17                       | 697   | 0                                 | 784                     | 174                           |
| El Dorado       | 4,707                        | 1,217                              | 127                                 | 127                      | 927   | 36                                | 2,612                   | 878                           |
| Fresno          | 14,677                       | 1,648                              | 128                                 | 80                       | 1,374   | 66                                | 11,374                  | 1,655                         |
| Glenn           | 523                          | 99                                 | 17                                  | 1                        | 81  | 0                                 | 357                     | 67                            |
| Humboldt        | 2,524                        | 617                                | 42                                  | 42                       | 527   | 6                                 | 1,448                   | 459                           |
| Imperial        | 3,832                        | 613                                | 65                                  | 43                       | 486   | 19                                | 2,763                   | 456                           |
| Inyo            | 261                          | 47                                 | 1                                   | 7                        | 39  | 0                                 | 144                     | 70                            |
| Kern            | 20,419                       | 2,633                              | 711                                 | 431                      | 1,454   | 37                                | 14,920                  | 2,866                         |
| Kings           | 3,066                        | 251                                | 59                                  | 60                       | 132   | 0                                 | 2,455                   | 360                           |
| Lake            | 1,758                        | 366                                | 29                                  | 29                       | 307   | 1                                 | 1,151                   | 241                           |
| Lassen          | 1,161                        | 259                                | 12                                  | 19                       | 221   | 7                                 | 720                     | 182                           |
| Los Angeles     | 338,209                      | 61,381                             | 9,586                               | 7,293                    | 42,049  | 2,453                             | 209,770                 | 67,058                        |
| Madera          | 4,188                        | 580                                | 81                                  | 42                       | 447   | 10                                | 3,237                   | 371                           |
| Marin           | 5,440                        | 1,518                              | 198                                 | 153                      | 1,105   | 62                                | 2,856                   | 1,066                         |
| Mariposa        | 95                           | 66                                 | 2                                   | 1                        | 62  | 1                                 | 26                      | 3                             |
| Mendocino       | 1,897                        | 191                                | 30                                  | 18                       | 135   | 8                                 | 1,402                   | 304                           |
| Merced          | 5,986                        | 613                                | 101                                 | 52                       | 460   | 0                                 | 4,145                   | 1,228                         |
| Modoc           | 203                          | 67                                 | 1                                   | 0                        | 65  | 1                                 | 97                      | 39                            |
| Mono            | 225                          | 71                                 | 5                                   | 9                        | 50  | 7                                 | 72                      | 82                            |
| Monterey        | 7,650                        | 1,507                              | 199                                 | 136                      | 1,165   | 7                                 | 5,263                   | 880                           |
| Napa            | 3,364                        | 932                                | 97                                  | 46                       | 753   | 36                                | 1,903                   | 529                           |
| Nevada          | 2,281                        | 443                                | 47                                  | 44                       | 343   | 9                                 | 1,374                   | 464                           |
| Orange          | 99,015                       | 18,577                             | 2,367                               | 1,832                    | 13,875  | 503                               | 61,840                  | 18,598                        |
| Placer          | 8,057                        | 1,705                              | 276                                 | 156                      | 1,233   | 40                                | 5,135                   | 1,217                         |
| Plumas          | 443                          | 141                                | 4                                   | 9                        | 128   | 0                                 | 225                     | 77                            |
| Riverside       | 90,051                       | 15,549                             | 1,179                               | 586                      | 13,477  | 307                               | 55,749                  | 18,753                        |
| Sacramento      | 79,369                       | 6,238                              | 1,562                               | 659                      | 3,757   | 260                               | 67,681                  | 5,450                         |
| San Benito      | 1,239                        | 176                                | 21                                  | 13                       | 141   | 1                                 | 931                     | 132                           |
| San Bernardino  | 77,273                       | 9,182                              | 1,389                               | 957                      | 6,579   | 257                               | 54,523                  | 13,568                        |
| San Diego       | 91,834                       | 13,851                             | 2,150                               | 1,529                    | 9,492   | 680                               | 58,915                  | 19,068                        |
| San Francisco   | 19,512                       | 6,650                              | 972                                 | 987                      | 4,483   | 208                               | 9,584                   | 3,278                         |
| San Joaquin     | 21,909                       | 2,973                              | 381                                 | 236                      | 2,296   | 60                                | 15,964                  | 2,972                         |
| San Luis Obispo | 5,821                        | 1,236                              | 127                                 | 99                       | 982   | 28                                | 3,544                   | 1,041                         |
| San Mateo       | 14,476                       | 2,737                              | 403                                 | 179                      | 2,069   | 86                                | 9,531                   | 2,208                         |
| Santa Barbara   | 8,128                        | 1,785                              | 218                                 | 142                      | 1,376   | 49                                | 4,828                   | 1,515                         |
| Santa Clara     | 36,746                       | 7,407                              | 895                                 | 574                      | 5,862   | 76                                | 23,478                  | 5,861                         |
| Santa Cruz      | 8,463                        | 2,958                              | 395                                 | 385                      | 2,176   | 2                                 | 4,464                   | 1,041                         |
| Shasta          | 4,958                        | 2,956                              | 130                                 | 86                       | 605   | 41                                | 3,325                   | 771                           |
| Onasta          | 4,900                        | 002                                | 130                                 | 00                       | 003   | 41                                | 3,323                   | 111                           |

|            |                              |                                    | L                                   | Inlimited Civil          |   |                                   |                         |                               |
|------------|------------------------------|------------------------------------|-------------------------------------|--------------------------|---|-----------------------------------|-------------------------|-------------------------------|
| COUNTY     | Total<br>Civil<br><i>(A)</i> | Total<br>Unlimited<br>Civil<br>(B) | Motor<br>Vehicle<br>PI/PD/WD<br>(C) | Other<br>PI/PD/WD<br>(D) | Other Civil<br>Complaints<br>& Petitions<br>(E) | Small<br>Claims<br>Appeals<br>(F) | Limited<br>Civil<br>(G) | Small<br>Claims<br><i>(H)</i> |
| STATEWIDE  | 1,154,503                    | 197,822                            | 28,060                              | 19,884                   | 144,065   | 5,813                             | 754,487                 | 202,194                       |
| Sierra     | (i) 2                        | (i)                                | 0                                   | 0                        | 0   | 0                                 | 1                       | 1                             |
| Siskiyou   | 958                          | 174                                | 10                                  | 26                       | 138   | 0                                 | 642                     | 142                           |
| Solano     | 13,910                       | 2,014                              | 315                                 | 190                      | 1,426   | 83                                | 10,402                  | 1,494                         |
| Sonoma     | 11,337                       | 2,487                              | 351                                 | 211                      | 1,887   | 38                                | 7,319                   | 1,531                         |
| Stanislaus | 16,476                       | 1,685                              | 331                                 | 170                      | 1,163   | 21                                | 10,000                  | 4,791                         |
| Sutter     | 2,319                        | 506                                | 95                                  | 41                       | 348   | 22                                | 1,499                   | 314                           |
| Tehama     | 1,423                        | 150                                | 17                                  | 16                       | 117   | 0                                 | 858                     | 415                           |
| Trinity    | 202                          | 80                                 | 3                                   | 3                        | 73  | 1                                 | 74                      | 48                            |
| Tulare     | 8,693                        | 1,014                              | 200                                 | 102                      | 700   | 12                                | 6,585                   | 1,094                         |
| Tuolumne   | 1,529                        | 292                                | 36                                  | 20                       | 230   | 6                                 | 776                     | 461                           |
| Ventura    | 21,789                       | 4,371                              | 596                                 | 453                      | 3,209   | 113                               | 13,424                  | 3,994                         |
| Yolo       | 3,339                        | 668                                | 116                                 | 34                       | 512   | 6                                 | 2,251                   | 420                           |
| Yuba       | 1,876                        | 390                                | 42                                  | 19                       | 319   | 10                                | 1,266                   | 220                           |

(B) Civil Unlimited includes columns (C)–(F.)

(E) Prior to the 2004 Court Statistics Report, this case type included miscellaneous family law petitions that are now reported in Table 11b.

#### Notes:

(i) Incomplete data; reports were submitted for less than a full year.

|                 |                  | _                     | Before T                                 | rial                  |         | After Trial |                  |
|-----------------|------------------|-----------------------|--|-----------------------|---------|-------------|------------------|
| COUNTY          | Total<br>Filings | Total<br>Dispositions | Dismissal for<br>Delay in<br>Prosecution | Other<br>Before Trial | By Jury | By Court    | Trial de<br>Novo |
|                 | (A)              | (B)                   | (C)                                      | (D)                   | (E)     | (F)         | (G)              |
| STATEWIDE       | 1,085,189        | 1,154,503             | 45,217                                   | 750,130               | 1,432   | 179,804     | 5,710            |
| Alameda         | 38,061           | 39,681                | 0  | 31,655                | 64      | 7,955       | 7                |
| Alpine          | 88               | 75                    | 0  | 75                    | 0       | 0           | 0                |
| Amador          | 796              | 750                   | 22                                       | 553                   | 3       | 172         | 0                |
| Butte           | 4,868            | 5,082                 | 0  | 3,844                 | 2       | 1,219       | 17               |
| Calaveras       | 1,107            | 1,169                 | 20                                       | 848                   | 6       | 291         | 4                |
| Colusa          | 272              | 228                   | 43                                       | 157                   | 0       | 28          | 0                |
| Contra Costa    | 26,403           | 32,232                | 1,367                                    | 24,728                | 15      | 6,021       | 101              |
| Del Norte       | 903              | 1,673                 | 121                                      | 1,337                 | 1       | 214         | 0                |
| El Dorado       | 4,236            | 4,707                 | 192                                      | 3,277                 | 6       | 1,201       | 31               |
| Fresno          | 24,304           | 14,677                | 0  | 11,769                | 43      | 2,799       | 66               |
| Glenn           | 524              | 523                   | 0  | 385                   | 0       | 138         | 0                |
| Humboldt        | 2,651            | 2,524                 | 119                                      | 1,654                 | 6       | 742         | 3                |
| Imperial        | 3,580            | 3,832                 | 143                                      | 3,014                 | 7       | 649         | 19               |
| Inyo            | 302              | 261                   | 0  | 66                    | 0       | 195         | 0                |
| Kern            | 18,454           | 20,419                | 5,290                                    | 10,148                | 66      | 4,878       | 37               |
| Kings           | 2,959            | 3,066                 | 97                                       | 2,697                 | 0       | 272         | 0                |
| Lake            | 1,832            | 1,758                 | 97                                       | 1,323                 | 3       | 292         | 1                |
| Lassen          | 1,165            | 1,161                 | 0  | 1,045                 | 2       | 108         | 6                |
| Los Angeles     | 320,407          | 338,209               | 9,976                                    | 268,820               | 479     | 56,481      | 2,453            |
| Madera          | 4,724            | 4,188                 | 58                                       | 3,507                 | 9       | 605         | 9                |
| Marin           | 5,093            | 5,440                 | 66                                       | 4,382                 | 9       | 921         | 62               |
| Mariposa        | 292              | 95                    | 0  | 43                    | 0       | 51          | 1                |
| Mendocino       | 1,652            | 1,897                 | 159                                      | 1,504                 | 1       | 225         | 8                |
| Merced          | 6,275            | 5,986                 | 60                                       | 4,849                 | 2       | 1,075       | 0                |
| Modoc           | 184              | 203                   | 10                                       | 118                   | 1       | 73          | 1                |
| Mono            | 235              | 225                   | 2  | 136                   | 0       | 80          | 7                |
| Monterey        | 7,525            | 7,650                 | 180                                      | 6,248                 | 9       | 1,206       | 7                |
| Napa            | 3,092            | 3,364                 | 114                                      | 2,517                 | 9       | 695         | 29               |
| Nevada          | 2,234            | 2,281                 | 12                                       | 1,856                 | 5       | 399         | 9                |
| Orange          | 90,485           | 99,015                | 0  | 0                     | 0       | 0           | 503              |
| Placer          | 7,983            | 8,057                 | 56                                       | 6,866                 | 20      | 1,075       | 40               |
| Plumas          | 421              | 443                   | 5  | 339                   | 0       | 99          | (i)              |
| Riverside       | 74,685           | 90,051                | 11,517                                   | 57,583                | 54      | 20,590      | 307              |
| Sacramento      | 84,768           | 79,369                | (i) 6                                    | (i) 1,491             | 0       | (i) 3,953   | (i) 260          |
| San Benito      | 1,234            | 1,239                 | 2  | 1,077                 | 4       | 155         | 1                |
| San Bernardino  | 71,275           | 77,273                | 5,826                                    | 57,768                | 66      | 13,378      | 235              |
| San Diego       | 78,983           | 91,834                | 4,703                                    | 70,943                | 221     | 15,287      | 680              |
| San Francisco   | 22,349           | 19,512                | 391                                      | 15,865                | 83      | 2,965       | 208              |
| San Joaquin     | 19,371           | 21,909                | 530                                      | 16,958                | 26      | 4,336       | 60               |
| San Luis Obispo | 5,375            | 5,821                 | 81                                       | 4,159                 | 14      | 1,539       | 28               |
| San Mateo       | 15,150           | 14,476                | 1  | 12,483                | 21      | 1,885       | 86               |
| Santa Barbara   | 8,162            | 8,128                 | 4  | 6,575                 | 14      | 1,487       | 48               |
| Santa Clara     | 35,774           | 36,746                | 464                                      | 29,841                | 19      | 6,369       | 53               |
| Santa Cruz      | 5,140            | 8,463                 | 3  | 5,062                 | 8       | 3,390       | 0                |
| Shasta          | 4,619            | 4,958                 | 89                                       | 3,900                 | 9       | 919         | 41               |
| C. Moto         | 7,013            | 4,000                 | - 00                                     | 0,000                 | J       | 010         | 71               |

|            |                                |                              | Before T  | Before Trial                 |                       |          |                         |
|------------|--------------------------------|------------------------------|---|------------------------------|-----------------------|----------|-------------------------|
| COUNTY     | Total<br>Filings<br><i>(A)</i> | Total<br>Dispositions<br>(B) | Dismissal for<br>Delay in<br>Prosecution<br>(C) | Other<br>Before Trial<br>(D) | By Jury<br><i>(E)</i> | By Court | Trial de<br>Novo<br>(G) |
| STATEWIDE  | 1,085,189                      | 1,154,503                    | 45,217  | 750,130                      | 1,432                 | 179,804  | 5,710                   |
| Sierra     | 54                             | (i) 2                        | (i)   | (i) 1                        | 0                     | (i) 1    | 0                       |
| Siskiyou   | 840                            | 958                          | 57  | 757                          | 1                     | 143      | 0                       |
| Solano     | 12,006                         | 13,910                       | 591   | 11,457                       | 3                     | 1,776    | 83                      |
| Sonoma     | 9,529                          | 11,337                       | 322   | 9,286                        | 14                    | 1,694    | 23                      |
| Stanislaus | 11,900                         | 16,476                       | 1,659   | 13,687                       | 14                    | 1,096    | 20                      |
| Sutter     | 2,258                          | 2,319                        | 29  | 1,630                        | 8                     | 632      | 20                      |
| Tehama     | 1,817                          | 1,423                        | 20  | 1,030                        | 0                     | 373      | 0                       |
| Trinity    | 220                            | 202                          | 9   | 103                          | 0                     | 89       | 1                       |
| Tulare     | 9,147                          | 8,693                        | 55  | 7,059                        | 10                    | 1,558    | 11                      |
| Tuolumne   | 1,361                          | 1,529                        | 31  | 1,130                        | 2                     | 360      | 6                       |
| Ventura    | 20,794                         | 21,789                       | 545   | 16,337                       | 68                    | 4,731    | 108                     |
| Yolo       | 3,576                          | 3,339                        | 73  | 2,746                        | 2                     | 518      | 0                       |
| Yuba       | 1,695                          | 1,876                        | 0   | 1,442                        | 3                     | 421      | 10                      |

(C)–(G) The total of the manner of disposition categories may not add up to (B) because not all courts were able to submit complete data for all manner of disposition data elements.

(D) Includes transfers, dismissals, and judgments.

(G) Data apply only to small claims appeals.

#### Notes:

(i) Incomplete data; reports were submitted for less than a full year.

|                 |                                |                              | Before Ti                                       | rial                         |                       | After Trial |                         |
|-----------------|--------------------------------|------------------------------|---|------------------------------|-----------------------|-------------|-------------------------|
| COUNTY          | Total<br>Filings<br><i>(A)</i> | Total<br>Dispositions<br>(B) | Dismissal for<br>Delay in<br>Prosecution<br>(C) | Other<br>Before Trial<br>(D) | By Jury<br><i>(E)</i> | By Court    | Trial de<br>Novo<br>(G) |
| STATEWIDE       | 204,178                        | 197,822                      | 7,104   | 133,957                      | 1,204                 | 25,797      | 5,710                   |
| Alameda         | 9,682                          | 9,160                        | 0   | 6,205                        | 50                    | 2,898       | 7                       |
| Alpine          | 33                             | 40                           | 0   | 40                           | 0                     | 2,090       | 0                       |
| Amador          | 223                            | 181                          | 2   | 141                          | 3                     | 35          | 0                       |
| Butte           | 789                            | 643                          | 0   | 470                          | 2                     | 154         | 17                      |
| Calaveras       | 318                            | 332                          | 3   | 234                          | 6                     | 85          | 4                       |
| Colusa          | 78                             | 45                           | 8   | 37                           | 0                     | 0           | 0                       |
| Contra Costa    | 5,061                          | 5,729                        | 380   | 4,226                        | 15                    | 1,007       | 101                     |
| Del Norte       | 483                            | 715                          | 43  | 664                          | 1                     | 7           | 0                       |
| El Dorado       | 1,007                          | 1,217                        | 8   | 781                          | 5                     | 392         | 31                      |
| Fresno          | 4,632                          | 1,648                        | 0   | 1,347                        | 42                    | 193         | 66                      |
| Glenn           | 83                             | 99                           | 0   | 61                           | 0                     | 38          | 0                       |
| Humboldt        | 793                            | 617                          | 57  | 300                          | 6                     | 251         | 3                       |
| Imperial        | 571                            | 613                          | 38  | 393                          | 5                     | 158         | 19                      |
| Inyo            | 91                             | 47                           | 0   | 17                           | 0                     | 30          | 0                       |
| Kern            | 1,947                          | 2,633                        | 548   | 1,885                        | 66                    | 97          | 37                      |
| Kings           | 301                            | 251                          | 0   | 251                          | 0                     | 0           | 0                       |
| Lake            | 434                            | 366                          | 74  | 206                          | 2                     | 83          | 1                       |
| Lassen          | 233                            | 259                          | 0   | 245                          | 1                     | 7           | 6                       |
| Los Angeles     | 61,350                         | 61,381                       | 2,167   | 51,793                       | 440                   | 4,528       | 2,453                   |
| Madera          | 578                            | 580                          | 7   | 383                          | 7                     | 174         | 9                       |
| Marin           | 1,534                          | 1,518                        | 11  | 1,291                        | 8                     | 146         | 62                      |
| Mariposa        | 205                            | 66                           | 0   | 39                           | 0                     | 26          | 1                       |
| Mendocino       | 211                            | 191                          | 4   | 176                          | 0                     | 3           | 8                       |
| Merced          | 819                            | 613                          | 53  | 429                          | 0                     | 131         | 0                       |
| Modoc           | 51                             | 67                           | 6   | 27                           | 0                     | 33          | 1                       |
| Mono            | 78                             | 71                           | 0   | 64                           | 0                     | 0           | 7                       |
| Monterey        | 1,731                          | 1,507                        | 23  | 1,120                        | 9                     | 348         | 7                       |
| Napa            | 822                            | 932                          | 43  | 640                          | 9                     | 211         | 29                      |
| Nevada          | 505                            | 443                          | 3   | 401                          | 4                     | 26          | 9                       |
| Orange          | 19,528                         | 18,577                       | 0   | 0                            | 0                     | 0           | 503                     |
| Placer          | 1,883                          | 1,705                        | 1   | 1,617                        | 19                    | 28          | 40                      |
| Plumas          | 141                            | 141                          | 3   | 89                           | 0                     | 49          | (i)                     |
| Riverside       | 13,218                         | 15,549                       | 1,194   | 9,802                        | 52                    | 4,194       | 307                     |
| Sacramento      | 7,483                          | 6,238                        | 0   | (i)                          | 0                     | (i)         | (i) 260                 |
| San Benito      | 190                            | 176                          | 2   | 148                          | 4                     | 21          | 1                       |
| San Bernardino  | 9,987                          | 9,182                        | 948   | 7,424                        | 49                    | 526         | 235                     |
| San Diego       | 14,567                         | 13,851                       | 241   | 10,682                       | 142                   | 2,106       | 680                     |
| San Francisco   | 8,288                          | 6,650                        | 152   | 6,126                        | 72                    | 92          | 208                     |
| San Joaquin     | 3,153                          | 2,973                        | 172   | 1,995                        | 16                    | 731         | 60                      |
| San Luis Obispo | 1,158                          | 1,236                        | 67  | 685                          | 12                    | 444         | 28                      |
| San Mateo       | 2,752                          | 2,737                        | 1   | 2,573                        | 16                    | 61          | 86                      |
| Santa Barbara   | 1,886                          | 1,785                        | 2   | 1,556                        | 13                    | 166         | 48                      |
| Santa Clara     | 8,352                          | 7,407                        | 105   | 5,511                        | 15                    | 1,723       | 53                      |
| Santa Cruz      | 1,231                          | 2,958                        | 2   | 919                          | 7                     | 2,030       | 0                       |
| Shasta          | 1,021                          | 862                          | 0   | 655                          | 8                     | 158         | 41                      |
|                 |                                |                              |   |                              |                       |             |                         |

|            |                                |                              | Before Trial                                    |                              |                       | After Trial |                         |
|------------|--------------------------------|------------------------------|---|------------------------------|-----------------------|-------------|-------------------------|
| COUNTY     | Total<br>Filings<br><i>(A)</i> | Total<br>Dispositions<br>(B) | Dismissal for<br>Delay in<br>Prosecution<br>(C) | Other<br>Before Trial<br>(D) | By Jury<br><i>(E)</i> | By Court    | Trial de<br>Novo<br>(G) |
| STATEWIDE  | 204,178                        | 197,822                      | 7,104   | 133,957                      | 1,204                 | 25,797      | 5,710                   |
| Sierra     | 28                             | (i)                          | (i)   | (i)                          | 0                     | 0           | 0                       |
| Siskiyou   | 191                            | 174                          | 7   | 124                          | 1                     | 42          | 0                       |
| Solano     | 2,012                          | 2,014                        | 93  | 1,767                        | 2                     | 69          | 83                      |
| Sonoma     | 2,548                          | 2,487                        | 97  | 1,829                        | 14                    | 525         | 23                      |
| Stanislaus | 1,779                          | 1,685                        | 326   | 1,309                        | 13                    | 17          | 20                      |
| Sutter     | 547                            | 506                          | 10  | 260                          | 8                     | 208         | 20                      |
| Tehama     | 324                            | 150                          | 0   | 134                          | 0                     | 16          | 0                       |
| Trinity    | 100                            | 80                           | 6   | 34                           | 0                     | 39          | 1                       |
| Tulare     | 1,497                          | 1,014                        | 30  | 837                          | 10                    | 126         | 11                      |
| Tuolumne   | 258                            | 292                          | 8   | 201                          | 2                     | 75          | 6                       |
| Ventura    | 4,230                          | 4,371                        | 99  | 3,004                        | 44                    | 1,116       | 108                     |
| Yolo       | 813                            | 668                          | 60  | 540                          | 1                     | 67          | 0                       |
| Yuba       | 370                            | 390                          | 0   | 270                          | 3                     | 107         | 10                      |

(C)–(G) The total of the manner of disposition categories may not add up to (B) because not all courts were able to submit complete data for all manner of disposition data elements.

(D) Includes transfers, dismissals, and judgments.

(G) Data apply only to small claims appeals.

#### Notes:

(i) Incomplete data; reports were submitted for less than a full year.

# Unlimited Civil: Motor Vehicle Personal Injury, Property Damage, and Wrongful Death—Method of Disposition, by County

Superior Courts
Table 5c

Fiscal Year 2010-11

|                        |                                | _                                     | Before T                               | rial                         | After T    | rial         |
|------------------------|--------------------------------|---------------------------------------|--|------------------------------|------------|--------------|
| COUNTY                 | Total<br>Filings<br><i>(A)</i> | Total<br>Dispositions<br>( <i>B</i> ) | Dismissal for Delay in Prosecution (C) | Other<br>Before Trial<br>(D) | By Jury    | By Court     |
| STATEWIDE              | 27,803                         | 28,060                                | 709                                    | 22,032                       | (E)<br>339 | (F)<br>1,051 |
| Alameda                | 1,084                          | 1,062                                 | 0                                      | 1,044                        | 16         | 2            |
| Alpine                 | 1,004                          | 7                                     | 0                                      | 7                            | 0          | 0            |
| Amador                 | 39                             | 7<br>41                               | 0                                      | 39                           | 1          | 1            |
| Butte                  | 149                            | 154                                   | 0                                      | 136                          | 0          |              |
| Calaveras              | 149                            | 18                                    | 0                                      | 18                           |            | 18<br>0      |
|                        |                                |                                       | 2                                      |                              | 0          | 0            |
| Colusa<br>Contra Costa | 5<br>594                       | 6<br>652                              | 23                                     | 4                            | 0          |              |
|                        |                                |                                       |  | 603                          | 4          | 22           |
| Del Norte              | 8                              | 1                                     | 0                                      | 1                            | 0          | 0            |
| El Dorado              | 103                            | 127                                   | 0                                      | 104                          | 1          | 22           |
| Fresno                 | 765                            | 128                                   | 0                                      | 109                          | 12         | 7            |
| Glenn                  | 9                              | 17                                    | 0                                      | 12                           | 0          | 5            |
| Humboldt               | 42                             | 42                                    | 2                                      | 38                           | 1          | 1            |
| Imperial .             | 62                             | 65                                    | 1                                      | 63                           | 0          | 1            |
| Inyo                   | 8                              | 1                                     | 0                                      | 0                            | 0          | 1            |
| Kern                   | 542                            | 711                                   | 186                                    | 473                          | 10         | 42           |
| Kings                  | 51                             | 59                                    | 0                                      | 59                           | 0          | 0            |
| Lake                   | 40                             | 29                                    | 0                                      | 27                           | 1          | 1            |
| Lassen                 | 9                              | 12                                    | 0                                      | 11                           | 1          | 0            |
| Los Angeles            | 9,419                          | 9,586                                 | 267                                    | 9,095                        | 134        | 90           |
| Madera                 | 86                             | 81                                    | 0                                      | 76                           | 1          | 4            |
| Marin                  | 208                            | 198                                   | 2                                      | 193                          | 3          | 0            |
| Mariposa               | 4                              | 2                                     | 0                                      | 2                            | 0          | 0            |
| Mendocino              | 11                             | 30                                    | 0                                      | 30                           | 0          | 0            |
| Merced                 | 107                            | 101                                   | 6                                      | 95                           | 0          | 0            |
| Modoc                  | 1                              | 1                                     | 0                                      | 1                            | 0          | 0            |
| Mono                   | 1                              | 5                                     | 0                                      | 5                            | 0          | 0            |
| Monterey               | 197                            | 199                                   | 1                                      | 185                          | 5          | 8            |
| Napa                   | 78                             | 97                                    | 1                                      | 94                           | 1          | 1            |
| Nevada                 | 42                             | 47                                    | 2                                      | 43                           | 2          | 0            |
| Orange                 | 2,251                          | 2,367                                 | 0                                      | 0                            | 0          | 0            |
| Placer                 | 311                            | 276                                   | 0                                      | 270                          | 5          | 1            |
| Plumas                 | 7                              | 4                                     | 0                                      | 4                            | 0          | 0            |
| Riverside              | 999                            | 1,179                                 | 20                                     | 1,091                        | 19         | 49           |
| Sacramento             | 1,700                          | 1,562                                 | 0                                      | 0                            | 0          | 0            |
| San Benito             | 20                             | 21                                    | 0                                      | 20                           | 0          | 1            |
| San Bernardino         | 1,223                          | 1,389                                 | 65                                     | 1,294                        | 16         | 14           |
| San Diego              | 2,196                          | 2,150                                 | 10                                     | 1,719                        | 35         | 386          |
| San Francisco          | 922                            | 972                                   | 20                                     | 933                          | 16         | 3            |
| San Joaquin            | 452                            | 381                                   | 5                                      | 366                          | 3          | 7            |
| San Luis Obispo        | 108                            | 127                                   | 8                                      | 108                          | 5          | 6            |
| San Mateo              | 412                            | 403                                   | 0                                      | 392                          | 6          | 5            |
| Santa Barbara          | 250                            | 218                                   | 0                                      | 214                          | 2          | 2            |
| Santa Clara            | 968                            | 895                                   | 0                                      | 867                          | 4          | 24           |
| Santa Cruz             | 117                            | 395                                   | 0                                      | 121                          | 2          | 272          |
| Shasta                 | 98                             | 130                                   | 0                                      | 128                          | 2          | 0            |

# Unlimited Civil: Motor Vehicle Personal Injury, Property Damage, and Wrongful Death—Method of Disposition, by County

Superior Courts
Table 5c

Fiscal Year 2010-11

|            |                                |                                     | Before T  | After T                             | After Trial           |                        |
|------------|--------------------------------|-------------------------------------|---|-------------------------------------|-----------------------|------------------------|
| COUNTY     | Total<br>Filings<br><i>(A)</i> | Total<br>Dispositions<br><i>(B)</i> | Dismissal for<br>Delay in<br>Prosecution<br>(C) | Other<br>Before Trial<br><i>(D)</i> | By Jury<br><i>(E)</i> | By Court<br><i>(F)</i> |
| STATEWIDE  | 27,803                         | 28,060                              | 709   | 22,032                              | 339                   | 1,051                  |
| Sierra     | 0                              | (i)                                 | 0   | (i)                                 | 0                     | 0                      |
| Siskiyou   | 8                              | 10                                  | 1   | 9                                   | 0                     | 0                      |
| Solano     | 297                            | 315                                 | 19  | 292                                 | 1                     | 3                      |
| Sonoma     | 358                            | 351                                 | 3   | 342                                 | 5                     | 1                      |
| Stanislaus | 308                            | 331                                 | 58  | 270                                 | 3                     | 0                      |
| Sutter     | 99                             | 95                                  | 4   | 75                                  | 4                     | 12                     |
| Tehama     | 17                             | 17                                  | 0   | 16                                  | 0                     | 1                      |
| Trinity    | 4                              | 3                                   | 0   | 3                                   | 0                     | 0                      |
| Tulare     | 215                            | 200                                 | 2   | 191                                 | 4                     | 3                      |
| Tuolumne   | 31                             | 36                                  | 0   | 35                                  | 0                     | 1                      |
| Ventura    | 607                            | 596                                 | 1   | 552                                 | 12                    | 31                     |
| Yolo       | 103                            | 116                                 | 0   | 115                                 | 1                     | 0                      |
| Yuba       | 42                             | 42                                  | 0   | 38                                  | 1                     | 3                      |

#### Column Key:

(C)–(F) The total of the manner of disposition categories may not add up to (B) because not all courts were able to submit complete

data for all manner of disposition data elements. Includes transfers, dismissals, and judgments.

#### Notes:

(D)

(i) Incomplete data; reports were submitted for less than a full year.

# Unlimited Civil: Other Personal Injury, Property Damage, and Wrongful Death—Method of Disposition, by County Fiscal Year 2010–11

|                 |                  |                       | Before 7                                 | rial                  | After T | rial     |
|-----------------|------------------|-----------------------|--|-----------------------|---------|----------|
| COUNTY          | Total<br>Filings | Total<br>Dispositions | Dismissal for<br>Delay in<br>Prosecution | Other<br>Before Trial | By Jury | By Court |
|                 | (A)              | (B)                   | (C)                                      | (D)                   | (E)     | (F)      |
| STATEWIDE       | 21,646           | 19,884                | 548                                      | 15,365                | 345     | 1,135    |
| Alameda         | 925              | 853                   | 0  | 829                   | 15      | 9        |
| Alpine          | 12               | 4                     | 0  | 4                     | 0       | 0        |
| Amador          | 12               | 15                    | 1  | 13                    | 0       | 1        |
| Butte           | 105              | 90                    | 0  | 67                    | 2       | 21       |
| Calaveras       | 22               | 32                    | 0  | 31                    | 0       | 1        |
| Colusa          | 2                | 4                     | 1  | 3                     | 0       | 0        |
| Contra Costa    | 379              | 522                   | 18                                       | 389                   | 6       | 109      |
| Del Norte       | 38               | 17                    | 4  | 11                    | 0       | 2        |
| El Dorado       | 105              | 127                   | 0  | 63                    | 1       | 63       |
| Fresno          | 390              | 80                    | 0  | 63                    | 5       | 12       |
| Glenn           | 2                | 1                     | 0  | 0                     | 0       | 1        |
| Humboldt        | 48               | 42                    | 1  | 39                    | 0       | 2        |
| Imperial        | 50               | 43                    | 2  | 34                    | 2       | 5        |
| Inyo            | 6                | 7                     | 0  | 6                     | 0       | 1        |
| Kern            | 330              | 431                   | 87                                       | 308                   | 8       | 28       |
| Kings           | 83               | 60                    | 0  | 60                    | 0       | 0        |
| Lake            | 21               | 29                    | 0  | 26                    | 0       | 3        |
| Lassen          | 15               | 19                    | 0  | 19                    | 0       | 0        |
| Los Angeles     | 8,086            | 7,293                 | 240                                      | 6,782                 | 155     | 116      |
| Madera          | 58               | 42                    | 1  | 38                    | 1       | 2        |
| Marin           | 148              | 153                   | 4  | 144                   | 1       | 4        |
| Mariposa        | 6                | 1                     | 0  | 0                     | 0       | 1        |
| Mendocino       | 10               | 18                    | 0  | 18                    | 0       | 0        |
| Merced          | 76               | 52                    | 5  | 43                    | 0       | 4        |
| Modoc           | 1                | 0                     | 0  | 0                     | 0       | 0        |
| Mono            | 7                | 9                     | 0  | 9                     | 0       | 0        |
| Monterey        | 152              | 136                   | 5  | 129                   | 0       | 2        |
| Napa            | 52               | 46                    | 1  | 42                    | 3       | 0        |
| Nevada          | 49               | 44                    | 1  | 42                    | 0       | 1        |
| Orange          | 1,821            | 1,832                 | 0  | 0                     | 0       | 0        |
| Placer          | 177              | 156                   | 0  | 147                   | 8       | 1        |
| Plumas          | 14               | 9                     | 0  | 8                     | 0       | 1        |
| Riverside       | 551              | 586                   | 12                                       | 552                   | 6       | 16       |
| Sacramento      | 879              | 659                   | 0  | 0                     | 0       | 0        |
| San Benito      | 17               | 13                    | 0  | 13                    | 0       | 0        |
| San Bernardino  | 972              | 957                   | 57                                       | 871                   | 13      | 16       |
| San Diego       | 1,720            | 1,529                 | 13                                       | 1,210                 | 30      | 276      |
| San Francisco   | 1,403            | 987                   | 25                                       | 908                   | 31      | 23       |
| San Joaquin     | 272              | 236                   | 2  | 217                   | 8       | 9        |
| San Luis Obispo | 138              | 99                    | 8  | 80                    | 1       | 10       |
| San Mateo       | 135              | 179                   | 0  | 175                   | 0       | 4        |
| Santa Barbara   | 193              | 142                   | 0  | 135                   | 4       | 3        |
| Santa Clara     | 688              | 574                   | 1  | 546                   | 3       | 24       |
| Santa Cruz      | 119              | 385                   | 0  | 90                    | 4       | 291      |
| Shasta          | 94               | 86                    | 0  | 79                    | 6       | 1        |

# Unlimited Civil: Other Personal Injury, Property Damage, and Wrongful Death—Method of Disposition, by County

Superior Courts
Table 5d

Fiscal Year 2010-11

|            |                                |                        | Before T                               | Before Trial                 |                       | After Trial |  |
|------------|--------------------------------|------------------------|--|------------------------------|-----------------------|-------------|--|
| COUNTY     | Total<br>Filings<br><i>(A)</i> | Total Dispositions (B) | Dismissal for Delay in Prosecution (C) | Other<br>Before Trial<br>(D) | By Jury<br><i>(E)</i> | By Court    |  |
| STATEWIDE  | 21,646                         | 19,884                 | 548                                    | 15,365                       | 345                   | 1,135       |  |
| Sierra     | 0                              | 0                      | 0                                      | 0                            | 0                     | 0           |  |
| Siskiyou   | 8                              | 26                     | 1                                      | 21                           | 0                     | 4           |  |
| Solano     | 175                            | 190                    | 13                                     | 176                          | 1                     | 0           |  |
| Sonoma     | 200                            | 211                    | 5                                      | 199                          | 3                     | 4           |  |
| Stanislaus | 153                            | 170                    | 35                                     | 129                          | 4                     | 2           |  |
| Sutter     | 46                             | 41                     | 2                                      | 32                           | 2                     | 5           |  |
| Tehama     | 9                              | 16                     | 0                                      | 16                           | 0                     | 0           |  |
| Trinity    | 6                              | 3                      | 0                                      | 3                            | 0                     | 0           |  |
| Tulare     | 136                            | 102                    | 2                                      | 94                           | 4                     | 2           |  |
| Tuolumne   | 26                             | 20                     | 0                                      | 19                           | 1                     | 0           |  |
| Ventura    | 435                            | 453                    | 1                                      | 386                          | 17                    | 49          |  |
| Yolo       | 43                             | 34                     | 0                                      | 32                           | 0                     | 2           |  |
| Yuba       | 26                             | 19                     | 0                                      | 15                           | 0                     | 4           |  |

#### Column Key:

(C)–(F) The total of the manner of disposition categories may not add up to (B) because not all courts were able to submit complete data for all manner of disposition data elements.

Includes transfers, dismissals, and judgments.

#### Notes:

(D)

(i) Incomplete data; reports were submitted for less than a full year.

### Unlimited Civil: Other Civil Complaints and Petitions— Method of Disposition, by County

Fiscal Year 2010-11

|                 |         |              | Before T                  | Trial        | After T | rial     |
|-----------------|---------|--------------|---------------------------|--------------|---------|----------|
|                 | Total   | Total        | Dismissal for<br>Delay in | Other        |         |          |
| COUNTY          | Filings | Dispositions | Prosecution               | Before Trial | By Jury | By Court |
| OTATEMINE       | (A)     | (B)          | (C)                       | (D)          | (E)     | (F)      |
| STATEWIDE       | 147,096 | 144,065      | 5,847                     | 96,457       | 520     | 23,611   |
| Alameda         | 7,334   | 7,238        | 0                         | 4,332        | 19      | 2,887    |
| Alpine          | 21      | 29           | 0                         | 29           | 0       | 0        |
| Amador          | 167     | 125          | 1                         | 89           | 2       | 33       |
| Butte           | 508     | 382          | 0                         | 267          | 0       | 115      |
| Calaveras       | 275     | 276          | 3                         | 183          | 6       | 84       |
| Colusa          | 71      | 35           | 5                         | 30           | 0       | 0        |
| Contra Costa    | 3,886   | 4,448        | 339                       | 3,228        | 5       | 876      |
| Del Norte       | 437     | 697          | 39                        | 652          | 1       | 5        |
| El Dorado       | 752     | 927          | 8                         | 609          | 3       | 307      |
| Fresno          | 3,375   | 1,374        | 0                         | 1,175        | 25      | 174      |
| Glenn           | 72      | 81           | 0                         | 49           | 0       | 32       |
| Humboldt        | 683     | 527          | 54                        | 220          | 5       | 248      |
| Imperial        | 439     | 486          | 35                        | 296          | 3       | 152      |
| Inyo            | 74      | 39           | 0                         | 11           | 0       | 28       |
| Kern            | 1,060   | 1,454        | 275                       | 1,104        | 48      | 27       |
| Kings           | 156     | 132          | 0                         | 132          | 0       | 0        |
| Lake            | 372     | 307          | 74                        | 153          | 1       | 79       |
| Lassen          | 199     | 221          | 0                         | 214          | 0       | 7        |
| Los Angeles     | 41,022  | 42,049       | 1,660                     | 35,916       | 151     | 4,322    |
| Madera          | 430     | 447          | 6                         | 268          | 5       | 168      |
| Marin           | 1,119   | 1,105        | 5                         | 954          | 4       | 142      |
| Mariposa        | 192     | 62           | 0                         | 37           | 0       | 25       |
| Mendocino       | 179     | 135          | 4                         | 128          | 0       | 3        |
| Merced          | 615     | 460          | 42                        | 291          | 0       | 127      |
| Modoc           | 48      | 65           | 6                         | 26           | 0       | 33       |
| Mono            | 60      | 50           | 0                         | 50           | 0       | 0        |
| Monterey        | 1,346   | 1,165        | 17                        | 806          | 4       | 338      |
| Napa            | 654     | 753          | 41                        | 497          | 5       | 210      |
| Nevada          | 397     | 343          | 0                         | 316          | 2       | 25       |
| Orange          | 14,834  | 13,875       | 0                         | 0            | 0       | 0        |
| Placer          | 1,325   | 1,233        | 1                         | 1,200        | 6       | 26       |
| Plumas          | 120     | 128          | 3                         | 77           | 0       | 48       |
| Riverside       | 11,360  | 13,477       | 1,162                     | 8,159        | 27      | 4,129    |
| Sacramento      | 4,789   | 3,757        | 0                         | (i)          | 0       | (i)      |
| San Benito      | 150     | 141          | 2                         | 115          | 4       | 20       |
| San Bernardino  | 7,487   | 6,579        | 826                       | 5,237        | 20      | 496      |
| San Diego       | 9,446   | 9,492        | 218                       | 7,753        | 77      | 1,444    |
| San Francisco   | 5,747   | 4,483        | 107                       | 4,285        | 25      | 66       |
| San Joaquin     | 2,344   | 2,296        | 165                       | 1,412        | 5       | 715      |
| San Luis Obispo | 868     | 982          | 51                        | 497          | 6       | 428      |
| San Mateo       | 2,100   | 2,069        | 1                         | 2,006        | 10      | 52       |
| Santa Barbara   | 1,381   | 1,376        | 2                         | 1,206        | 7       | 161      |
| Santa Clara     | 6,509   | 5,862        | 104                       | 4,075        | 8       | 1,675    |
| Santa Cruz      | 942     | 2,176        | 2                         | 706          | 1       | 1,467    |
| Shasta          | 791     | 605          | 0                         | 448          | 0       | 157      |
|                 |         |              |                           |              |         |          |

### Unlimited Civil: Other Civil Complaints and Petitions— Method of Disposition, by County

Superior Courts
Table 5e

Fiscal Year 2010-11

|            |                                |                              | Before Trial                                    |                              | After 7               | After Trial |  |
|------------|--------------------------------|------------------------------|---|------------------------------|-----------------------|-------------|--|
| COUNTY     | Total<br>Filings<br><i>(A)</i> | Total<br>Dispositions<br>(B) | Dismissal for<br>Delay in<br>Prosecution<br>(C) | Other<br>Before Trial<br>(D) | By Jury<br><i>(E)</i> | By Court    |  |
| STATEWIDE  | 147,096                        | 144,065                      | 5,847   | 96,457                       | 520                   | 23,611      |  |
| Sierra     | 28                             | (i)                          | (i)   | (i)                          | 0                     | 0           |  |
| Siskiyou   | 172                            | 138                          | 5   | 94                           | 1                     | 38          |  |
| Solano     | 1,450                          | 1,426                        | 61  | 1,299                        | 0                     | 66          |  |
| Sonoma     | 1,937                          | 1,887                        | 89  | 1,273                        | 6                     | 520         |  |
| Stanislaus | 1,282                          | 1,163                        | 233   | 909                          | 6                     | 15          |  |
| Sutter     | 380                            | 348                          | 4   | 151                          | 2                     | 191         |  |
| Tehama     | 295                            | 117                          | 0   | 102                          | 0                     | 15          |  |
| Trinity    | 88                             | 73                           | 6   | 28                           | 0                     | 39          |  |
| Tulare     | 1,124                          | 700                          | 26  | 551                          | 2                     | 121         |  |
| Tuolumne   | 196                            | 230                          | 8   | 147                          | 1                     | 74          |  |
| Ventura    | 3,060                          | 3,209                        | 97  | 2,061                        | 15                    | 1,036       |  |
| Yolo       | 660                            | 512                          | 60  | 387                          | 0                     | 65          |  |
| Yuba       | 288                            | 319                          | 0   | 217                          | 2                     | 100         |  |

#### Column Key:

(C)–(F) The total of the manner of disposition categories may not add up to (B) because not all courts were able to submit complete data for all manner of disposition data elements.

(D) Includes transfers, dismissals, and judgments.

#### Notes:

(i) Incomplete data; reports were submitted for less than a full year.

|                 |                  |                    | Stage of Case  | at Disposition      |
|-----------------|------------------|--------------------|----------------|---------------------|
| COUNTY          | Total<br>Filings | Total Dispositions | Before Hearing | After Trial de Novo |
|                 | (A)              | (B)                | (C)            | (D)                 |
| STATEWIDE       | 7,633            | 5,813              | 103            | 5,710               |
| Alameda         | 339              | 7                  | 0              | 7                   |
| Alpine          | 0                | 0                  | 0              | 0                   |
| Amador          | 5                | 0                  | 0              | 0                   |
| Butte           | 27               | 17                 | 0              | 17                  |
| Calaveras       | 5                | 6                  | 2              | 4                   |
| Colusa          | 0                | 0                  | 0              | 0                   |
| Contra Costa    | 202              | 107                | 6              | 101                 |
| Del Norte       | 0                | 0                  | 0              | 0                   |
| El Dorado       | 47               | 36                 | 5              | 31                  |
| Fresno          | 102              | 66                 | 0              | 66                  |
| Glenn           | 0                | 0                  | 0              | 0                   |
| Humboldt        | 20               | 6                  | 3              | 3                   |
| Imperial        | 20               | 19                 | 0              | 19                  |
| Inyo            | 3                | 0                  | 0              | 0                   |
| Kern            | 15               | 37                 | 0              | 37                  |
| Kings           | 11               | 0                  | 0              | 0                   |
| Lake            | 1                | 1                  | 0              | 1                   |
| Lassen          | 10               | 7                  | 1              | 6                   |
| Los Angeles     | 2,823            | 2,453              | 0              | 2,453               |
| Madera          | 4                | 10                 | 1              | 9                   |
| Marin           | 59               | 62                 | 0              | 62                  |
| Mariposa        | 3                | 1                  | 0              | 1                   |
| Mendocino       | 11               | 8                  | 0              | 8                   |
| Merced          | 21               | 0                  | 0              | 0                   |
| Modoc           | 1                | 1                  | 0              | 1                   |
| Mono            | 10               | 7                  | 0              | 7                   |
| Monterey        | 36               | 7                  | 0              | 7                   |
| Napa            | 38               | 36                 | 7              | 29                  |
| Nevada          | 17               | 9                  | 0              | 9                   |
| Orange          | 622              | 503                |                | 503                 |
| Placer          | 70               | 40                 | 0              | 40                  |
| Plumas          | 0                | 0                  | 0              | 0                   |
| Riverside       | 308              | 307                | 0              | 307                 |
| Sacramento      | 115              | 260                | 0              | 260                 |
| San Benito      | 3                | 1                  | 0              | 1                   |
| San Bernardino  | 305              | 257                | 22             | 235                 |
| San Diego       | 1,205            | 680                | 0              | 680                 |
| San Francisco   | 216              | 208                | 0              | 208                 |
| San Joaquin     | 85               | 60                 | 0              | 60                  |
| San Luis Obispo | 44               | 28                 | 0              | 28                  |
| San Mateo       | 105              | 86                 | 0              | 86                  |
| Santa Barbara   | 62               | 49                 | 1              | 48                  |
| Santa Clara     | 187              | 76                 | 23             | 53                  |
| Santa Cruz      | 53               | 2                  | 2              | 0                   |
| Shasta          | 38               | 41                 | 0              | 41                  |
|                 |                  |                    |                |                     |

|            |                  |                       | Stage of Case at Disposition |                     |  |
|------------|------------------|-----------------------|------------------------------|---------------------|--|
| COUNTY     | Total<br>Filings | Total<br>Dispositions | Before Hearing               | After Trial de Novo |  |
|            | (A)              | (B)                   | (C)                          | (D)                 |  |
| STATEWIDE  | 7,633            | 5,813                 | 103                          | 5,710               |  |
| Sierra     | 0                | 0                     | 0                            | 0                   |  |
| Siskiyou   | 3                | 0                     | 0                            | 0                   |  |
| Solano     | 90               | 83                    | 0                            | 83                  |  |
| Sonoma     | 53               | 38                    | 15                           | 23                  |  |
| Stanislaus | 36               | 21                    | 1                            | 20                  |  |
| Sutter     | 22               | 22                    | 2                            | 20                  |  |
| Tehama     | 3                | 0                     | 0                            | 0                   |  |
| Trinity    | 2                | 1                     | 0                            | 1                   |  |
| Tulare     | 22               | 12                    | 1                            | 11                  |  |
| Tuolumne   | 5                | 6                     | 0                            | 6                   |  |
| Ventura    | 128              | 113                   | 5                            | 108                 |  |
| Yolo       | 7                | 6                     | 6                            | 0                   |  |
| Yuba       | 14               | 10                    | 0                            | 10                  |  |

(C)–(D) The total of the manner of disposition categories may not add up to (B) because not all courts were able to submit complete data for all manner of disposition data elements.

(C) Data are available only for courts reporting data via the Judicial Branch Statistical Information System (JBSIS).

#### Notes:

(i) Incomplete data; reports were submitted for less than a full year.

### Limited Civil—Method of Disposition, by County Fiscal Year 2010–11

|                 |         | _            | Before 7      | rial         | After T | rial     |
|-----------------|---------|--------------|---------------|--------------|---------|----------|
|                 |         | •            | Dismissal for |              |         |          |
|                 | Total   | Total        | Delay in      | Other        |         |          |
| COUNTY          | Filings | Dispositions | Prosecution   | Before Trial | By Jury | By Court |
|                 | (A)     | (B)          | (C)           | (D)          | (E)     | (F)      |
| STATEWIDE       | 688,434 | 754,487      | 19,853        | 558,427      | 228     | 46,417   |
| Alameda         | 21,122  | 23,309       | 0             | 22,611       | 14      | 684      |
| Alpine          | 35      | 29           | 0             | 29           | 0       | 0        |
| Amador          | 423     | 398          | 2             | 368          | 0       | 28       |
| Butte           | 3,267   | 3,625        | 0             | 3,174        | 0       | 451      |
| Calaveras       | 640     | 692          | 16            | 596          | 0       | 80       |
| Colusa          | 154     | 127          | 27            | 93           | 0       | 7        |
| Contra Costa    | 17,546  | 22,620       | 575           | 19,548       | 0       | 2,497    |
| Del Norte       | 335     | 784          | 52            | 658          | 0       | 74       |
| El Dorado       | 2,418   | 2,612        | 168           | 2,245        | 1       | 198      |
| Fresno          | 16,440  | 11,374       | 0             | 9,416        | 1       | 1,957    |
| Glenn           | 373     | 357          | 0             | 312          | 0       | 45       |
| Humboldt        | 1,388   | 1,448        | 45            | 1,237        | 0       | 166      |
| Imperial        | 2,519   | 2,763        | 76            | 2,498        | 2       | 187      |
| Inyo            | 137     | 144          | 0             | 48           | 0       | 96       |
| Kern            | 13,847  | 14,920       | 4,203         | 7,762        | 0       | 2,955    |
| Kings           | 2,326   | 2,455        | 97            | 2,358        | 0       | 0        |
| Lake            | 1,119   | 1,151        | 20            | 1,008        | 1       | 80       |
| Lassen          | 729     | 720          | 0             | 707          | 1       | 12       |
| Los Angeles     | 194,752 | 209,770      | 6,325         | 190,524      | 39      | 12,882   |
| Madera          | 3,778   | 3,237        | 14            | 3,031        | 2       | 190      |
| Marin           | 2,546   | 2,856        | 21            | 2,710        | 1       | 124      |
| Mariposa        | 70      | 26           | 0             | 4            | 0       | 22       |
| Mendocino       | 1,131   | 1,402        | 70            | 1,282        | 1       | 49       |
| Merced          | 4,224   | 4,145        | 3             | 3,844        | 2       | 296      |
| Modoc           | 92      | 97           | 1             | 82           | 1       | 13       |
| Mono            | 66      | 72           | 1             | 64           | 0       | 7        |
| Monterey        | 4,797   | 5,263        | 12            | 4,941        | 0       | 310      |
| Napa            | 1,781   | 1,903        | 17            | 1,752        | 0       | 134      |
| Nevada          | 1,355   | 1,374        | 4             | 1,296        | 1       | 73       |
| Orange          | 53,162  | 61,840       | 0             | 0            | 0       | 0        |
| Placer          | 4,851   | 5,135        | 10            | 4,915        | 1       | 209      |
| Plumas          | 210     | 225          | 1             | 211          | 0       | 13       |
| Riverside       | 49,364  | 55,749       | 2,228         | 45,300       | 2       | 8,219    |
| Sacramento      | 70,342  | 67,681       | 0             | (i)          | 0       | (i)      |
| San Benito      | 900     | 931          | 0             | 877          | 0       | 54       |
| San Bernardino  | 47,319  | 54,523       | 1,867         | 48,423       | 17      | 4,216    |
| San Diego       | 46,132  | 58,915       | 1,265         | 55,177       | 79      | 2,394    |
| San Francisco   | 10,429  | 9,584        | 239           | 9,315        | 11      | 19       |
| San Joaquin     | 13,005  | 15,964       | 227           | 14,366       | 10      | 1,361    |
| San Luis Obispo | 3,162   | 3,544        | 14            | 3,026        | 2       | 502      |
| San Mateo       | 9,874   | 9,531        | 0             | 9,242        | 5       | 284      |
| Santa Barbara   | 4,741   | 4,828        | 1             | 4,529        | 1       | 297      |
| Santa Clara     | 21,572  | 23,478       | 246           | 21,932       | 4       | 1,296    |
| Santa Cruz      | 2,946   | 4,464        | 0             | 3,676        | 1       | 787      |
| Shasta          | 2,871   | 3,325        | 0             | 3,058        | 1       | 266      |
| Gliasia         | 2,011   | 3,323        | U             | 3,000        |         | 200      |

|            |                                |                              | Before T                               | 「rial                        | After - | Γrial    |
|------------|--------------------------------|------------------------------|--|------------------------------|---------|----------|
| COUNTY     | Total<br>Filings<br><i>(A)</i> | Total<br>Dispositions<br>(B) | Dismissal for Delay in Prosecution (C) | Other<br>Before Trial<br>(D) | By Jury | By Court |
| STATEWIDE  | 688,434                        | 754,487                      | 19,853                                 | 558,427                      | 228     | 46,417   |
| Sierra     | 18                             | (i) 1                        | (i)                                    | (i) 1                        | 0       | 0        |
| Siskiyou   | 506                            | 642                          | 37                                     | 581                          | 0       | 24       |
| Solano     | 8,628                          | 10,402                       | 484                                    | 9,412                        | 1       | 505      |
| Sonoma     | 5,279                          | 7,319                        | 79                                     | 6,915                        | 0       | 326      |
| Stanislaus | 8,582                          | 10,000                       | 1,328                                  | 8,640                        | 1       | 31       |
| Sutter     | 1,368                          | 1,499                        | 19                                     | 1,341                        | 0       | 139      |
| Tehama     | 976                            | 858                          | 19                                     | 781                          | 0       | 58       |
| Trinity    | 76                             | 74                           | 2                                      | 58                           | 0       | 14       |
| Tulare     | 6,503                          | 6,585                        | 2                                      | 6,065                        | 0       | 518      |
| Tuolumne   | 667                            | 776                          | 2                                      | 687                          | 0       | 87       |
| Ventura    | 12,192                         | 13,424                       | 21                                     | 12,380                       | 24      | 999      |
| Yolo       | 2,217                          | 2,251                        | 13                                     | 2,162                        | 1       | 75       |
| Yuba       | 1,132                          | 1,266                        | 0                                      | 1,159                        | 0       | 107      |

(C)–(F) The total of the manner of disposition categories may not add up to (B) because not all courts were able to submit complete data for all manner of disposition data elements.

(D) Includes before- and after-hearing dismissals, transfers, and judgments.

#### Notes:

(i) Incomplete data; reports were submitted for less than a full year.

|                  |             | _            | Before Ti     | rial         |             |
|------------------|-------------|--------------|---------------|--------------|-------------|
|                  |             |              | Dismissal for |              |             |
| 001111777        | Total       | Total        | Delay in      | Other        | AG T: 1     |
| COUNTY           | Filings     | Dispositions | Prosecution   | Before Trial | After Trial |
|                  | (A)         | (B)          | (C)           | (D)          | (E)         |
| STATEWIDE        | 192,577     | 202,194      | 18,260        | 57,746       | 107,590     |
| Alameda          | 7,257       | 7,212        | 0             | 2,839        | 4,373       |
| Alpine           | 20          | 6            | 0             | 6            | 0           |
| Amador           | 150         | 171          | 18            | 44           | 109         |
| Butte            | 812         | 814          | 0             | 200          | 614         |
| Calaveras        | 149         | 145          | 1             | 18           | 126         |
| Colusa           | 40          | 56           | 8             | 27           | 21          |
| Contra Costa     | 3,796       | 3,883        | 412           | 954          | 2,517       |
| Del Norte        | 85          | 174          | 26            | 15           | 133         |
| El Dorado        | 811         | 878          | 16            | 251          | 611         |
| Fresno           | 3,232       | 1,655        | 0             | 1,006        | 649         |
| Glenn            | 68          | 67           | 0             | 12           | 55          |
| Humboldt         | 470         | 459          | 17            | 117          | 325         |
| Imperial         | 490         | 456          | 29            | 123          | 304         |
| Inyo             | 74          | 70           | 0             | 1 504        | 69          |
| Kern             | 2,660       | 2,866        | 539           | 501          | 1,826       |
| Kings            | 332         | 360          | 0             | 88           | 272         |
| Lake             | 279         | 241          | 3             | 109          | 129         |
| Lassen           | 203         | 182          | 0             | 93           | 89          |
| Los Angeles      | 64,305      | 67,058       | 1,484         | 26,503       | 39,071      |
| Madera           | 368         | 371          | 37            | 93           | 241         |
| Marin            | 1,013       | 1,066        | 34            | 381          | 651         |
| Mariposa         | 17          | 3            | 0             | 0            | 3           |
| Mendocino        | 310         | 304          | 85            | 46<br>576    | 173         |
| Merced           | 1,232<br>41 | 1,228<br>39  | 3             |              | 648         |
| Modoc<br>Mono    | 91          |              | 3<br>1        | 9            | 27          |
|                  | 997         | 82<br>880    |               | 8<br>187     | 73<br>549   |
| Monterey         | 489         |              | 145<br>54     |              | 548         |
| Napa<br>Nevada   | 469<br>374  | 529<br>464   | 54<br>5       | 125<br>159   | 350<br>300  |
|                  | 17,795      | 18,598       | 0             | 0            | 0           |
| Orange<br>Placer | 1,795       | ,            | 45            | 334          | 838         |
| Plumas           | 70          | 1,217<br>77  | 1             | 39           | 37          |
| Riverside        | 12,103      | 18,753       | 8,095         | 2,481        | 8,177       |
| Sacramento       | 6,943       | 5,450        | 6             | 1,491        | 3,953       |
| San Benito       | 144         | 132          | 0             | 52           | 3,933       |
| San Bernardino   | 13,969      | 13,568       | 3,011         | 1,921        | 8,636       |
| San Diego        | 18,284      | 19,068       | 3,197         | 5,084        | 10,787      |
| San Francisco    | 3,632       | 3,278        | 0             | 424          | 2,854       |
| San Joaquin      | 3,213       | 2,972        | 131           | 597          | 2,244       |
| San Luis Obispo  | 1,055       | 1,041        | 0             | 448          | 593         |
| San Mateo        | 2,524       | 2,208        | 0             | 668          | 1,540       |
| Santa Barbara    | 1,535       | 1,515        | 1             | 490          | 1,024       |
| Santa Clara      | 5,850       | 5,861        | 113           | 2,398        | 3,350       |
| Santa Cruz       | 963         | 1,041        | 1             | 467          | 573         |
| Shasta           | 727         | 771          | 89            | 187          | 495         |
| Chaota           | 121         | 111          | - 00          | 107          | 733         |

|            |                  | <u>-</u>              | Before Tr                                | ial                   |             |
|------------|------------------|-----------------------|--|-----------------------|-------------|
| COUNTY     | Total<br>Filings | Total<br>Dispositions | Dismissal for<br>Delay in<br>Prosecution | Other<br>Before Trial | After Trial |
|            | (A)              | (B)                   | (C)                                      | (D)                   | (E)         |
| STATEWIDE  | 192,577          | 202,194               | 18,260                                   | 57,746                | 107,590     |
| Sierra     | 8                | 1                     | 0  | 0                     | 1           |
| Siskiyou   | 143              | 142                   | 13                                       | 52                    | 77          |
| Solano     | 1,366            | 1,494                 | 14                                       | 278                   | 1,202       |
| Sonoma     | 1,702            | 1,531                 | 146                                      | 542                   | 843         |
| Stanislaus | 1,539            | 4,791                 | 5  | 3,738                 | 1,048       |
| Sutter     | 343              | 314                   | 0  | 29                    | 285         |
| Tehama     | 517              | 415                   | 1  | 115                   | 299         |
| Trinity    | 44               | 48                    | 1  | 11                    | 36          |
| Tulare     | 1,147            | 1,094                 | 23                                       | 157                   | 914         |
| Tuolumne   | 436              | 461                   | 21                                       | 242                   | 198         |
| Ventura    | 4,372            | 3,994                 | 425                                      | 953                   | 2,616       |
| Yolo       | 546              | 420                   | 0  | 44                    | 376         |
| Yuba       | 193              | 220                   | 0  | 13                    | 207         |

(C)–(E) The total of the manner of disposition categories may not add up to (B) because not all courts were able to submit complete data for all manner of disposition data elements.

(D) Includes before- and after-hearing dismissals, transfers, and judgments.

#### Notes:

(i) Incomplete data; reports were submitted for less than a full year.

### Civil Case Processing Time, by County Fiscal Year 2010–11

|                           |     | General Unlimited Civil<br>Disposed of in Less |     |            | Limited Civ |      |        | wful Detainers Small Clai<br>sed of in Less Disposed of ir |            |        |
|---------------------------|-----|--|-----|------------|-------------|------|--------|--|------------|--------|
|                           | T   | han _ Mont                                     |     | T          | han _ Mont  | hs   | Than _ | _ Days   | Than       | _ Days |
| COUNTY                    | 12  | 18   | 24  | 12         | 18          | 24   | 30     | 45   | 70         | 90     |
|                           | (A) | (B)  | (C) | (D)        | (E)         | (F)  | (G)    | (H)  | (1)        | (J)    |
| STATEWIDE                 | 70% | 85%  | 92% | 86%        | 95%         | 98%  | 54%    | 72%  | 62%        | 74%    |
| Alameda                   | 72% | 85%  | 92% | 77%        | 97%         | 99%  | 46%    | 61%  | 24%        | 35%    |
| Alpine                    | _   | _  | _   | _          | _           | _    | 2%     | 6%   | _          | _      |
| Amador                    | _   | _  | _   | _          | _           | _    | _      | _  | _          | _      |
| Butte                     | 64% | 81%  | 87% | 95%        | 99%         | 99%  | 51%    | 71%  | 57%        | 68%    |
| Calaveras                 | 69% | 76%  | 86% | 89%        | 96%         | 98%  | 35%    | 59%  | 62%        | 73%    |
| Colusa                    | 76% | 87%  | 90% | 91%        | 94%         | 94%  | 33%    | 41%  | 65%        | 69%    |
| Contra Costa              | 78% | 90%  | 95% | 75%        | 91%         | 98%  | 46%    | 65%  | 61%        | 74%    |
| Del Norte                 | _   | _  | _   | _          | _           | _    | _      | _  | _          | _      |
| El Dorado                 | 75% | 86%  | 92% | 80%        | 92%         | 97%  | 48%    | 64%  | 59%        | 72%    |
| Fresno                    | _   | _  | _   | _          | _           | _    | _      | _  | _          | _      |
| Glenn                     | 61% | 78%  | 85% | 86%        | 94%         | 99%  | 64%    | 76%  | 72%        | 84%    |
| Humboldt                  | 77% | 88%  | 92% | 88%        | 98%         | 99%  | 47%    | 69%  | 71%        | 79%    |
| Imperial                  | _   | _  | _   | _          | _           | _    | _      | _  | _          | _      |
| Inyo                      | 85% | 89%  | 96% | 70%        | 83%         | 90%  | 41%    | 72%  | 70%        | 79%    |
| Kern                      | 80% | 94%  | 97% | _          | _           | _    | _      | _  | _          | _      |
| Kings                     | 58% | 74%  | 85% | 82%        | 90%         | 94%  | 39%    | 61%  | 26%        | 46%    |
| Lake                      | 80% | 90%  | 92% | 91%        | 98%         | 100% | 47%    | 66%  | 80%        | 83%    |
| Lassen                    | 84% | 92%  | 94% | 97%        | 100%        | 100% | 55%    | 73%  | 78%        | 87%    |
| Los Angeles               | 67% | 86%  | 93% | 93%        | 99%         | 99%  | 59%    | 76%  | 69%        | 80%    |
| Madera                    | 76% | 88%  | 92% | 89%        | 96%         | 99%  | 43%    | 69%  | 79%        | 86%    |
| Marin                     | 59% | 78%  | 87% | 86%        | 96%         | 98%  | 26%    | 45%  | 65%        | 75%    |
| Mariposa                  | _   | _  | _   | _          | _           | _    | _      | _  | _          | _      |
| Mendocino                 | 52% | 70%  | 83% | _          | _           | _    | _      | _  | _          | _      |
| Merced                    | _   | _  | _   | _          | _           | _    | _      | _  | _          | _      |
| Modoc                     | 89% | 92%  | 98% | 84%        | 95%         | 99%  | 36%    | 82%  | 74%        | 82%    |
| Mono                      | 67% | 76%  | 83% | 86%        | 100%        | 100% | 32%    | 55%  | 31%        | 49%    |
| Monterey                  | 73% | 87%  | 93% | 70%        | 94%         | 99%  | 62%    | 78%  | 79%        | 85%    |
| Napa                      | 80% | 92%  | 96% | 89%        | 95%         | 98%  | 66%    | 83%  | 35%        | 71%    |
| Nevada                    | 79% | 90%  | 95% | 96%        | 99%         | 100% | 48%    | 71%  | 51%        | 66%    |
| Orange                    | _   | _  | _   | _          | _           | _    | _      | _  | _          | _      |
| Placer                    | _   | _  | _   | _          | _           | _    | _      | _  | _          | _      |
| Plumas                    | 84% | 90%  | 94% | 90%        | 97%         | 99%  | 53%    | 67%  | 61%        | 69%    |
| Riverside                 | 54% | 68%  | 79% | 86%        | 94%         | 97%  | 55%    | 74%  | 54%        | 65%    |
| Sacramento                | _   | _  | _   | _          | _           | _    | _      | _  | 80%        | 87%    |
| San Benito                | 76% | 87%  | 95% | 87%        | 93%         | 97%  | 48%    | 73%  | 73%        | 83%    |
| San Bernardino            | 68% | 82%  | 90% | 91%        | 98%         | 99%  | 57%    | 80%  | 63%        | 77%    |
| San Diego                 | 81% | 92%  | 96% | 75%        | 91%         | 96%  | 45%    | 68%  | 62%        | 82%    |
| San Francisco             | 57% | 78%  | 89% | 78%        | 90%         | 94%  | 39%    | 60%  | 66%        | 77%    |
| San Joaquin               | 74% | 83%  | 88% | 78%        | 87%         | 92%  | 46%    | 66%  | 60%        | 69%    |
| San Luis Obispo           | 62% | 77%  | 89% | 82%        | 95%         | 98%  | 47%    | 63%  | 56%        | 64%    |
| San Mateo                 | 73% | 89%  | 95% | 80%        | 90%         | 95%  | 58%    | 73%  | 67%        | 78%    |
| Santa Barbara             | 80% | 91%  | 95% | 88%        | 96%         | 98%  | 47%    | 67%  | 73%        | 82%    |
| Santa Clara               | 69% | 83%  | 91% | 79%        | 89%         | 94%  | 60%    | 73%  | 54%        | 62%    |
| Santa Ciara<br>Santa Cruz | 76% | 88%  | 91% | 79%<br>86% | 98%         | 100% | 58%    | 75%<br>75%   | 54%<br>55% | 71%    |
|                           |     |  |     |            |             |      |        |  |            |        |
| Shasta                    | 73% | 88%  | 93% | 86%        | 99%         | 100% | 54%    | 73%  | 63%        | 73%    |

|            | Disp | General Unlimited Civil<br>Disposed of in Less<br>Than _ Months |     | Disp | Limited Civil Disposed of in Less Than _ Months |      |     | Unlawful Detainers<br>Disposed of in Less<br>Than _ Days |     | Small Claims Disposed of in Less Than _ Days |  |
|------------|------|---|-----|------|---|------|-----|--|-----|--|--|
| COUNTY     | 12   | 18  | 24  | 12   | 18  | 24   | 30  | 45   | 70  | 90   |  |
|            | (A)  | (B)   | (C) | (D)  | (E)   | (F)  | (G) | (H)  | (1) | (J)  |  |
| STATEWIDE  | 70%  | 85%   | 92% | 86%  | 95%   | 98%  | 54% | 72%  | 62% | 74%  |  |
| Sierra     | _    | _   | _   | _    | _   | _    | _   | _  | _   | _  |  |
| Siskiyou   | 65%  | 79%   | 89% | 81%  | 91%   | 95%  | 30% | 46%  | 56% | 69%  |  |
| Solano     | _    | _   | _   | 82%  | 93%   | 98%  | 46% | 61%  | 59% | 71%  |  |
| Sonoma     | 76%  | 89%   | 94% | 87%  | 98%   | 100% | 59% | 73%  | 73% | 83%  |  |
| Stanislaus | 61%  | 75%   | 84% | 68%  | 89%   | 96%  | 16% | 28%  | 15% | 19%  |  |
| Sutter     | 75%  | 88%   | 94% | 88%  | 94%   | 97%  | 62% | 85%  | 82% | 89%  |  |
| Tehama     | 67%  | 83%   | 90% | 81%  | 90%   | 93%  | 59% | 81%  | 82% | 88%  |  |
| Trinity    | 83%  | 91%   | 94% | 78%  | 89%   | 91%  | 32% | 46%  | 69% | 79%  |  |
| Tulare     | 76%  | 89%   | 93% | 80%  | 89%   | 93%  | 57% | 75%  | 70% | 78%  |  |
| Tuolumne   | 69%  | 80%   | 89% | 93%  | 99%   | 100% | 45% | 63%  | 51% | 65%  |  |
| Ventura    | 77%  | 90%   | 95% | 90%  | 98%   | 99%  | 54% | 73%  | 65% | 77%  |  |
| Yolo       | 71%  | 85%   | 93% | 85%  | 96%   | 98%  | 55% | 72%  | 71% | 86%  |  |
| Yuba       | 78%  | 89%   | 92% | 86%  | 97%   | 99%  | 60% | 76%  | 74% | 84%  |  |

(G)–(H) Includes limited unlawful detainers only.

#### Note:

The court did not submit a report in this category.

### Total Criminal Filings, by County and Case Type Fiscal Year 2010–11

|                       |                                 |                 | Nontraffic       |                 | Traffic             | :                  |
|-----------------------|---------------------------------|-----------------|------------------|-----------------|---------------------|--------------------|
| COUNTY                | Total<br>Criminal<br><i>(A)</i> | Felonies<br>(B) | Misdemeanors (C) | Infractions (D) | Misdemeanors<br>(E) | Infractions<br>(F) |
| STATEWIDE             | 7,706,941                       | 241,069         | 496,189          | 341,549         | 763,068             | 5,865,066          |
| Alameda               | 329,676                         | 6,988           | 13,849           | 11,823          | 26,098              | 270,918            |
| Alpine                | 1,277                           | 18              | 32               | 35              | 59                  | 1,133              |
| Amador                | 7,514                           | 349             | 362              | 66              | 682                 | 6,055              |
| Butte                 | 34,992                          | 1,854           | 3,334            | 1,792           | 2,370               | 25,642             |
| Calaveras             | 5,273                           | 256             | 494              | 206             | 432                 | 3,885              |
| Colusa                | 12,939                          | 261             | 360              | 31              | 501                 | 11,786             |
| Contra Costa          | 156,899                         | 3,571           | 6,680            | 6,387           | 17,935              | 122,326            |
| Del Norte             | 7,162                           | 370             | 409              | 149             | 843                 | 5,391              |
| El Dorado             | 22,844                          | 971             | 1,611            | 592             | 1,826               | 17,844             |
| Fresno                | 169,282                         | 8,212           | 7,754            | 1,841           | 30,771              | 120,704            |
| Glenn                 | 12,877                          | 272             | 281              | 71              | 527                 | 11,726             |
| Humboldt              | 27,985                          | 1,623           | 2,430            | 1,976           | 1,882               | 20,074             |
| Imperial              | 67,022                          | 2,008           | 2,882            | 922             | 1,860               | 59,350             |
| Inyo                  | 13,085                          | 175             | 527              | 0               | 346                 | 12,037             |
| Kern                  | 223,079                         | 8,013           | 17,002           | 1,481           | 16,376              | 180,207            |
| Kings                 | 34,917                          | 1,789           | 2,206            | 240             | 2,004               | 28,678             |
| Lake                  | 10,076                          | 787             | 1,408            | 325             | 693                 | 6,863              |
| Lassen                | 9,532                           | 473             | 430              | 38              | 584                 | 8,007              |
|                       | 9,532<br>2,421,911              | 473<br>54,444   | 175,006          | 36<br>107,434   | 320,166             | 1,764,861          |
| Los Angeles<br>Madera | 23,726                          | 1,818           | 1,210            | 448             | 4,026               | 16,224             |
| Marin                 | 53,559                          | 928             | 1,831            | 896             | 2,976               | 46,928             |
| Mariposa              | 3,726                           | 228             | 459              | 81              | 2,976               | 2,869              |
| •                     | *                               |                 |                  |                 |                     | •                  |
| Mendocino             | 19,542                          | 1,010           | 1,749            | 598<br>548      | 2,362               | 13,823             |
| Merced                | 59,465                          | 2,803           | 2,651<br>172     | 28              | 8,882               | 44,581             |
| Modoc                 | 1,830                           | 110             |                  |                 | 130                 | 1,390              |
| Mono                  | 10,152                          | 152             | 357              | 297             | 719                 | 8,627              |
| Monterey              | 81,017                          | 2,967           | 6,625            | 1,480           | 7,896               | 62,049             |
| Napa                  | 22,066                          | 1,193           | 1,355            | 610             | 2,551               | 16,357             |
| Nevada                | 19,454                          | 556             | 1,468            | 619             | 1,800               | 15,011             |
| Orange                | 551,260                         | 16,106          | 37,823           | 15,130          | 50,936              | 431,265            |
| Placer                | 47,970                          | 1,896           | 2,854            | 825             | 3,194               | 39,201             |
| Plumas                | 3,623                           | 149             | 329              | 204             | 526                 | 2,415              |
| Riverside             | 384,348                         | 14,080          | 15,929           | 12,331          | 27,812              | 314,196            |
| Sacramento            | 289,237                         | 9,021           | 11,502           | 26,247          | 38,055              | 204,412            |
| San Benito            | 7,576                           | 481             | 716              | 61              | 1,132               | 5,186              |
| San Bernardino        | 404,151                         | 19,100          | 41,858           | 12,021          | 53,402              | 277,770            |
| San Diego             | 589,695                         | 16,744          | 29,149           | 40,805          | 30,981              | 472,016            |
| San Francisco         | 178,108                         | 6,158           | 3,527            | 35,266          | 1,971               | 131,186            |
| San Joaquin           | 117,823                         | 5,781           | 7,230            | 4,138           | 19,527              | 81,147             |
| San Luis Obispo       | 54,685                          | 1,971           | 6,479            | 1,750           | 5,065               | 39,420             |
| San Mateo             | 168,669                         | 3,134           | 6,395            | 7,265           | 5,330               | 146,545            |
| Santa Barbara         | 98,188                          | 2,660           | 9,563            | 8,100           | 5,201               | 72,664             |
| Santa Clara           | 276,596                         | 8,147           | 17,812           | 14,568          | 15,075              | 220,994            |
| Santa Cruz            | 43,931                          | 1,663           | 4,299            | 8,326           | 6,436               | 23,207             |
| Shasta                | 35,813                          | 2,780           | 2,749            | 1,933           | 2,573               | 25,778             |

|            |           |          | Nontraff     | fic         | Traffic      | :           |
|------------|-----------|----------|--------------|-------------|--------------|-------------|
|            | Total     |          |              | _           |              |             |
| COUNTY     | Criminal  | Felonies | Misdemeanors | Infractions | Misdemeanors | Infractions |
|            | (A)       | (B)      | (C)          | (D)         | (E)          | (F)         |
| STATEWIDE  | 7,706,941 | 241,069  | 496,189      | 341,549     | 763,068      | 5,865,066   |
| Sierra     | 736       | 16       | 72           | 45          | 39           | 564         |
| Siskiyou   | 20,130    | 548      | 554          | 260         | 518          | 18,250      |
| Solano     | 65,789    | 3,900    | 5,315        | 1,679       | 2,512        | 52,383      |
| Sonoma     | 97,507    | 3,192    | 8,251        | 2,854       | 6,847        | 76,363      |
| Stanislaus | 79,699    | 5,807    | 3,609        | 1,261       | 8,786        | 60,236      |
| Sutter     | 16,548    | 1,021    | 1,406        | 362         | 1,663        | 12,096      |
| Tehama     | 17,442    | 924      | 1,393        | 252         | 1,814        | 13,059      |
| Trinity    | 3,649     | 265      | 313          | 28          | 334          | 2,709       |
| Tulare     | 78,446    | 3,946    | 6,205        | 970         | 4,843        | 62,482      |
| Tuolumne   | 8,676     | 606      | 1,133        | 368         | 1,167        | 5,402       |
| Ventura    | 154,417   | 3,995    | 9,840        | 2,777       | 5,604        | 132,201     |
| Yolo       | 35,643    | 2,023    | 3,391        | 330         | 3,472        | 26,427      |
| Yuba       | 13,707    | 756      | 1,559        | 379         | 867          | 10,146      |

(B) Since 2001, a felony is counted as one filing and one disposition for each defendant throughout all stages of criminal proceedings. This change eliminated double-counting of defendants who were held to answer, certified on guilty pleas, or waived preliminary hearings, and it reduced the numbers of filings and dispositions reported.

(B) This column also includes miscellaneous felony petitions reported only by JBSIS courts.

#### Notes:

(i) Incomplete data; reports were submitted for less than a full year.

### Total Criminal Dispositions, by County and Case Type Fiscal Year 2010–11

|                 |                                 |                 | Nontraffic       |                 | Traffic             |                    |
|-----------------|---------------------------------|-----------------|------------------|-----------------|---------------------|--------------------|
| COUNTY          | Total<br>Criminal<br><i>(A)</i> | Felonies<br>(B) | Misdemeanors (C) | Infractions (D) | Misdemeanors<br>(E) | Infractions<br>(F) |
| STATEWIDE       | 6,871,139                       | 228,871         | 432,930          | 304,624         | 541,965             | 5,362,749          |
| Alameda         | 314,905                         | 6,287           | 13,139           | 12,800          | 21,002              | 261,677            |
| Alpine          | 1,066                           | 16              | 34               | 29              | 38                  | 949                |
| Amador          | 5,813                           | 320             | 281              | 45              | 547                 | 4,620              |
| Butte           | 34,306                          | 1,691           | 3,030            | 1,704           | 2,362               | 25,519             |
| Calaveras       | 5,141                           | 234             | 415              | 194             | 425                 | 3,873              |
| Colusa          | 13,201                          | 165             | 392              | 27              | 998                 | 11,619             |
| Contra Costa    | 174,398                         | 3,590           | 6,403            | 7,499           | 28,894              | 128,012            |
| Del Norte       | 11,667                          | 452             | 1,077            | 189             | 2,187               | 7,762              |
| El Dorado       | 24,378                          | 965             | 1,522            | 578             | 2,145               | 19,168             |
| Fresno          | 131,650                         | 6,207           | 6,400            | 1,613           | 21,513              | 95,917             |
| Glenn           | 12,957                          | 239             | 345              | 109             | 584                 | 11,680             |
| Humboldt        | 29,337                          | 1,522           | 2,418            | 1,780           | 1,966               | 21,651             |
| Imperial        | 66,756                          | 1,839           | 3,059            | 766             | 2,502               | 58,590             |
| Inyo            | 12,832                          | 179             | 540              | 0               | 389                 | 11,724             |
| Kern            | 205,081                         | 7,899           | 16,008           | 1,290           | 14,197              | 165,687            |
| Kings           | 35,141                          | 1,210           | 1,744            | 472             | 1,807               | 29,908             |
| Lake            | 10,526                          | 831             | 1,487            | 393             | 711                 | 7,104              |
| Lassen          | 8,696                           | 361             | 352              | 39              | 677                 | 7,104              |
| Los Angeles     | 2,328,810                       | 53,912          | 165,295          | 69,243          | 196,319             | 1,844,041          |
| Madera          | 24,858                          | 1,682           | 1,161            | 668             | 4,215               | 17,132             |
| Marin           | 48,397                          | 997             | 1,872            | 804             | 2,945               | 41,779             |
| Mariposa        | 10,302                          | 567             | 660              | 133             | 667                 | 8,275              |
| Mendocino       | 23,772                          | 892             | 2,214            | 427             | 3,956               | 16,283             |
| Merced          | 56,882                          | 1,039           | 2,928            | 365             | 6,937               | 45,613             |
| Modoc           | 1,845                           | 111             | 133              | 28              | 144                 | 1,429              |
| Mono            | 10,609                          | 218             | 371              | 278             | 817                 | 8,925              |
| Monterey        | 75,440                          | 2,590           | 4,355            | 1,249           | 5,958               | •                  |
|                 |                                 | •               | · ·              | 471             | 2,570               | 61,288             |
| Napa<br>Nevada  | 24,491<br>15,972                | 1,086<br>364    | 1,352<br>1,440   | 375             | •                   | 19,012<br>9,979    |
| Orange          | (i) 15,698                      | 15,698          |                  |                 | 3,814               |                    |
|                 |                                 |                 | (i)              | (i)             | (i)                 | (i)                |
| Placer          | (i) 6,727                       | (i) 824         | 2,974            | 637             | 2,281               | (i) 11             |
| Plumas          | 3,498                           | 182             | 349              | 196             | 417                 | 2,354              |
| Riverside       | 397,064                         | 16,132          | 11,850           | 65,082          | 25,729              | 278,271            |
| Sacramento      | 218,231                         | 10,116          | 12,299           | 5,694           | 8,752               | 181,370            |
| San Benito      | 7,637                           | 547             | 719              | 100             | 1,049               | 5,222              |
| San Bernardino  | 386,880                         | 15,841          | 40,063           | 27,509          | 38,482              | 264,985            |
| San Diego       | 571,399                         | 15,867          | 28,171           | 29,389          | 32,849              | 465,123            |
| San Francisco   | 132,855                         | 7,044<br>5,004  | 1,881            | 14,339          | 1,574               | 108,017            |
| San Joaquin     | 122,637                         | 5,094           | 8,419            | 3,809           | 22,636              | 82,679             |
| San Luis Obispo | 87,237                          | 1,887           | 5,192            | 764             | 10,255              | 69,139             |
| San Mateo       | 179,825                         | 2,969           | 6,652            | 12,890          | 5,567               | 151,747            |
| Santa Barbara   | 95,094                          | 2,597           | 9,120            | 7,327           | 5,165               | 70,885             |
| Santa Clara     | 269,817                         | 8,487           | 18,942           | 10,361          | 14,884              | 217,143            |
| Santa Cruz      | 50,868                          | 804             | 3,961            | 12,033          | 4,087               | 29,983             |
| Shasta          | 35,255                          | 2,626           | 2,925            | 1,577           | 1,958               | 26,169             |

|            |                                 |                 | Nontraff         | ic              | Traffic          | :               |
|------------|---------------------------------|-----------------|------------------|-----------------|------------------|-----------------|
| COUNTY     | Total<br>Criminal<br><i>(A)</i> | Felonies<br>(B) | Misdemeanors (C) | Infractions (D) | Misdemeanors (E) | Infractions (F) |
| STATEWIDE  | 6,871,139                       | 228,871         | 432,930          | 304,624         | 541,965          | 5,362,749       |
| Sierra     | 715                             | 19              | 47               | 32              | 37               | 580             |
| Siskiyou   | 21,768                          | 500             | 631              | 181             | 550              | 19,906          |
| Solano     | 67,119                          | 2,469           | 4,103            | 590             | 3,428            | 56,529          |
| Sonoma     | 99,749                          | 3,404           | 8,883            | 2,843           | 8,258            | 76,361          |
| Stanislaus | 72,510                          | 5,576           | 2,947            | 865             | 4,843            | 58,279          |
| Sutter     | 15,921                          | 967             | 1,354            | 277             | 1,562            | 11,761          |
| Tehama     | 13,018                          | 712             | 1,040            | 406             | 831              | 10,029          |
| Trinity    | 3,510                           | 214             | 269              | 26              | 334              | 2,667           |
| Tulare     | 81,952                          | 3,758           | 5,847            | 1,152           | 4,974            | 66,221          |
| Tuolumne   | 8,619                           | 556             | 1,008            | 389             | 1,088            | 5,578           |
| Ventura    | 143,658                         | 3,962           | 8,930            | 2,115           | 5,396            | 123,255         |
| Yolo       | 29,139                          | 1,829           | 2,681            | 207             | 2,748            | 21,674          |
| Yuba       | 13,510                          | 725             | 1,246            | 266             | 945              | 10,328          |

(B) Since 2001, a felony is counted as one filing and one disposition for each defendant throughout all stages of criminal proceedings. This change eliminated double-counting of defendants who were held to answer, certified on guilty pleas, or waived preliminary hearings, and it reduced the numbers of filings and dispositions reported.

(B) This column also includes miscellaneous felony petitions reported only by JBSIS courts.

#### Notes:

(i) Incomplete data; reports were submitted for less than a full year.

### Felonies—Method of Disposition, by County Fiscal Year 2010–11

|                 |                                |                        |                           | Before Trial                                    | After Trial                                    |                 |                |
|-----------------|--------------------------------|------------------------|---------------------------|---|--|-----------------|----------------|
| COUNTY          | Total<br>Filings<br><i>(A)</i> | Total Dispositions (B) | Pleas of<br>Guilty<br>(C) | Other — Before<br>Preliminary<br>Hearing<br>(D) | Other — After<br>Preliminary<br>Hearing<br>(E) | By Court<br>(F) | By Jury<br>(G) |
| STATEWIDE       | 241,069                        | 228,871                | 179,409                   | 28,875  | 14,020   | 882             | 5,685          |
| Alameda         | 6,988                          | 6,287                  | 4,619                     | 1,202   | 396  | 4               | 66             |
| Alpine          | 18                             | 16                     | 3                         | 3   | 1  | 9               | 0              |
| Amador          | 349                            | 320                    | 146                       | 35  | 9  | 127             | 3              |
| Butte           | 1,854                          | 1,691                  | 1,393                     | 154   | 119  | 12              | 13             |
| Calaveras       | 256                            | 234                    | 166                       | 26  | 41   | 0               | 1              |
| Colusa          | 261                            | 165                    | 94                        | 57  | 10   | 0               | 4              |
| Contra Costa    | 3,571                          | 3,590                  | 2,867                     | 496   | 117  | 6               | 104            |
| Del Norte       | 370                            | 452                    | 265                       | 77  | 97   | 5               | 8              |
| El Dorado       | 971                            | 965                    | 709                       | 87  | 152  | 5               | 12             |
| Fresno          | 8,212                          | 6,207                  | 4,931                     | 993   | 173  | 2               | 108            |
| Glenn           | 272                            | 239                    | 171                       | 24  | 30   | 3               | 11             |
| Humboldt        | 1,623                          | 1,522                  | 1,261                     | 97  | 146  | 4               | 14             |
| Imperial        | 2,008                          | 1,839                  | 1,292                     | 426   | 39   | 64              | 18             |
| Inyo            | 175                            | 179                    | 135                       | 17  | 25   | 2               | 0              |
| Kern            | 8,013                          | 7,899                  | 5,905                     | 1,119   | 727  | 10              | 138            |
| Kings           | 1,789                          | 1,210                  | 911                       | 188   | 70   | 0               | 41             |
| Lake            | 787                            | 831                    | 568                       | 174   | 60   | 6               | 23             |
| Lassen          | 473                            | 361                    | 250                       | 24  | 77   | 0               | 10             |
| Los Angeles     | 54,444                         | 53,912                 | 43,752                    | 5,887   | 2,118  | 55              | 2,100          |
| Madera          | 1,818                          | 1,682                  | 1,130                     | 435   | 100  | 1               | 16             |
| Marin           | 928                            | 997                    | 557                       | 114   | 301  | 10              | 15             |
| Mariposa        | 228                            | 567                    | 196                       | 38  | 10   | 323             | 0              |
| Mendocino       | 1,010                          | 892                    | 410                       | 270   | 191  | 14              | 7              |
| Merced          | 2,803                          | 1,039                  | 318                       | 592   | 105  | 1               | 23             |
| Modoc           | 110                            | 111                    | 61                        | 31  | 18   | 0               | 1              |
| Mono            | 152                            | 218                    | 119                       | 39  | 34   | 26              | 0              |
|                 | 2,967                          | 2,590                  | 1,942                     | 388   | 205  | 20              | 35             |
| Monterey        | ,                              | 2,590<br>1,086         | 769                       | 219   | 78   |                 |                |
| Napa            | 1,193<br>556                   | 364                    | 268                       | 70  | 76<br>21                                       | 4<br>2          | 16<br>3        |
| Nevada          | 16,106                         |                        |                           |   | 516  | 2               | 329            |
| Orange          |                                | 15,698                 | 12,584                    | 2,267   |  |                 |                |
| Placer          | 1,896                          | (i) 824                | (i) 348                   | (i) 393   | (i) 58   | (i) 7           | (i) 18         |
| Plumas          | 149                            | 182                    | 132                       | 46  | 3  | 0               | 502            |
| Riverside       | 14,080                         | 16,132                 | 13,104                    | 1,067   | 1,346  | 23              | 592            |
| Sacramento      | 9,021                          | 10,116                 | 8,145                     | 1,239   | 460  | 0               | 272            |
| San Benito      | 481                            | 547                    | 371                       | 155   | 11   | 2               | 8              |
| San Bernardino  | 19,100                         | 15,841                 | 13,514                    | 1,401   | 622  | 13              | 291            |
| San Diego       | 16,744                         | 15,867                 | 13,970                    | 972   | 723  | 12              | 190            |
| San Francisco   | 6,158                          | 7,044                  | 5,214                     | 551   | 1,099  | 0               | 180            |
| San Joaquin     | 5,781                          | 5,094                  | 3,635                     | 1,247   | 122  | 0               | 90             |
| San Luis Obispo | 1,971                          | 1,887                  | 1,468                     | 214   | 183  | 3               | 19             |
| San Mateo       | 3,134                          | 2,969                  | 2,129                     | 557   | 232  | 17              | 34             |
| Santa Barbara   | 2,660                          | 2,597                  | 2,006                     | 427   | 109  | 12              | 43             |
| Santa Clara     | 8,147                          | 8,487                  | 7,210                     | 978   | 151  | 18              | 130            |
| Santa Cruz      | 1,663                          | 804                    | 389                       | 337   | 65   | 1               | 12             |
| Shasta          | 2,780                          | 2,626                  | 1,771                     | 594   | 178  | 6               | 77             |

| Fiscal Year 2010- | 11 |
|-------------------|----|

|            |                                | _                            |                           | Before Trial                                    | After Trial                                    |              |                       |
|------------|--------------------------------|------------------------------|---------------------------|---|--|--------------|-----------------------|
| COUNTY     | Total<br>Filings<br><i>(A)</i> | Total<br>Dispositions<br>(B) | Pleas of<br>Guilty<br>(C) | Other — Before<br>Preliminary<br>Hearing<br>(D) | Other — After<br>Preliminary<br>Hearing<br>(E) | By Court (F) | By Jury<br><i>(G)</i> |
| STATEWIDE  | 241,069                        | 228,871                      | 179,409                   | 28,875  | 14,020   | 882          | 5,685                 |
| Sierra     | 16                             | 19                           | 10                        | 5   | 3  | 1            | 0                     |
| Siskiyou   | 548                            | 500                          | 348                       | 104   | 38   | 0            | 10                    |
| Solano     | 3,900                          | 2,469                        | 1,150                     | 748   | 472  | 13           | 86                    |
| Sonoma     | 3,192                          | 3,404                        | 2,239                     | 536   | 565  | 8            | 56                    |
| Stanislaus | 5,807                          | 5,576                        | 4,402                     | 511   | 540  | 5            | 118                   |
| Sutter     | 1,021                          | 967                          | 771                       | 43  | 134  | 2            | 17                    |
| Tehama     | 924                            | 712                          | 558                       | 125   | 24   | 1            | 4                     |
| Trinity    | 265                            | 214                          | 147                       | 57  | 7  | 0            | 3                     |
| Tulare     | 3,946                          | 3,758                        | 3,137                     | 437   | 128  | 2            | 54                    |
| Tuolumne   | 606                            | 556                          | 384                       | 100   | 62   | 0            | 10                    |
| Ventura    | 3,995                          | 3,962                        | 3,209                     | 117   | 488  | 4            | 144                   |
| Yolo       | 2,023                          | 1,829                        | 1,326                     | 292   | 119  | 0            | 92                    |
| Yuba       | 756                            | 725                          | 530                       | 73  | 92   | 15           | 15                    |

- (B) Since 2001, a felony is counted as one filing and one disposition for each defendant throughout all stages of criminal proceedings. This change eliminated double-counting of defendants who were held to answer, certified on guilty pleas, or waived preliminary hearings, and it reduced the numbers of filings and dispositions reported.
- (B) This column also includes miscellaneous felony petitions reported only by JBSIS courts disposed before trial in columns (D) and (E.)
- (C)–(G) The total of the manner of disposition categories may not add up to (B) because not all courts were able to submit complete data for all manner of disposition data elements.
- (C) Pleas of guilty before the start of trial. Includes felonies reduced to misdemeanors that subsequently went to trial.
- (D)–(E) Includes dismissals and transfers.
- (F) Includes trials for defendants whose felony charges were reduced to misdemeanors before the start of trial.

#### Notes:

- (i) Incomplete data; reports were submitted for less than a full year.
- 0 or The court reported that no cases occurred or the court did not submit a report in this category.

### Felonies—Dispositions, by Outcome and County Fiscal Year 2010–11

| COUNTY          | Total<br>Filings | Total<br>Dispositions | Felony<br>Convictions | Misdemeanor<br>Convictions | Acquittals and Dismissals | Transfers | Felony<br>Petitions |
|-----------------|------------------|-----------------------|-----------------------|----------------------------|---------------------------|-----------|---------------------|
|                 | (A)              | (B)                   | (C)                   | (D)                        | (E)                       | (F)       | (G)                 |
| STATEWIDE       | 241,069          | 228,871               | 158,396               | 26,504                     | 41,128                    | 1,081     | 1,116               |
| Alameda         | 6,988            | 6,287                 | 3,406                 | 1,278                      | 1,591                     | 12        |                     |
| Alpine          | 18               | 16                    | 12                    | 0                          | 4                         | 0         | 0                   |
| Amador          | 349              | 320                   | 270                   | 0                          | 47                        | 3         |                     |
| Butte           | 1,854            | 1,691                 | 1,127                 | 287                        | 276                       | 1         |                     |
| Calaveras       | 256              | 234                   | 157                   | 10                         | 48                        | 3         | 3                   |
| Colusa          | 261              | 165                   | 56                    | 42                         | 67                        | 0         |                     |
| Contra Costa    | 3,571            | 3,590                 | 2,563                 | 401                        | 528                       | 30        | 68                  |
| Del Norte       | 370              | 452                   | 138                   | 135                        | 169                       | 10        |                     |
| El Dorado       | 971              | 965                   | 515                   | 207                        | 155                       | 0         | 0                   |
| Fresno          | 8,212            | 6,207                 | 3,790                 | 1,236                      | 1,152                     | 29        |                     |
| Glenn           | 272              | 239                   | 174                   | 4                          | 52                        | 9         |                     |
| Humboldt        | 1,623            | 1,522                 | 896                   | 383                        | 239                       | 0         | 0                   |
| Imperial        | 2,008            | 1,839                 | 1,329                 | 26                         | 484                       | 0         |                     |
| Inyo            | 175              | 179                   | 134                   | 3                          | 40                        | 2         | 0                   |
| Kern            | 8,013            | 7,899                 | 4,739                 | 1,264                      | 1,569                     | 41        | 13                  |
| Kings           | 1,789            | 1,210                 | 730                   | 213                        | 259                       | 8         |                     |
| Lake            | 787              | 831                   | 386                   | 200                        | 233                       | 9         | 1                   |
| Lassen          | 473              | 361                   | 236                   | 24                         | 78                        | 2         | 21                  |
| Los Angeles     | 54,444           | 53,912                | 42,716                | 2,798                      | 8,386                     | 12        |                     |
| Madera          | 1,818            | 1,682                 | 767                   | 377                        | 519                       | 3         | 16                  |
| Marin           | 928              | 997                   | 306                   | 272                        | 419                       | 0         |                     |
| Mariposa        | 228              | 567                   | 519                   | 0                          | 45                        | 3         |                     |
| Mendocino       | 1,010            | 892                   | 326                   | 97                         | 378                       | 91        |                     |
| Merced          | 2,803            | 1,039                 | 337                   | 0                          | 702                       | 0         |                     |
| Modoc           | 110              | 111                   | 32                    | 29                         | 40                        | 6         | 1                   |
| Mono            | 152              | 218                   | 116                   | 20                         | 82                        | 0         |                     |
| Monterey        | 2,967            | 2,590                 | 1,466                 | 512                        | 517                       | 1         | 0                   |
| Napa            | 1,193            | 1,086                 | 508                   | 271                        | 280                       | 0         | 7                   |
| Nevada          | 556              | 364                   | 251                   | 19                         | 91                        | 3         |                     |
| Orange          | 16,106           | 15,698                | 10,357                | 2,506                      | 2,502                     | 83        | 250                 |
| Placer          | 1,896            | (i) 824               | (i) 185               | (i) 187                    | (i) 452                   | 0         |                     |
| Plumas          | 149              | 182                   | 99                    | 33                         | 48                        | 0         | 1                   |
| Riverside       | 14,080           | 16,132                | 10,937                | 2,714                      | 2,480                     | 1         |                     |
| Sacramento      | 9,021            | 10,116                | 6,819                 | 1,564                      | 1,733                     | 0         | 0                   |
| San Benito      | 481              | 547                   | 234                   | 143                        | 164                       | 0         | 3                   |
| San Bernardino  | 19,100           | 15,841                | 13,781                | 0                          | 1,991                     | 57        | 12                  |
| San Diego       | 16,744           | 15,867                | 12,575                | 1,583                      | 1,686                     | 23        |                     |
| San Francisco   | 6,158            | 7,044                 | 3,832                 | 1,539                      | 1,648                     | 25        |                     |
| San Joaquin     | 5,781            | 5,094                 | 3,648                 | 52                         | 1,340                     | 54        |                     |
| San Luis Obispo | 1,971            | 1,887                 | 1,058                 | 430                        | 378                       | 21        |                     |
| San Mateo       | 3,134            | 2,969                 | 2,115                 | 57                         | 760                       | 0         | 0                   |
| Santa Barbara   | 2,660            | 2,597                 | 2,057                 | 0                          | 472                       | 26        | 0                   |
| Santa Clara     | 8,147            | 8,487                 | 5,632                 | 1,708                      | 921                       | 58        | 168                 |
| Santa Cruz      | 1,663            | 804                   | 281                   | 117                        | 382                       | 24        |                     |
| Shasta          | 2,780            | 2,626                 | 1,417                 | 407                        | 750                       | 18        | 34                  |
|                 |                  |                       |                       |                            |                           |           |                     |

| COUNTY     | Total<br>Filings<br><i>(A)</i> | Total<br>Dispositions<br>(B) | Felony<br>Convictions<br>(C) | Misdemeanor<br>Convictions<br>(D) | Acquittals and Dismissals (E) | Transfers<br>(F) | Felony<br>Petitions<br><i>(G)</i> |
|------------|--------------------------------|------------------------------|------------------------------|-----------------------------------|-------------------------------|------------------|-----------------------------------|
| STATEWIDE  | 241,069                        | 228,871                      | 158,396                      | 26,504                            | 41,128                        | 1,081            | 1,116                             |
| Sierra     | 16                             | 19                           | 8                            | 3                                 | 2                             | 6                |                                   |
| Siskiyou   | 548                            | 500                          | 307                          | 49                                | 108                           | 11               | 24                                |
| Solano     | 3,900                          | 2,469                        | 688                          | 529                               | 1,117                         | 135              |                                   |
| Sonoma     | 3,192                          | 3,404                        | 1,957                        | 331                               | 626                           | 16               | 474                               |
| Stanislaus | 5,807                          | 5,576                        | 4,012                        | 493                               | 942                           | 129              | 0                                 |
| Sutter     | 1,021                          | 967                          | 487                          | 297                               | 149                           | 3                | 0                                 |
| Tehama     | 924                            | 712                          | 386                          | 176                               | 146                           | 0                | 0                                 |
| Trinity    | 265                            | 214                          | 84                           | 65                                | 60                            | 4                | 1                                 |
| Tulare     | 3,946                          | 3,758                        | 2,664                        | 516                               | 557                           | 4                | 1                                 |
| Tuolumne   | 606                            | 556                          | 312                          | 80                                | 90                            | 52               | 8                                 |
| Ventura    | 3,995                          | 3,962                        | 2,784                        | 550                               | 591                           | 37               | 0                                 |
| Yolo       | 2,023                          | 1,829                        | 1,305                        | 84                                | 419                           | 11               | 10                                |
| Yuba       | 756                            | 725                          | 373                          | 183                               | 164                           | 5                | 0                                 |

(C)–(G) The total of the manner of disposition categories may not add up to (B) because not all courts were able to submit complete data for all manner of disposition data elements.

- (D) Defendants convicted of one or more misdemeanors but not convicted of a felony.
- (G) Disposition of felony petitions are reported only by JBSIS courts and are only classified as a disposition before hearing or after hearing.

#### Notes:

(i) Incomplete data; reports were submitted for less than a full year.

| COUNTY          | Total<br>Filings<br><i>(A)</i> | Total<br>Dispositions<br>( <i>B</i> ) | Before Trial                      |                               |                     | After Trial     |                |
|-----------------|--------------------------------|---------------------------------------|-----------------------------------|-------------------------------|---------------------|-----------------|----------------|
|                 |                                |                                       | Bail<br>Forfeitures<br><i>(C)</i> | Guilty<br>Pleas<br><i>(D)</i> | Other<br><i>(E)</i> | By Court<br>(F) | By Jury<br>(G) |
| STATEWIDE       | 496,189                        | 432,930                               | 6,270                             | 244,921                       | 134,161             | 45,814          | 1,764          |
| Alameda         | 13,849                         | 13,139                                | 578                               | 5,744                         | 6,581               | 152             | 84             |
| Alpine          | 32                             | 34                                    | 10                                | 2                             | 9                   | 13              | 0              |
| Amador          | 362                            | 281                                   | 0                                 | 114                           | 92                  | 74              | 1              |
| Butte           | 3,334                          | 3,030                                 | 6                                 | 1,733                         | 1,235               | 52              | 4              |
| Calaveras       | 494                            | 415                                   | 3                                 | 287                           | 121                 | 2               | 2              |
| Colusa          | 360                            | 392                                   | 17                                | 246                           | 129                 | 0               | 0              |
| Contra Costa    | 6,680                          | 6,403                                 | 440                               | 3,726                         | 2,016               | 135             | 86             |
| Del Norte       | 409                            | 1,077                                 | 0                                 | 867                           | 191                 | 17              | 2              |
| El Dorado       | 1,611                          | 1,522                                 | 12                                | 877                           | 618                 | 9               | 6              |
| Fresno          | 7,754                          | 6,400                                 | 0                                 | 1,606                         | 4,786               | 1               | 7              |
| Glenn           | 281                            | 345                                   | 2                                 | 292                           | 4,780               | 7               | 0              |
| Humboldt        |                                |                                       |                                   |                               | 668                 | 7               |                |
|                 | 2,430                          | 2,418                                 | 2                                 | 1,730                         |                     |                 | 11             |
| Imperial        | 2,882                          | 3,059                                 | 6                                 | 1,565                         | 1,471               | 12              | 5              |
| Inyo            | 527                            | 540                                   | 9                                 | 367                           | 161                 | 2               | 1              |
| Kern            | 17,002                         | 16,008                                | 7                                 | 10,614                        | 5,338               | 3               | 46             |
| Kings           | 2,206                          | 1,744                                 | 0                                 | 1,116                         | 608                 | 20              | 0              |
| Lake            | 1,408                          | 1,487                                 | 0                                 | 836                           | 649                 | 1               | 1              |
| Lassen          | 430                            | 352                                   | 5                                 | 213                           | 131                 | 3               | 0              |
| Los Angeles     | 175,006                        | 165,295                               | 2,817                             | 84,378                        | 34,138              | 43,451          | 511            |
| Madera          | 1,210                          | 1,161                                 | 0                                 | 646                           | 511                 | 4               | 0              |
| Marin           | 1,831                          | 1,872                                 | 4                                 | 825                           | 966                 | 59              | 18             |
| Mariposa        | 459                            | 660                                   | 3                                 | 305                           | 79                  | 272             | 1              |
| Mendocino       | 1,749                          | 2,214                                 | 26                                | 1,242                         | 923                 | 13              | 10             |
| Merced          | 2,651                          | 2,928                                 | 2                                 | 1,227                         | 1,685               | 8               | 6              |
| Modoc           | 172                            | 133                                   | 0                                 | 73                            | 60                  | 0               | 0              |
| Mono            | 357                            | 371                                   | 66                                | 191                           | 112                 | 2               | 0              |
| Monterey        | 6,625                          | 4,355                                 | 35                                | 2,870                         | 1,425               | 11              | 14             |
| Napa            | 1,355                          | 1,352                                 | 0                                 | 922                           | 421                 | 6               | 3              |
| Nevada          | 1,468                          | 1,440                                 | 24                                | 876                           | 504                 | 31              | 5              |
| Orange          | 37,823                         | (i)                                   | (i)                               | (i)                           | (i)                 | (i)             | (i)            |
| Placer          | 2,854                          | 2,974                                 | 0                                 | 1,756                         | 1,186               | 4               | 28             |
| Plumas          | 329                            | 349                                   | 8                                 | 229                           | 105                 | 7               | 0              |
| Riverside       | 15,929                         | 11,850                                | 305                               | 9,309                         | 2,152               | 20              | 64             |
| Sacramento      | 11,502                         | 12,299                                | 0                                 | 6,572                         | 5,694               | 14              | 19             |
| San Benito      | 716                            | 719                                   | 0                                 | 435                           | 280                 | 4               | 0              |
| San Bernardino  | 41,858                         | 40,063                                | 2                                 | 23,554                        | 16,014              | 384             | 109            |
| San Diego       | 29,149                         | 28,171                                | 1,316                             | 17,496                        | 8,636               | 566             | 157            |
| San Francisco   | 3,527                          | 1,881                                 | 16                                | 638                           | 993                 | 167             | 67             |
| San Joaquin     | 7,230                          | 8,419                                 | 51                                | 4,604                         | 3,722               | 31              | 11             |
| San Luis Obispo | 6,479                          | 5,192                                 | 140                               | 3,225                         | 1,789               | 18              | 20             |
| San Mateo       | 6,395                          | 6,652                                 | 0                                 | 4,831                         | 1,774               | 31              | 16             |
| Santa Barbara   | 9,563                          | 9,120                                 | 2                                 | 6,221                         | 2,849               | 26              | 22             |
| Santa Clara     | 17,812                         | 18,942                                | 0                                 | 11,419                        | 7,457               | 0               | 66             |
| Santa Cruz      | 4,299                          | 3,961                                 | 28                                | 2,512                         | 1,358               | 53              | 10             |
| Shasta          | 2,749                          | 2,925                                 | 0                                 | 1,456                         | 1,436               | 6               | 27             |
| Unasia          | 2,149                          | 2,323                                 | U                                 | 1,450                         | 1,430               | U               | 21             |

|            |                                |                              | E                                 | Before Trial                  | After Trial         |                        |                |
|------------|--------------------------------|------------------------------|-----------------------------------|-------------------------------|---------------------|------------------------|----------------|
| COUNTY     | Total<br>Filings<br><i>(A)</i> | Total<br>Dispositions<br>(B) | Bail<br>Forfeitures<br><i>(C)</i> | Guilty<br>Pleas<br><i>(D)</i> | Other<br><i>(E)</i> | By Court<br><i>(F)</i> | By Jury<br>(G) |
| STATEWIDE  | 496,189                        | 432,930                      | 6,270                             | 244,921                       | 134,161             | 45,814                 | 1,764          |
| Sierra     | 72                             | 47                           | 3                                 | 18                            | 25                  | 1                      | 0              |
| Siskiyou   | 554                            | 631                          | 7                                 | 368                           | 252                 | 3                      | 1              |
| Solano     | 5,315                          | 4,103                        | 20                                | 1,283                         | 2,776               | 5                      | 19             |
| Sonoma     | 8,251                          | 8,883                        | 1                                 | 3,934                         | 4,876               | 10                     | 62             |
| Stanislaus | 3,609                          | 2,947                        | 0                                 | 2,601                         | 267                 | 2                      | 77             |
| Sutter     | 1,406                          | 1,354                        | 27                                | 747                           | 568                 | 11                     | 1              |
| Tehama     | 1,393                          | 1,040                        | 7                                 | 767                           | 265                 | 1                      | 0              |
| Trinity    | 313                            | 269                          | 1                                 | 138                           | 129                 | 1                      | 0              |
| Tulare     | 6,205                          | 5,847                        | 1                                 | 4,816                         | 991                 | 7                      | 32             |
| Tuolumne   | 1,133                          | 1,008                        | 5                                 | 836                           | 127                 | 28                     | 12             |
| Ventura    | 9,840                          | 8,930                        | 147                               | 7,569                         | 1,095               | 24                     | 95             |
| Yolo       | 3,391                          | 2,681                        | 106                               | 1,351                         | 1,189               | 18                     | 17             |
| Yuba       | 1,559                          | 1,246                        | 3                                 | 746                           | 484                 | 5                      | 8              |

(C)–(G) The total of the manner of disposition categories may not add up to (B) because not all courts were able to submit complete data for all manner of disposition data elements.

(E) Other Before Trial includes transfers, dismissal, and dismissals after diversion.

### Notes:

(i) Incomplete data; reports were submitted for less than a full year.

|                 |                  |                       | E                   | Before Trial    |        | After Trial |
|-----------------|------------------|-----------------------|---------------------|-----------------|--------|-------------|
| COUNTY          | Total<br>Filings | Total<br>Dispositions | Bail<br>Forfeitures | Guilty<br>Pleas | Other  | By Court    |
| -               | (A)              | (B)                   | (C)                 | (D)             | (E)    | (F)         |
| STATEWIDE       | 341,549          | 304,624               | 108,537             | 100,089         | 78,436 | 17,562      |
| Alameda         | 11,823           | 12,800                | 2,603               | 4,929           | 4,840  | 428         |
| Alpine          | 35               | 29                    | 18                  | 0               | 1      | 10          |
| Amador          | 66               | 45                    | 5                   | 11              | 8      | 21          |
| Butte           | 1,792            | 1,704                 | 385                 | 738             | 478    | 103         |
| Calaveras       | 206              | 194                   | 88                  | 40              | 38     | 28          |
| Colusa          | 31               | 27                    | 5                   | 15              | 5      | 2           |
| Contra Costa    | 6,387            | 7,499                 | 2,504               | 4,269           | 289    | 437         |
| Del Norte       | 149              | 189                   | 99                  | 50              | 28     | 12          |
| El Dorado       | 592              | 578                   | 312                 | 0               | 171    | 95          |
| Fresno          | 1,841            | 1,613                 | 28                  | 846             | 726    | 13          |
| Glenn           | 71               | 109                   | 34                  | 50              | 17     | 8           |
| Humboldt        | 1,976            | 1,780                 | 413                 | 565             | 621    | 181         |
| Imperial        | 922              | 766                   | 242                 | 226             | 169    | 129         |
| Inyo            | 0                | 0                     | 0                   | 0               | 0      | 0           |
| Kern            | 1,481            | 1,290                 | 187                 | 525             | 548    | 30          |
| Kings           | 240              | 472                   | 0                   | 311             | 56     | 105         |
| Lake            | 325              | 393                   | 80                  | 227             | 51     | 35          |
| Lassen          | 38               | 39                    | 17                  | 15              | 6      | 1           |
| Los Angeles     | 107,434          | 69,243                | 16,368              | 33,126          | 18,481 | 1,268       |
| Madera          | 448              | 668                   | 74                  | 71              | 520    | 3           |
| Marin           | 896              | 804                   | 480                 | 154             | 105    | 65          |
| Mariposa        | 81               | 133                   | 4                   | 58              | 3      | 68          |
| Mendocino       | 598              | 427                   | 164                 | 105             | 120    | 38          |
| Merced          | 548              | 365                   | 13                  | 246             | 92     | 14          |
| Modoc           | 28               | 28                    | 3                   | 10              | 9      | 6           |
| Mono            | 297              | 278                   | 153                 | 40              | 53     | 32          |
| Monterey        | 1,480            | 1,249                 | 529                 | 267             | 401    | 52          |
| Napa            | 610              | 471                   | 295                 | 11              | 99     | 66          |
| Nevada          | 619              | 375                   | 135                 | 151             | 56     | 33          |
| Orange          | 15,130           | (i)                   | (i)                 | (i)             | (i)    | (i)         |
| Placer          | 825              | 637                   | 0                   | 348             | 269    | 20          |
| Plumas          | 204              | 196                   | 90                  | 58              | 33     | 15          |
| Riverside       | 12,331           | 65,082                | 43,326              | 12,829          | 8,221  | 706         |
| Sacramento      | 26,247           | 5,694                 | 103                 | 4,229           | 1,169  | 193         |
| San Benito      | 61               | 100                   | 0                   | 76              | 16     | 8           |
| San Bernardino  | 12,021           | 27,509                | 12,309              | 0               | 11,728 | 3,472       |
| San Diego       | 40,805           | 29,389                | 6,945               | 11,723          | 7,361  | 3,360       |
| San Francisco   | 35,266           | 14,339                | 2,625               | 2,890           | 4,597  | 4,227       |
| San Joaquin     | 4,138            | 3,809                 | 405                 | 1,071           | 2,143  | 190         |
| San Luis Obispo | 1,750            | 764                   | 106                 | 416             | 218    | 24          |
| San Mateo       | 7,265            | 12,890                | 2,357               | 6,555           | 3,597  | 381         |
| Santa Barbara   | 8,100            | 7,327                 | 1,295               | 2,996           | 2,935  | 101         |
| Santa Clara     | 14,568           | 10,361                | 3,821               | 2,394           | 3,666  | 480         |
| Santa Cruz      | 8,326            | 12,033                | 8,172               | 3,048           | 518    | 295         |
| Shasta          | 1,933            | 1,577                 | 274                 | 487             | 773    | 43          |
|                 | .,,,,,,          | .,                    |                     |                 |        | - 10        |

|            |                                |                                     | Е                                 | Before Trial                  |                     | After Trial |
|------------|--------------------------------|-------------------------------------|-----------------------------------|-------------------------------|---------------------|-------------|
| COUNTY     | Total<br>Filings<br><i>(A)</i> | Total<br>Dispositions<br><i>(B)</i> | Bail<br>Forfeitures<br><i>(C)</i> | Guilty<br>Pleas<br><i>(D)</i> | Other<br><i>(E)</i> | By Court    |
| STATEWIDE  | 341,549                        | 304,624                             | 108,537                           | 100,089                       | 78,436              | 17,562      |
| Sierra     | 45                             | 32                                  | 13                                | 2                             | 15                  | 2           |
| Siskiyou   | 260                            | 181                                 | 61                                | 87                            | 10                  | 23          |
| Solano     | 1,679                          | 590                                 | 0                                 | 300                           | 193                 | 97          |
| Sonoma     | 2,854                          | 2,843                               | 469                               | 473                           | 1,882               | 19          |
| Stanislaus | 1,261                          | 865                                 | 86                                | 529                           | 231                 | 19          |
| Sutter     | 362                            | 277                                 | 58                                | 91                            | 74                  | 54          |
| Tehama     | 252                            | 406                                 | 9                                 | 100                           | 64                  | 233         |
| Trinity    | 28                             | 26                                  | 11                                | 8                             | 6                   | 1           |
| Tulare     | 970                            | 1,152                               | 23                                | 762                           | 213                 | 154         |
| Tuolumne   | 368                            | 389                                 | 140                               | 178                           | 18                  | 53          |
| Ventura    | 2,777                          | 2,115                               | 539                               | 1,113                         | 377                 | 86          |
| Yolo       | 330                            | 207                                 | 27                                | 158                           | 14                  | 8           |
| Yuba       | 379                            | 266                                 | 35                                | 112                           | 104                 | 15          |

(C)–(F) The total of the manner of disposition categories may not add up to (B) because not all courts were able to submit complete data for all manner of disposition data elements.

(E) Other Before Trial includes transfers, dismissal, and dismissals after diversion.

#### Notes:

(i) Incomplete data; reports were submitted for less than a full year.

|                 |                                |                              | E                                 | Before Trial                  |                       | After Trial     |                |  |
|-----------------|--------------------------------|------------------------------|-----------------------------------|-------------------------------|-----------------------|-----------------|----------------|--|
| COUNTY          | Total<br>Filings<br><i>(A)</i> | Total<br>Dispositions<br>(B) | Bail<br>Forfeitures<br><i>(C)</i> | Guilty<br>Pleas<br><i>(D)</i> | Other<br><i>(E)</i>   | By Court<br>(F) | By Jury<br>(G) |  |
| STATEWIDE       | 763,068                        | 541,965                      | 39,217                            | 387,032                       | 106,124               | 8,398           | 1,194          |  |
| Alameda         | 26,098                         | 21,002                       | 1,842                             | 9,133                         | 9,828                 | 154             | 45             |  |
| Alpine          | 59                             | 38                           | 5                                 | 11                            | 2                     | 20              | 0              |  |
| Amador          | 682                            | 547                          | 1                                 | 254                           | 111                   | 176             | 5              |  |
| Butte           | 2,370                          | 2,362                        | 2                                 | 1,929                         | 414                   | 13              | 4              |  |
| Calaveras       | 432                            | 425                          | 25                                | 351                           | 49                    | 0               | 0              |  |
| Colusa          | 501                            | 998                          | 580                               | 354                           | 62                    | 0               | 2              |  |
| Contra Costa    | 17,935                         | 28,894                       | 741                               | 25,027                        | 1,593                 | 1,469           | 64             |  |
| Del Norte       | 843                            | 2,187                        | 3                                 | 1,967                         | 177                   | 38              | 2              |  |
| El Dorado       | 1,826                          | 2,145                        | 147                               | 1,533                         | 424                   | 25              | 16             |  |
| Fresno          | 30,771                         | 21,513                       | 10,321                            | 5,943                         | 5,221                 | 18              | 10             |  |
| Glenn           | 527                            | 584                          | 10,321                            | 5,943                         | 5,221                 | 2               | 0              |  |
|                 |                                |                              | 0                                 |                               | 5 <del>4</del><br>113 | 7               | 7              |  |
| Humboldt        | 1,882                          | 1,966                        |                                   | 1,839                         |                       |                 |                |  |
| Imperial        | 1,860                          | 2,502                        | 0                                 | 1,363                         | 1,118                 | 17              | 4              |  |
| Inyo            | 346                            | 389                          | 55                                | 300                           | 32                    | 2               | 0              |  |
| Kern            | 16,376                         | 14,197                       | 46                                | 12,145                        | 1,966                 | 13              | 27             |  |
| Kings           | 2,004                          | 1,807                        | 12                                | 1,595                         | 190                   | 9               | 1              |  |
| Lake            | 693                            | 711                          | 1                                 | 554                           | 152                   | 0               | 4              |  |
| Lassen          | 584                            | 677                          | 213                               | 327                           | 130                   | 5               | 2              |  |
| Los Angeles     | 320,166                        | 196,319                      | 6,024                             | 154,026                       | 31,716                | 4,287           | 266            |  |
| Madera          | 4,026                          | 4,215                        | 2                                 | 3,471                         | 733                   | 0               | 9              |  |
| Marin           | 2,976                          | 2,945                        | 64                                | 2,438                         | 295                   | 109             | 39             |  |
| Mariposa        | 89                             | 667                          | 1                                 | 298                           | 19                    | 349             | 0              |  |
| Mendocino       | 2,362                          | 3,956                        | 514                               | 2,338                         | 1,067                 | 22              | 15             |  |
| Merced          | 8,882                          | 6,937                        | 500                               | 4,758                         | 1,557                 | 109             | 13             |  |
| Modoc           | 130                            | 144                          | 2                                 | 103                           | 39                    | 0               | 0              |  |
| Mono            | 719                            | 817                          | 326                               | 308                           | 181                   | 2               | 0              |  |
| Monterey        | 7,896                          | 5,958                        | 45                                | 5,486                         | 397                   | 22              | 8              |  |
| Napa            | 2,551                          | 2,570                        | 0                                 | 2,424                         | 128                   | 4               | 14             |  |
| Nevada          | 1,800                          | 3,814                        | 766                               | 1,303                         | 1,665                 | 75              | 5              |  |
| Orange          | 50,936                         | (i)                          | (i)                               | (i)                           | (i)                   | (i)             | (i)            |  |
| Placer          | 3,194                          | 2,281                        | 0                                 | 1,925                         | 339                   | 4               | 13             |  |
| Plumas          | 526                            | 417                          | 36                                | 316                           | 60                    | 5               | 0              |  |
| Riverside       | 27,812                         | 25,729                       | 6,418                             | 15,850                        | 3,308                 | 77              | 76             |  |
| Sacramento      | 38,055                         | 8,752                        | 0                                 | 6,085                         | 2,644                 | 4               | 19             |  |
| San Benito      | 1,132                          | 1,049                        | 1                                 | 950                           | 89                    | 9               | 0              |  |
| San Bernardino  | 53,402                         | 38,482                       | 59                                | 24,959                        | 13,209                | 161             | 94             |  |
| San Diego       | 30,981                         | 32,849                       | 5,559                             | 22,869                        | 4,087                 | 212             | 122            |  |
| San Francisco   | 1,971                          | 1,574                        | 5                                 | 1,304                         | 246                   | 4               | 15             |  |
| San Joaquin     | 19,527                         | 22,636                       | 3,587                             | 10,361                        | 8,479                 | 203             | 6              |  |
| San Luis Obispo | 5,065                          | 10,255                       | 333                               | 4,775                         | 5,027                 | 117             | 3              |  |
| San Mateo       | 5,330                          | 5,567                        | 1                                 | 5,042                         | 497                   | 10              | 17             |  |
| Santa Barbara   | 5,201                          | 5,165                        | 0                                 | 4,789                         | 360                   | 4               | 12             |  |
| Santa Clara     | 15,075                         | 14,884                       | 0                                 | 13,088                        | 1,773                 | 0               | 23             |  |
| Santa Cruz      | 6,436                          | 4,087                        | 216                               | 3,369                         | 429                   | 65              | 8              |  |
|                 |                                |                              | 0                                 | 1,486                         | 449                   |                 | 22             |  |
| Shasta          | 2,573                          | 1,958                        | U                                 | 1,400                         | 449                   | 1               | 22             |  |

|            |                                |                              | E                                 | Before Trial                  | After Trial         |                        |                |
|------------|--------------------------------|------------------------------|-----------------------------------|-------------------------------|---------------------|------------------------|----------------|
| COUNTY     | Total<br>Filings<br><i>(A)</i> | Total<br>Dispositions<br>(B) | Bail<br>Forfeitures<br><i>(C)</i> | Guilty<br>Pleas<br><i>(D)</i> | Other<br><i>(E)</i> | By Court<br><i>(F)</i> | By Jury<br>(G) |
| STATEWIDE  | 763,068                        | 541,965                      | 39,217                            | 387,032                       | 106,124             | 8,398                  | 1,194          |
| Sierra     | 39                             | 37                           | 2                                 | 17                            | 13                  | 5                      | 0              |
| Siskiyou   | 518                            | 550                          | 0                                 | 416                           | 131                 | 0                      | 3              |
| Solano     | 2,512                          | 3,428                        | 7                                 | 2,439                         | 686                 | 282                    | 14             |
| Sonoma     | 6,847                          | 8,258                        | 0                                 | 6,088                         | 2,139               | 6                      | 25             |
| Stanislaus | 8,786                          | 4,843                        | 196                               | 3,467                         | 1,092               | 53                     | 35             |
| Sutter     | 1,663                          | 1,562                        | 210                               | 1,070                         | 270                 | 10                     | 2              |
| Tehama     | 1,814                          | 831                          | 61                                | 618                           | 137                 | 12                     | 3              |
| Trinity    | 334                            | 334                          | 0                                 | 257                           | 74                  | 1                      | 2              |
| Tulare     | 4,843                          | 4,974                        | 0                                 | 4,617                         | 331                 | 1                      | 25             |
| Tuolumne   | 1,167                          | 1,088                        | 31                                | 817                           | 54                  | 176                    | 10             |
| Ventura    | 5,604                          | 5,396                        | 8                                 | 5,021                         | 292                 | 13                     | 62             |
| Yolo       | 3,472                          | 2,748                        | 246                               | 2,102                         | 372                 | 13                     | 15             |
| Yuba       | 867                            | 945                          | 2                                 | 830                           | 104                 | 3                      | 6              |

(C)–(G) The total of the manner of disposition categories may not add up to (B) because not all courts were able to submit complete data for all manner of disposition data elements.

(E) Other Before Trial includes transfers, dismissal, and dismissals after diversion.

### Notes:

(i) Incomplete data; reports were submitted for less than a full year.

| San Mateo       146,545       151,747       42,091       30,050       68,581       11,025         Santa Barbara       72,664       70,885       25,589       9,308       33,159       2,829         Santa Clara       220,994       217,143       75,266       10,660       97,070       34,147         Santa Cruz       23,207       29,983       11,955       4,779       12,288       961  |           |        |        | Е      | Before Trial |       | After Trial |
|---|-----------|--------|--------|--------|--------------|-------|-------------|
| KA         (B)         (C)         (D)         (E)         (F)           STATEWIDE         5,66,066         5,62,749         1,995,831         887,286         2,096,237         383,395           Alameda         270,918         281,677         81,557         49,747         1113,832         12,011           Alpine         1,133         949         7.76         2         8         163           Amador         6,055         4,620         1,084         108         2,119         1,303           Butte         25,642         25,519         10,769         1,463         12,500         799           Calsveras         3,885         3,873         1,221         143         1,800         709           Calsveras         1,1786         11,619         5,874         1,067         4,915         363           Contra Costa         122,326         128,012         49,999         49,488         16,638         11,887           Del Norte         5,391         7,762         3,732         1,377         1,875         778           El Dorado         17,844         19,168         8,73         10,02         44,880         1,896           Glenn         11,726   | COUNTY    |        |        |        | ,            | Other | Dy Court    |
| STATEWIDE         5,865,066         5,362,749         1,995,831         887,286         2,096,237         383,395           Alameda         270,918         261,677         81,557         49,474         118,362         12,011           Alpine         1,133         949         776         2         8         163           Amador         6,055         4,620         1,084         108         2,119         1,309           Butle         25,642         25,519         10,769         1,463         12,556         731           Colusa         11,786         11,619         6,874         1,067         4,515         363           Contra Costa         122,326         128,012         49,999         49,488         16,638         11,787           El Dorado         17,844         19,168         8,737         808         7,896         1,727           Fesno         120,004         95,917         39,138         10,023         44,880         1896           Glenn         11,726         11,680         5,746         740         4,516         678           Humbold         20,704         21,661         9,700         2,161         8,331         1,492   | COUNTY    | •      | •      |        |              |       | -           |
| Alameda         270,918         261,677         81,557         49,747         118,362         12,011           Alpine         1,133         949         776         2         8         163           Amador         6,055         4,620         1,084         108         2,119         1,309           Butte         25,642         25,519         10,769         1,463         12,556         731           Calaveras         3,885         3,873         1,221         143         1,800         709           Cottra         11,786         11,619         5,874         1,067         4,915         363           Cottra         5,391         7,762         3,732         1,377         1,875         778           El Dorado         17,844         19,168         8,737         808         7,896         1,727           Fresno         120,704         95,917         39,138         10,023         44,880         1,898           Ilembridi         20,074         11,680         5,746         740         4,516         678           Ilembridi         20,074         21,615         9,700         2,161         8,331         1,459           Imperial <td< th=""><th>STATEWIDE</th><th></th><th>` /</th><th></th><th>· /</th><th>. ,</th><th></th></td<>                                   | STATEWIDE |        | ` /    |        | · /          | . ,   |             |
| Alpine         1,133         949         776         2         8         163           Amador         6,055         4,620         1,084         108         2,119         6         13,09           Butte         25,642         25,519         10,769         1,463         12,556         731           Caluseras         3,885         3,873         1,221         143         1,800         709           Colusa         11,786         11,619         5,874         1,067         4,315         83         13,83           Del Norte         5,391         7,762         3,732         1,377         1,875         778         120         1,727         1,727         1,875         778         1,727         1,875         778         1,727         1,875         778         1,727         1,600         1,616         3,332         1,377         1,875         778         1,727         <   |           |        |        |        |              |       | ,           |
| Amador         6,055         4,620         1,084         108         2,119         1,309           Bute         25,642         25,519         10,769         1,463         12,556         731           Calaveras         3,885         3,873         1,221         143         1,800         790           Colusa         11,786         11,619         5,874         1,067         4,315         363           Contra Costa         122,326         128,012         49,999         49,488         16,638         11,887           El Dorado         17,844         19,168         8,737         808         7,896         1,727           Fresno         120,704         95,917         39,138         10,023         44,860         1,896           Glenn         11,726         11,680         5,746         740         4,516         678           Humboldt         20,074         21,651         9,700         2,161         8,331         1,459           Imperial         99,350         85,500         20,743         4,118         29,657         4,072           Inyo         12,037         11,724         5,922         154         4,129         1,519           Kings </td <td></td> <td>•</td> <td>•</td> <td></td> <td></td> <td>· ·</td> <td></td>                                       |           | •      | •      |        |              | · ·   |             |
| Butte         25,642         25,519         10,769         1,463         12,566         731           Calaveras         3,885         3,873         1,221         143         1,800         709           Colusa         11,786         11,619         5,674         1,067         4,315         363           Contra Costa         122,326         128,012         49,999         49,488         16,638         11,887           Del Norte         5,391         7,762         3,732         1,377         1,875         778           El Dorado         17,844         19,168         8,737         808         7,896         1,727           Fresno         120,704         95,917         39,138         10,023         44,860         1,896           Glenn         11,726         11,680         5,746         740         4,516         678           Humboldt         20,074         21,613         4,900         2,111         831         1,480           Imperial         59,350         58,590         20,743         4,118         29,657         4,072           Inyo         12,037         11,724         5,922         154         4,129         1,519           Kern<   | •         | •      |        |        |              |       |             |
| Calaveras         3,885         3,873         1,221         143         1,800         709           Colusa         11,766         11,619         5,874         1,067         4,315         363           Colusa         12,326         128,012         4,999         49,488         16,633         1,387           Del Norte         5,391         7,762         3,732         1,377         1,875         778           El Dorado         17,844         19,168         8,737         808         7,896         1,727           Fiesno         120,704         95,917         39,138         10,023         44,860         1,896           Glenn         11,726         11,680         5,746         740         4,516         678           Humboldt         20,074         21,681         9,700         2,161         8,331         1,459           Imperial         59,350         58,590         20,743         4,118         29,678         4,037           Kern         180,207         156,587         60,043         45,396         53,895         6,353           Kings         28,678         29,908         23,867         3,357         2,101         803           Laske<   |           |        |        |        |              |       | •           |
| Colusa         11,786         11,619         5,874         1,067         4,315         363           Contra Costa         122,226         128,012         49,999         49,488         16,638         11,875         778           El Dorado         17,844         19,168         8,737         808         7,896         1,727           Fresno         120,704         95,917         39,138         10,023         44,860         1,896           Glenn         11,726         11,680         5,746         740         4,516         678           Humboldt         20,074         21,651         9,700         2,161         8,331         1,459           Imperial         59,350         58,590         20,743         4,118         29,657         4,072           Inyo         12,037         11,724         5,922         154         4,129         1,519           Kem         180,207         155,667         60,043         45,396         53,895         6,353           Kings         28,678         29,908         23,587         3,357         2,101         863           Lake         6,863         7,104         1,702         298         1,888         3,216  |           |        |        |        |              |       |             |
| Contra Costa         122,326         128,012         49,999         49,488         16,638         11,887           Del Norte         5,391         7,762         3,732         1,377         1,875         778           El Dorado         17,844         419,188         8,737         808         7,896         1,727           Fresno         120,704         95,917         39,138         10,023         44,860         1,896           Glenn         11,726         11,680         5,746         740         4,516         678           Humboldt         20,074         21,651         9,700         2,161         8,331         1,459           Imperial         59,350         58,590         20,743         4,118         29,657         4,072           Inyo         12,037         11,724         5,922         154         4,129         1,519           Kern         180,207         165,687         60,043         45,396         53,895         6,353           Kings         28,678         29,908         23,587         3,357         2,101         863           Laske         6,863         7,104         1,702         298         1,888         3,216  |           |        |        |        |              |       |             |
| Del Norte         5,391         7,762         3,732         1,377         1,875         778           El Dorado         17,844         19,168         8,737         808         7,896         1,272           Fresno         120,704         95,917         39,138         10,023         44,860         1,896           Glenn         11,726         11,680         5,746         740         4,516         678           Humboldt         20,074         21,651         9,700         2,161         8,331         1,459           Imperial         59,350         58,590         20,743         4,118         29,657         4,072           Inyo         12,037         11,724         5,922         154         4,129         1,519           Kern         180,207         165,687         60,043         48,398         53,895         6,353           Kings         28,678         29,908         3,587         3,357         2,101         863           Lake         6,863         7,104         1,702         298         1,888         3,216           Lassen         8,007         7,267         4,837         294         1,919         217           Los Angeles   |           |        |        | •      |              |       |             |
| El Dorado         17,844         19,168         8,737         808         7,896         1,727           Fresno         120,704         95,917         39,138         10,023         44,660         1,896           Glenn         11,726         11,880         5,746         740         4,516         678           Humboldt         20,074         21,651         9,700         2,161         8,331         1,459           Imperial         59,350         58,590         20,743         4,118         29,657         4,072           Inyo         12,037         11,724         5,922         154         4,129         1,519           Kern         180,207         185,687         60,043         45,396         53,895         6,353           Kings         28,678         29,908         23,587         3,357         2,101         863           Lake         6,863         7,104         1,702         298         1,888         3,216           Lassen         8,007         7,267         4,837         294         1,919         217           Lassen         1,764,861         1,844,041         636,752         336         768,756         103,926           Marica <td></td> <td></td> <td></td> <td></td> <td></td> <td></td> <td></td>  |           |        |        |        |              |       |             |
| Fresno         120,704         95,917         39,138         10,023         44,860         1,896           Glenn         11,726         11,880         5,746         740         4,516         678           Humboldt         20,074         21,651         9,700         2,161         8,331         1,459           Imperial         59,350         58,590         20,743         4,118         29,657         4,072           Inyo         12,037         11,724         5,922         154         4,129         1,519           Kern         180,207         185,687         60,043         45,396         53,995         6,353           Lake         6,863         7,104         1,702         298         1,888         3,216           Lassen         8,007         7,267         4,837         294         1,919         217           Los Angeles         1,764,861         1,844,041         636,754         334,605         768,756         103,926           Madra         1,6224         17,132         7,205         76         6,645         3,206           Marin         46,928         41,779         18,965         2,976         17,007         2,831           Ma   |           |        |        |        | •            |       |             |
| Glenn         11,726         11,680         5,746         740         4,516         678           Humboldt         20,074         21,651         9,700         2,161         8,331         1,459           Imperial         59,350         58,590         20,743         4,118         829,657         4,072           Inyo         12,037         11,724         5,922         154         4,129         1,519           Kern         180,207         165,687         60,043         45,396         53,895         6,353           Kings         28,678         29,908         23,587         3,357         2,101         863           Lake         6,863         7,104         1,702         298         1,888         3,216           Lassen         8,007         7,267         4,837         294         1,919         217           Los Angeles         1,764,861         1,844,041         636,754         334,605         768,756         103,926           Madera         16,224         17,132         7,205         76         6,645         3,206           Marin         4,692         41,779         18,965         2,976         17,007         2,813           Maripos   |           |        |        |        |              |       |             |
| Humboldt         20,074         21,651         9,700         2,161         8,331         1,459           Imperial         59,350         58,590         20,743         4,118         29,657         4,072           Inyo         12,037         11,724         5,922         154         4,129         1,519           Kern         180,207         165,687         60,043         45,396         53,895         6,353           Kings         28,678         29,908         23,587         3,357         2,101         863           Lake         6,863         7,104         1,702         298         1,888         3,216           Lassen         8,007         7,267         4,837         294         1,919         217           Los Angeles         1,764,861         1,844,041         636,754         334,605         768,756         103,926           Madera         16,224         17,7132         7,205         76         6,645         3,206           Marin         46,928         41,779         18,965         2,976         17,007         2,831           Marin         46,928         41,779         18,965         2,976         17,007         2,813  |           |        |        |        |              |       |             |
| Imperial         59,350         58,590         20,743         4,118         29,657         4,072           Inyo         12,037         11,724         5,922         154         4,129         1,519           Kern         180,207         165,687         60,043         45,396         53,895         6,353           Kings         28,678         29,908         23,587         3,357         2,101         863           Lake         6,863         7,104         1,702         298         1,888         3,216           Lassen         8,007         7,267         4,837         294         1,919         217           Los Angeles         1,764,861         1,844,041         636,754         334,605         768,756         103,926           Madra         16,224         17,132         7,205         76         6,645         3,206           Marin         46,928         41,779         18,965         2,976         17,007         2,831           Mariposa         2,869         8,275         257         3,334         37         4,647           Mencodo         13,823         16,283         5,183         1,918         5,853         3,329           Morico <td></td> <td></td> <td></td> <td></td> <td></td> <td></td> <td></td>  |           |        |        |        |              |       |             |
| Inyo         12,037         11,724         5,922         154         4,129         1,519           Kern         180,207         165,687         60,043         45,396         53,895         6,353           Kings         28,678         29,908         23,587         3,357         7,2101         863           Lake         6,863         7,104         1,702         298         1,888         3,216           Lassen         8,007         7,267         4,837         294         1,919         217           Los Angeles         1,764,861         1,844,041         636,754         334,605         768,756         103,926           Madera         16,224         17,132         7,205         76         6,645         3,206           Marin         46,928         41,779         18,965         2,976         17,007         2,813           Marinosa         2,869         8,275         257         3,334         37         4,647           Merced         44,581         45,613         17,698         5,913         18,099         3,903           Motoc         1,390         1,429         830         1,7         354         228           Mono <th< td=""><td></td><td></td><td></td><td></td><td></td><td></td><td></td></th<>   |           |        |        |        |              |       |             |
| Kern         180,207         165,687         60,043         45,396         53,895         6,353           Kings         28,678         29,908         23,587         3,357         2,101         863           Lake         6,863         7,104         1,702         298         1,888         3,216           Lassen         8,007         7,267         4,837         294         1,919         217           Los Angeles         1,764,861         1,844,041         636,754         334,605         768,756         103,926           Madera         16,224         17,132         7,205         76         6,645         3,206           Marin         46,928         41,779         18,965         2,976         17,007         2,831           Marinosa         2,869         8,275         257         3,334         37         4,647           Mencdoin         13,823         16,283         5,183         1,918         5,853         3,329           Merced         44,581         45,613         17,698         5,913         18,099         3,903           Mono         8,627         8,925         3,939         151         4,418         417           Mono  | ·         |        |        |        | •            |       |             |
| Kings         28,678         29,908         23,587         3,357         2,101         863           Lake         6,863         7,104         1,702         298         1,888         3,216           Lassen         8,007         7,267         4,837         294         1,919         217           Los Angeles         1,764,861         1,844,041         636,754         334,605         768,756         103,926           Madera         16,224         17,132         7,205         76         6,645         3,206           Marin         46,928         41,779         18,965         2,976         17,007         2,831           Mariposa         2,869         8,275         257         3,334         37         4,647           Mendocino         13,823         16,283         5,183         1,918         5,853         3,329           Merced         44,581         45,613         17,698         5,913         18,099         3,903           Modoc         1,390         1,429         830         17         354         228           Mono         8,627         8,925         3,939         151         4,418         417           Monterey         6  |           |        |        |        |              |       |             |
| Lake         6,863         7,104         1,702         298         1,888         3,216           Lassen         8,007         7,267         4,837         294         1,919         217           Los Angeles         1,764,861         1,844,041         636,754         334,605         768,756         103,926           Madera         16,224         17,132         7,205         76         6,645         3,206           Marin         46,928         41,779         18,965         2,976         17,007         2,831           Mariposa         2,869         8,275         257         3,334         37         4,647           Mendocino         13,823         16,283         5,183         1,918         5,853         3,229           Merced         44,581         45,613         17,698         5,913         18,099         3,903           Modoc         1,390         1,429         830         17         354         228           Mono         8,627         8,925         3,939         151         4,418         417           Monterey         62,049         61,288         32,826         1,840         23,955         2,667           Napa <th< td=""><td></td><td></td><td></td><td></td><td></td><td></td><td></td></th<>   |           |        |        |        |              |       |             |
| Lassen         8,007         7,267         4,837         294         1,919         217           Los Angeles         1,764,861         1,844,041         636,754         334,605         768,756         103,926           Madera         16,224         17,132         7,205         76         6,645         3,206           Marin         46,928         41,779         18,965         2,976         17,007         2,831           Mariposa         2,869         8,275         257         3,334         37         4,647           Mendocino         13,823         16,283         5,183         1,918         5,853         3,329           Merced         44,581         45,613         17,698         5,913         18,099         3,903           Modoc         1,390         1,429         830         17         354         228           Mono         8,627         8,925         3,939         151         4,418         4,17           Monterey         62,049         61,288         32,826         1,840         23,955         2,667           Napa         16,357         19,012         7,824         121         6,744         4,323           Nevada   | =         |        |        | ,      | •            |       |             |
| Los Angeles         1,764,861         1,844,041         636,754         334,605         768,756         103,926           Madera         16,224         17,132         7,205         76         6,645         3,206           Marin         46,928         41,779         18,965         2,976         17,007         2,831           Mariposa         2,869         8,275         257         3,334         37         4,647           Mendocino         13,823         16,283         5,183         1,918         5,853         3,329           Merced         44,581         45,613         17,698         5,913         18,099         3,903           Modoc         1,390         1,429         830         17         354         228           Mono         8,627         8,925         3,939         151         4,418         417           Monterey         62,049         61,288         32,826         1,840         23,955         2,667           Napa         16,357         19,012         7,824         121         6,744         4,323           Nevada         15,011         9,979         4,947         647         4,018         367           Orange   |           |        |        |        |              |       |             |
| Madera         16,224         17,132         7,205         76         6,645         3,206           Marin         46,928         41,779         18,965         2,976         17,007         2,831           Mariposa         2,869         8,275         257         3,334         37         4,647           Mendocino         13,823         16,283         5,183         1,918         5,853         3,329           Merced         44,581         45,613         17,698         5,913         18,099         3,903           Modoc         1,390         1,429         830         17         354         228           Mono         8,627         8,925         3,939         151         4,418         417           Monterey         62,049         61,288         32,826         1,840         23,955         2,667           Napa         16,357         19,012         7,824         121         6,744         4,323           Nevada         15,011         9,979         4,947         647         4,018         367           Orange         431,265         (i)         (i)         (i)         (i)         (i)         (i)           Plumas         2,   |           |        |        | •      |              | •     |             |
| Marin         46,928         41,779         18,965         2,976         17,007         2,831           Mariposa         2,869         8,275         257         3,334         37         4,647           Mendocino         13,823         16,283         5,183         1,918         5,853         3,229           Merced         44,581         45,613         17,698         5,913         18,099         3,903           Modoc         1,390         1,429         830         17         354         228           Mono         8,627         8,925         3,939         151         4,418         417           Monterey         62,049         61,288         32,826         1,840         23,955         2,667           Napa         16,357         19,012         7,824         121         6,744         4,323           Nevada         15,011         9,979         4,947         647         4,018         367           Orange         431,265         (i)         (i)         (i)         (i)         (i)         (i)           Plumas         2,415         2,354         1,118         143         996         97           Sacramento         204,   | -         |        |        |        |              |       |             |
| Mariposa         2,869         8,275         257         3,334         37         4,647           Mendocino         13,823         16,283         5,183         1,918         5,853         3,329           Merced         44,581         45,613         17,698         5,913         18,099         3,903           Modoc         1,390         1,429         830         17         354         228           Mono         8,627         8,925         3,939         151         4,418         417           Monterey         62,049         61,288         32,826         1,840         23,955         2,667           Napa         16,357         19,012         7,824         121         6,744         4,323           Nevada         15,011         9,979         4,947         647         40,18         367           Orange         431,265         (i)         (i)         (i)         (i)         (i)         (i)         (i)         (i)         (i)         (ii)         (iii)         (iii)   |           |        | •      | •      |              | ·     |             |
| Mendocino         13,823         16,283         5,183         1,918         5,853         3,329           Merced         44,581         45,613         17,698         5,913         18,099         3,903           Modoc         1,390         1,429         830         17         354         228           Mono         8,627         8,925         3,939         151         4,418         417           Monterey         62,049         61,288         32,826         1,840         23,955         2,667           Napa         16,357         19,012         7,824         121         6,744         4,323           Nevada         15,011         9,979         4,947         647         4,018         367           Orange         431,265         (i)         (i)         (i)         (i)         (ii)  |           |        | · ·    | ·      |              |       |             |
| Merced         44,581         45,613         17,698         5,913         18,099         3,903           Modoc         1,390         1,429         830         17         354         228           Mono         8,627         8,925         3,939         151         4,418         417           Monterey         62,049         61,288         32,826         1,840         23,955         2,667           Napa         16,357         19,012         7,824         121         6,744         4,323           Nevada         15,011         9,979         4,947         647         4,018         367           Orange         431,265         (i)         (i)         (i)         (i)         (ii)         (ii)         (ii)         (ii)         (ii)         (ii)         (iii)   | ·         | •      |        |        | •            |       | ·           |
| Modoc         1,390         1,429         830         17         354         228           Mono         8,627         8,925         3,939         151         4,418         417           Monterey         62,049         61,288         32,826         1,840         23,955         2,667           Napa         16,357         19,012         7,824         121         6,744         4,323           Nevada         15,011         9,979         4,947         647         4,018         367           Orange         431,265         (i)         (i)         (i)         (ii)         (ii)         (ii)         (ii)         (ii)         (ii)         (iii)         (iii)         (ii)         (iii)         (iiii)         (iiii)         (iiii)         (iiii)         (iiiii)         (iiiiiiiii)         (iiiiiiiiiiiiiiiiiiiiiiiiiiiiiiiiiiii   |           | •      |        |        | •            | · ·   |             |
| Mono         8,627         8,925         3,939         151         4,418         417           Monterey         62,049         61,288         32,826         1,840         23,955         2,667           Napa         16,357         19,012         7,824         121         6,744         4,323           Nevada         15,011         9,979         4,947         647         4,018         367           Orange         431,265         (i)         (i)         (i)         (i)         (ii)         (i)         (i)         (ii)         (ii)         (ii)         (ii)         (ii)         (ii)         (ii)         (iii)         (ii)         (ii)         (iii)         (iiii)         (iii)         (iiii)         (iiii) <td></td> <td></td> <td></td> <td></td> <td></td> <td></td> <td></td>    |           |        |        |        |              |       |             |
| Monterey         62,049         61,288         32,826         1,840         23,955         2,667           Napa         16,357         19,012         7,824         121         6,744         4,323           Nevada         15,011         9,979         4,947         647         4,018         367           Orange         431,265         (i)         (i)         (i)         (i)         (i)         (i)         (ii)         (i)         (ii)         (ii)         (ii)         (ii)         (ii)         (iii)         (iii)         (iii)         (iii)         (iiii)         (iiiii)         (iiiiiiiiiiiiiiiiiiiiiiiiiiiiiiiiiiii   |           |        |        |        |              |       |             |
| Napa         16,357         19,012         7,824         121         6,744         4,323           Nevada         15,011         9,979         4,947         647         4,018         367           Orange         431,265         (i)         (i)         (i)         (ii)         (ii)         (ii)         (iii)         (iii)         (iii)         (iiii)         (iiiii)         (iiiiiiiiiiiiiiiiiiiiiiiiiiiiiiiiiiii   |           |        |        |        |              | · ·   |             |
| Nevada         15,011         9,979         4,947         647         4,018         367           Orange         431,265         (i)         (i)         (i)         (ii)         (ii)         (ii)         (ii)         (iii)         (iiii)         (iiiii)         (iiiii)         (iiiiiiiiiiiiiiiiiiiiiiiiiiiiiiiiiiii  | •         |        |        |        | •            |       |             |
| Orange         431,265         (i)         (i)         (i)         (i)         (i)         (i)         (i)         (i)         (ii)         (i   |           |        |        |        |              | •     |             |
| Placer         39,201         (i) 11         (i)         (i) 10         (i) 1         (i)           Plumas         2,415         2,354         1,118         143         996         97           Riverside         314,196         278,271         134,986         16,052         113,178         14,055           Sacramento         204,412         181,370         79,531         61,914         29,104         10,821           San Benito         5,186         5,222         2,268         395         2,346         213           San Bernardino         277,770         264,985         86,548         50,847         101,794         25,796           San Diego         472,016         465,123         149,740         77,900         189,302         48,181           San Francisco         131,186         108,017         33,572         8,016         51,094         15,335           San Joaquin         81,147         82,679         37,102         20,314         21,565         3,698           San Luis Obispo         39,420         69,139         26,531         10,750         29,815         2,043           Santa Barbara         72,664         70,885         25,589         9,308         33  |           |        |        |        |              |       |             |
| Plumas         2,415         2,354         1,118         143         996         97           Riverside         314,196         278,271         134,986         16,052         113,178         14,055           Sacramento         204,412         181,370         79,531         61,914         29,104         10,821           San Benito         5,186         5,222         2,268         395         2,346         213           San Bernardino         277,770         264,985         86,548         50,847         101,794         25,796           San Diego         472,016         465,123         149,740         77,900         189,302         48,181           San Francisco         131,186         108,017         33,572         8,016         51,094         15,335           San Joaquin         81,147         82,679         37,102         20,314         21,565         3,698           San Luis Obispo         39,420         69,139         26,531         10,750         29,815         2,043           San Mateo         146,545         151,747         42,091         30,050         68,581         11,025           Santa Clara         220,994         217,143         75,266         10,660  | -         |        |        |        |              |       |             |
| Riverside       314,196       278,271       134,986       16,052       113,178       14,055         Sacramento       204,412       181,370       79,531       61,914       29,104       10,821         San Benito       5,186       5,222       2,268       395       2,346       213         San Bernardino       277,770       264,985       86,548       50,847       101,794       25,796         San Diego       472,016       465,123       149,740       77,900       189,302       48,181         San Francisco       131,186       108,017       33,572       8,016       51,094       15,335         San Joaquin       81,147       82,679       37,102       20,314       21,565       3,698         San Luis Obispo       39,420       69,139       26,531       10,750       29,815       2,043         San Mateo       146,545       151,747       42,091       30,050       68,581       11,025         Santa Barbara       72,664       70,885       25,589       9,308       33,159       2,829         Santa Clara       220,994       217,143       75,266       10,660       97,070       34,147         Santa Cruz       23,207       29   |           |        |        |        |              |       |             |
| Sacramento         204,412         181,370         79,531         61,914         29,104         10,821           San Benito         5,186         5,222         2,268         395         2,346         213           San Bernardino         277,770         264,985         86,548         50,847         101,794         25,796           San Diego         472,016         465,123         149,740         77,900         189,302         48,181           San Francisco         131,186         108,017         33,572         8,016         51,094         15,335           San Joaquin         81,147         82,679         37,102         20,314         21,565         3,698           San Luis Obispo         39,420         69,139         26,531         10,750         29,815         2,043           San Mateo         146,545         151,747         42,091         30,050         68,581         11,025           Santa Barbara         72,664         70,885         25,589         9,308         33,159         2,829           Santa Clara         220,994         217,143         75,266         10,660         97,070         34,147           Santa Cruz         23,207         29,983         11,955 <t< td=""><td></td><td></td><td></td><td></td><td></td><td></td><td></td></t<> |           |        |        |        |              |       |             |
| San Benito         5,186         5,222         2,268         395         2,346         213           San Bernardino         277,770         264,985         86,548         50,847         101,794         25,796           San Diego         472,016         465,123         149,740         77,900         189,302         48,181           San Francisco         131,186         108,017         33,572         8,016         51,094         15,335           San Joaquin         81,147         82,679         37,102         20,314         21,565         3,698           San Luis Obispo         39,420         69,139         26,531         10,750         29,815         2,043           San Mateo         146,545         151,747         42,091         30,050         68,581         11,025           Santa Barbara         72,664         70,885         25,589         9,308         33,159         2,829           Santa Clara         220,994         217,143         75,266         10,660         97,070         34,147           Santa Cruz         23,207         29,983         11,955         4,779         12,288         961  |           |        |        |        |              |       |             |
| San Bernardino         277,770         264,985         86,548         50,847         101,794         25,796           San Diego         472,016         465,123         149,740         77,900         189,302         48,181           San Francisco         131,186         108,017         33,572         8,016         51,094         15,335           San Joaquin         81,147         82,679         37,102         20,314         21,565         3,698           San Luis Obispo         39,420         69,139         26,531         10,750         29,815         2,043           San Mateo         146,545         151,747         42,091         30,050         68,581         11,025           Santa Barbara         72,664         70,885         25,589         9,308         33,159         2,829           Santa Clara         220,994         217,143         75,266         10,660         97,070         34,147           Santa Cruz         23,207         29,983         11,955         4,779         12,288         961   |           |        |        |        |              |       |             |
| San Diego         472,016         465,123         149,740         77,900         189,302         48,181           San Francisco         131,186         108,017         33,572         8,016         51,094         15,335           San Joaquin         81,147         82,679         37,102         20,314         21,565         3,698           San Luis Obispo         39,420         69,139         26,531         10,750         29,815         2,043           San Mateo         146,545         151,747         42,091         30,050         68,581         11,025           Santa Barbara         72,664         70,885         25,589         9,308         33,159         2,829           Santa Clara         220,994         217,143         75,266         10,660         97,070         34,147           Santa Cruz         23,207         29,983         11,955         4,779         12,288         961   |           |        |        |        |              |       |             |
| San Francisco         131,186         108,017         33,572         8,016         51,094         15,335           San Joaquin         81,147         82,679         37,102         20,314         21,565         3,698           San Luis Obispo         39,420         69,139         26,531         10,750         29,815         2,043           San Mateo         146,545         151,747         42,091         30,050         68,581         11,025           Santa Barbara         72,664         70,885         25,589         9,308         33,159         2,829           Santa Clara         220,994         217,143         75,266         10,660         97,070         34,147           Santa Cruz         23,207         29,983         11,955         4,779         12,288         961   |           | •      |        |        |              |       |             |
| San Joaquin         81,147         82,679         37,102         20,314         21,565         3,698           San Luis Obispo         39,420         69,139         26,531         10,750         29,815         2,043           San Mateo         146,545         151,747         42,091         30,050         68,581         11,025           Santa Barbara         72,664         70,885         25,589         9,308         33,159         2,829           Santa Clara         220,994         217,143         75,266         10,660         97,070         34,147           Santa Cruz         23,207         29,983         11,955         4,779         12,288         961  | •         |        |        |        |              |       |             |
| San Luis Obispo         39,420         69,139         26,531         10,750         29,815         2,043           San Mateo         146,545         151,747         42,091         30,050         68,581         11,025           Santa Barbara         72,664         70,885         25,589         9,308         33,159         2,829           Santa Clara         220,994         217,143         75,266         10,660         97,070         34,147           Santa Cruz         23,207         29,983         11,955         4,779         12,288         961   |           |        | •      |        |              |       |             |
| San Mateo       146,545       151,747       42,091       30,050       68,581       11,025         Santa Barbara       72,664       70,885       25,589       9,308       33,159       2,829         Santa Clara       220,994       217,143       75,266       10,660       97,070       34,147         Santa Cruz       23,207       29,983       11,955       4,779       12,288       961  | ·         |        |        |        |              |       |             |
| Santa Barbara     72,664     70,885     25,589     9,308     33,159     2,829       Santa Clara     220,994     217,143     75,266     10,660     97,070     34,147       Santa Cruz     23,207     29,983     11,955     4,779     12,288     961  |           |        |        |        |              |       | 2,043       |
| Santa Clara         220,994         217,143         75,266         10,660         97,070         34,147           Santa Cruz         23,207         29,983         11,955         4,779         12,288         961  |           |        |        |        |              | •     |             |
| Santa Cruz 23,207 29,983 11,955 4,779 12,288 961  |           |        |        |        |              |       |             |
|   |           |        |        |        |              |       | 34,147      |
| Shasta 25,778 26,169 12,286 7,192 5,494 1,197   |           |        |        |        |              |       |             |
|   | Shasta    | 25,778 | 26,169 | 12,286 | 7,192        | 5,494 | 1,197       |

|            |                                |                              | E                                 | Before Trial                  |                     | After Trial |
|------------|--------------------------------|------------------------------|-----------------------------------|-------------------------------|---------------------|-------------|
| COUNTY     | Total<br>Filings<br><i>(A)</i> | Total<br>Dispositions<br>(B) | Bail<br>Forfeitures<br><i>(C)</i> | Guilty<br>Pleas<br><i>(D)</i> | Other<br><i>(E)</i> | By Court    |
| STATEWIDE  | 5,865,066                      | 5,362,749                    | 1,995,831                         | 887,286                       | 2,096,237           | 383,395     |
| Sierra     | 564                            | 580                          | 345                               | 7                             | 202                 | 26          |
| Siskiyou   | 18,250                         | 19,906                       | 15,217                            | 1,594                         | 2,069               | 1,026       |
| Solano     | 52,383                         | 56,529                       | 34,210                            | 10,465                        | 7,398               | 4,456       |
| Sonoma     | 76,363                         | 76,361                       | 34,894                            | 6,272                         | 33,166              | 2,029       |
| Stanislaus | 60,236                         | 58,279                       | 18,268                            | 15,656                        | 20,818              | 3,537       |
| Sutter     | 12,096                         | 11,761                       | 3,710                             | 2,092                         | 4,800               | 1,159       |
| Tehama     | 13,059                         | 10,029                       | 4,459                             | 6                             | 5,079               | 485         |
| Trinity    | 2,709                          | 2,667                        | 1,382                             | 148                           | 1,065               | 72          |
| Tulare     | 62,482                         | 66,221                       | 25,450                            | 4,374                         | 23,407              | 12,990      |
| Tuolumne   | 5,402                          | 5,578                        | 1,834                             | 487                           | 2,291               | 966         |
| Ventura    | 132,201                        | 123,255                      | 56,635                            | 9,269                         | 53,526              | 3,825       |
| Yolo       | 26,427                         | 21,674                       | 6,211                             | 3,199                         | 10,346              | 1,918       |
| Yuba       | 10,146                         | 10,328                       | 3,038                             | 3,045                         | 3,532               | 713         |

(C)–(F) The total of the manner of disposition categories may not add to (B) because not all courts were able to submit complete data for all manner of disposition data elements.

(E) Other Before Trial includes transfers, dismissal, and dismissals after diversion.

#### Notes:

(i) Incomplete data; reports were submitted for less than a full year.

# Criminal Case Processing Time, by County Fiscal Year 2010–11

|                 | Felonies<br>Disposed of in<br>Less Than | Felonies Disposed of in Less Than _ Days |       |          | Misdemeanors Disposed of in Less Than _ Days |           |      |  |
|-----------------|---|--|-------|----------|--|-----------|------|--|
| COUNTY          | 12 Months                               | 30                                       | 45    | 90       | 30   | 90        | 120  |  |
|                 | (A)                                     | (B)                                      | (C)   | (D)      | (E)  | (F)       | (G)  |  |
| STATEWIDE       | 87%                                     | 46%                                      | 56%   | 72%      | 63%  | 79%       | 83%  |  |
| Alameda         | 83%                                     | 43%                                      | 50%   | 68%      | 66%  | 79%       | 82%  |  |
| Alpine          | _                                       | _  | _     | _        | _  | _         | _    |  |
| Amador          | _                                       | _  | _     | _        | _  | _         | _    |  |
| Butte           | 92%                                     | 51%                                      | 64%   | 84%      | 34%  | 58%       | 65%  |  |
| Calaveras       | 92%                                     | 60%                                      | 67%   | 86%      | 55%  | 79%       | 83%  |  |
| Colusa          | 93%                                     | 31%                                      | 46%   | 76%      | 56%  | 85%       | 90%  |  |
| Contra Costa    | 76%                                     | 14%                                      | 24%   | 47%      | 74%  | 87%       | 90%  |  |
| Del Norte       | _                                       | _  | _     | _        | _  | _         | _    |  |
| El Dorado       | 73%                                     | 20%                                      | 29%   | 45%      | 27%  | 40%       | 44%  |  |
| Fresno          | _                                       | _  | _     | _        | _  | _         | _    |  |
| Glenn           | 94%                                     | 19%                                      | 25%   | 42%      | 47%  | 75%       | 79%  |  |
| Humboldt        | 99%                                     | 33%                                      | 53%   | 76%      | 36%  | 67%       | 73%  |  |
| Imperial        | _                                       | _  | _     | _        | _  | _         | _    |  |
| Inyo            | 90%                                     | 25%                                      | 38%   | 61%      | 20%  | 50%       | 60%  |  |
| Kern            | 87%                                     | 42%                                      | 62%   | 83%      | 78%  | 90%       | 93%  |  |
| Kings           | 87%                                     | 45%                                      | 60%   | 78%      | 47%  | 74%       | 81%  |  |
| Lake            | 86%                                     | 32%                                      | 46%   | 68%      | 16%  | 55%       | 65%  |  |
| Lassen          | 91%                                     | 47%                                      | 53%   | 74%      | 28%  | 50%       | 57%  |  |
| Los Angeles     | J 1 70                                  | 55%                                      | 65%   | 78%      | 70%  | 84%       | 88%  |  |
| Madera          | 86%                                     | 18%                                      | 32%   | 56%      | 19%  | 65%       | 72%  |  |
| Marin           | 88%                                     | 36%                                      | 46%   | 72%      | 39%  | 64%       | 72%  |  |
| Mariposa        | 00 /0                                   | 30 /6                                    | 40 /0 | 1270     | 3970   | 04 /0     | 7070 |  |
| Mendocino       | _                                       | _  | _     | _        | _  | _         | _    |  |
|                 | _                                       | _  | _     | _        | _  | _         | _    |  |
| Merced          | 0.40/                                   |  | 220/  | <u> </u> | 240/   | 740/      | 700/ |  |
| Modoc           | 84%                                     | 23%                                      | 32%   | 62%      | 31%  | 74%       | 78%  |  |
| Mono            | 83%                                     | 38%                                      | 43%   | 57%      | 35%  | 51%       | 55%  |  |
| Monterey        | 87%                                     | 28%                                      | 43%   | 69%      | 56%  | 80%       | 84%  |  |
| Napa            | 90%                                     | 46%                                      | 61%   | 79%      | 52%  | 77%       | 81%  |  |
| Nevada          | 87%                                     | 28%                                      | 37%   | 65%      | 44%  | 53%       | 70%  |  |
| Orange          | _                                       | _  | _     | _        | _  | _         | _    |  |
| Placer          |   | _  | -     |          |  | —<br>700/ | _    |  |
| Plumas          | 97%                                     | 21%                                      | 31%   | 59%      | 56%  | 79%       | 83%  |  |
| Riverside       | 88%                                     | 56%                                      | 63%   | 78%      | 63%  | 74%       | 78%  |  |
| Sacramento      | 96%                                     | 97%                                      | 97%   | 97%      | _  | _         | _    |  |
| San Benito      | 91%                                     | 14%                                      | 28%   | 65%      | 26%  | 70%       | 80%  |  |
| San Bernardino  | 69%                                     | 14%                                      | 21%   | 39%      | 40%  | 52%       | 55%  |  |
| San Diego       | _                                       | 62%                                      | 73%   | 91%      | 72%  | 88%       | 92%  |  |
| San Francisco   | 79%                                     | 34%                                      | 48%   | 70%      | 38%  | 66%       | 74%  |  |
| San Joaquin     | 96%                                     | 52%                                      | 60%   | 74%      | 79%  | 87%       | 90%  |  |
| San Luis Obispo | 92%                                     | 53%                                      | 63%   | 80%      | 68%  | 89%       | 94%  |  |
| San Mateo       | 88%                                     | 41%                                      | 49%   | 71%      | 30%  | 69%       | 78%  |  |
| Santa Barbara   | 79%                                     | 33%                                      | 42%   | 66%      | 88%  | 95%       | 97%  |  |
| Santa Clara     | 59%                                     | 19%                                      | 25%   | 47%      | 62%  | 80%       | 85%  |  |
| Santa Cruz      |   | 48%                                      | 58%   | 75%      | 59%  | 72%       | 76%  |  |
| Shasta          | 91%                                     | 60%                                      | 71%   | 87%      | 38%  | 72%       | 80%  |  |

|            | Felonies<br>Disposed of in<br>Less Than |               | onies Dispose<br>Less Than _ D |               | Misdemeanors Disposed of in Less Than _ Days |                  |                   |  |
|------------|---|---------------|--------------------------------|---------------|--|------------------|-------------------|--|
| COUNTY     | 12 Months<br><i>(A)</i>                 | <b>30</b> (B) | <b>45</b><br>(C)               | <b>90</b> (D) | 30<br>(E)                                    | <b>90</b><br>(F) | <b>120</b><br>(G) |  |
| STATEWIDE  | 87%                                     | 46%           | 56%                            | 72%           | 63%  | 79%              | 83%               |  |
| Sierra     | _                                       | _             | _                              | _             | _  | _                | _                 |  |
| Siskiyou   | 78%                                     | 38%           | 46%                            | 67%           | 23%  | 52%              | 62%               |  |
| Solano     | _                                       | _             | _                              | _             | _  | _                | _                 |  |
| Sonoma     | 68%                                     | 39%           | 50%                            | 72%           | 49%  | 77%              | 85%               |  |
| Stanislaus | 87%                                     | 49%           | 58%                            | 71%           | 61%  | 78%              | 83%               |  |
| Sutter     | 91%                                     | 45%           | 62%                            | 83%           | 44%  | 79%              | 86%               |  |
| Tehama     | 92%                                     | 39%           | 53%                            | 85%           | 78%  | 93%              | 95%               |  |
| Trinity    | 95%                                     | 13%           | 23%                            | 49%           | 24%  | 48%              | 55%               |  |
| Tulare     | 95%                                     | 44%           | 58%                            | 79%           | 66%  | 83%              | 86%               |  |
| Tuolumne   | 86%                                     | 36%           | 46%                            | 62%           | 53%  | 87%              | 92%               |  |
| Ventura    | 80%                                     | 39%           | 50%                            | 70%           | 66%  | 84%              | 89%               |  |
| Yolo       | 81%                                     | 32%           | 44%                            | 67%           | 39%  | 65%              | 73%               |  |
| Yuba       | 78%                                     | 32%           | 47%                            | 72%           | 19%  | 55%              | 68%               |  |

(A) This column consists only of cases in which defendants were held to answer or were certified on guilty pleas. Processing time is based on time from first appearance in limited-jurisdiction court to final disposition in unlimited-jurisdiction court.

(B)–(D) Based on the time from filing of the initial complaint to certified plea, bindover, or dismissal at or before preliminary hearing.

## Note:

The court did not submit a report in this category.

# Family and Juvenile Filings, by County and Case Type Fiscal Year 2010–11

|                 | Family Law |         |           | Delinquenc | у        |            | Dependency |          |            |
|-----------------|------------|---------|-----------|------------|----------|------------|------------|----------|------------|
| COUNTY          | Total      | Marital | Petitions | Total      | Original | Subsequent | Total      | Original | Subsequent |
|                 | (A)        | (B)     | (C)       | (D)        | (E)      | (F)        | (G)        | (H)      | (1)        |
| STATEWIDE       | 446,927    | 154,279 | 292,648   | 73,231     | 47,982   | 25,249     | 39,003     | 33,372   | 5,631      |
| Alameda         | 12,596     | 5,273   | 7,323     | 1,920      | 1,409    | 511        | 594        | 585      | 9          |
| Alpine          | 18         | 10      | 8         | 4          | 4        | 0          | 0          | 0        | 0          |
| Amador          | 471        | 171     | 300       | 56         | 43       | 13         | 37         | 37       | 0          |
| Butte           | 3,193      | 1,102   | 2,091     | 570        | 320      | 250        | 407        | 361      | 46         |
| Calaveras       | 597        | 219     | 378       | 116        | 104      | 12         | 67         | 65       | 2          |
| Colusa          | 192        | 69      | 123       | 101        | 34       | 67         | 37         | 37       | 0          |
| Contra Costa    | 9,779      | 3,928   | 5,851     | 1,414      | 1,160    | 254        | 858        | 701      | 157        |
| Del Norte       | 594        | 182     | 412       | 248        | 58       | 190        | 88         | 82       | 6          |
| El Dorado       | 2,101      | 842     | 1,259     | 806        | 261      | 545        | 219        | 160      | 59         |
| Fresno          | 12,659     | 3,929   | 8,730     | 2,881      | 1,727    | 1,154      | 801        | 688      | 113        |
| Glenn           | 501        | 140     | 361       | 39         | 27       | 12         | 55         | 48       | 7          |
| Humboldt        | 1,865      | 548     | 1,317     | 175        | 101      | 74         | 171        | 155      | 16         |
| Imperial        | 4,245      | 718     | 3,527     | 563        | 291      | 272        | 191        | 129      | 62         |
| Inyo            | 261        | 98      | 163       | 124        | 54       | 70         | 24         | 22       | 2          |
| Kern            | 13,546     | 3,559   | 9,987     | 2,474      | 1,484    | 990        | 899        | 860      | 39         |
| Kings           | 2,450      | 704     | 1,746     | 315        | 215      | 100        | 153        | 153      | 0          |
| Lake            | 1,024      | 332     | 692       | 91         | 65       | 26         | 75         | 73       | 2          |
| Lassen          | 550        | 194     | 356       | 93         | 76       | 17         | 47         | 43       | 4          |
| Los Angeles     | 113,844    | 37,761  | 76,083    | 18,155     | 10,907   | 7,248      | 16,193     | 12,529   | 3,664      |
| Madera          | 2,766      | 571     | 2,195     | 346        | 185      | 161        | 125        | 123      | 2          |
| Marin           | 2,074      | 1,039   | 1,035     | 531        | 236      | 295        | 57         | 57       | 0          |
| Mariposa        | 248        | 68      | 180       | 49         | 44       | 5          | 18         | 15       | 3          |
| Mendocino       | 1,717      | 478     | 1,239     | 244        | 141      | 103        | 123        | 121      | 2          |
| Merced          | 4,027      | 1,103   | 2,924     | 1,032      | 700      | 332        | 366        | 339      | 27         |
| Modoc           | 233        | 63      | 170       | 13         | 12       | 1          | 7          | 7        | 0          |
| Mono            | 102        | 45      | 57        | 43         | 43       | 0          | 7          | 5        | 2          |
| Monterey        | 3,973      | 1,333   | 2,640     | 1,330      | 718      | 612        | 94         | 88       | 6          |
| Napa            | 1,572      | 641     | 931       | 349        | 234      | 115        | 87         | 86       | 1          |
| Nevada          | 1,039      | 446     | 593       | 272        | 208      | 64         | 70         | 70       | 0          |
| Orange          | 28,981     | 11,820  | 17,161    | 6,109      | 4,215    | 1,894      | 1,711      | 1,707    | 4          |
| Placer          | 4,503      | 1,651   | 2,852     | 529        | 431      | 98         | 449        | 397      | 52         |
| Plumas          | 313        | 113     | 200       | 31         | 24       | 7          | 31         | 30       | 1          |
| Riverside       | 29,994     | 10,024  | 19,970    | 4,357      | 2,241    | 2,116      | 3,261      | 3,223    | 38         |
| Sacramento      | 26,154     | 5,842   | 20,312    | 2,455      | 1,498    | 957        | 980        | 976      | 4          |
| San Benito      | 664        | 234     | 430       | 78         | 53       | 25         | 68         | 65       | 3          |
| San Bernardino  | 36,715     | 9,882   | 26,833    | 4,282      | 3,404    | 878        | 2,633      | 2,534    | 99         |
| San Diego       | 37,009     | 14,968  | 22,041    | 4,195      | 4,195    | 0          | 1,674      | 1,661    | 13         |
| San Francisco   | 5,988      | 2,978   | 3,010     | 967        | 632      | 335        | 817        | 473      | 344        |
| San Joaquin     | 8,974      | 2,692   | 6,282     | 968        | 537      | 431        | 509        | 492      | 17         |
| San Luis Obispo | 2,498      | 1,168   | 1,330     | 397        | 305      | 92         | 239        | 203      | 36         |
| San Mateo       | 5,503      | 2,614   | 2,889     | 2,548      | 1,032    | 1,516      | 703        | 172      | 531        |
| Santa Barbara   | 3,550      | 1,445   | 2,105     | 1,502      | 879      | 623        | 330        | 325      | 5          |
| Santa Clara     | 12,114     | 6,338   | 5,776     | 1,832      | 1,390    | 442        | 422        | 422      | 0          |
| Santa Cruz      | 2,437      | 1,000   | 1,437     | 574        | 436      | 138        | 294        | 224      | 70         |
| Shasta          | 3,146      | 1,109   | 2,037     | 601        | 232      | 369        | 300        | 264      | 36         |
|                 |            |         |           |            |          |            |            |          |            |

|            | Family Law |         |           |        | Delinquency |            |        | Dependency |            |  |
|------------|------------|---------|-----------|--------|-------------|------------|--------|------------|------------|--|
| COUNTY     | Total      | Marital | Petitions | Total  | Original    | Subsequent | Total  | Original   | Subsequent |  |
|            | (A)        | (B)     | (C)       | (D)    | (E)         | (F)        | (G)    | (H)        | (1)        |  |
| STATEWIDE  | 446,927    | 154,279 | 292,648   | 73,231 | 47,982      | 25,249     | 39,003 | 33,372     | 5,631      |  |
| Sierra     | 51         | 15      | 36        | 5      | 5           | 0          | 14     | 14         | 0          |  |
| Siskiyou   | 720        | 177     | 543       | 91     | 91          | 0          | 49     | 46         | 3          |  |
| Solano     | 6,247      | 2,018   | 4,229     | 810    | 610         | 200        | 257    | 257        | 0          |  |
| Sonoma     | 4,472      | 2,177   | 2,295     | 873    | 673         | 200        | 301    | 295        | 6          |  |
| Stanislaus | 8,791      | 2,699   | 6,092     | 783    | 590         | 193        | 393    | 393        | 0          |  |
| Sutter     | 1,423      | 506     | 917       | 136    | 108         | 28         | 107    | 105        | 2          |  |
| Tehama     | 1,092      | 338     | 754       | 120    | 113         | 7          | 143    | 143        | 0          |  |
| Trinity    | 342        | 97      | 245       | 57     | 28          | 29         | 40     | 34         | 6          |  |
| Tulare     | 5,320      | 1,926   | 3,394     | 926    | 492         | 434        | 479    | 464        | 15         |  |
| Tuolumne   | 802        | 264     | 538       | 94     | 69          | 25         | 183    | 70         | 113        |  |
| Ventura    | 7,434      | 3,502   | 3,932     | 3,073  | 2,388       | 685        | 549    | 549        | 0          |  |
| Yolo       | 2,012      | 688     | 1,324     | 356    | 356         | 0          | 130    | 130        | 0          |  |
| Yuba       | 1,441      | 428     | 1,013     | 128    | 94          | 34         | 67     | 65         | 2          |  |

(B) Includes dissolution, legal separation, and nullity.

(C) Includes Department of Child Support Services (DCSS), domestic violence prevention, and other miscellaneous family law petitions.

### Notes:

(i) Incomplete data; reports were submitted for less than a full year.

|                        | Family Law     |                |                | Delinquenc | у             |               | Dependency   |               |            |
|------------------------|----------------|----------------|----------------|------------|---------------|---------------|--------------|---------------|------------|
| COUNTY                 | Total          | Marital        | Petitions      | Total (D)  | Original      | Subsequent    | Total<br>(G) | Ū             | Subsequent |
| STATEWIDE              | (A)<br>411,254 | (B)<br>150,740 | (C)<br>260,514 | 63,926     | (E)<br>40,294 | (F)<br>23,632 | 33,003       | (H)<br>30,905 | 2,098      |
|                        |                |                |                |            |               |               |              |               |            |
| Alameda                | 10,741         | 4,307          | 6,434          | 2,237      | 1,661         | 576           | 844          | 838           | 6          |
| Alpine                 | 0              | 0              | 0              | 1          | 1             | 0             | 0            | 0             | 0          |
| Amador                 | 405            | 201            | 204            | 68         | 42            | 26            | 15           | 15            | 0          |
| Butte                  | 2,788          | 929            | 1,859          | 518        | 254           | 264           | 390          | 345           | 45         |
| Caluac                 | 573<br>165     | 216            | 357<br>95      | 101<br>86  | 86<br>36      | 15<br>50      | 72<br>29     | 70<br>29      | 2          |
| Colusa                 |                | 70<br>401      | 95<br>2,486    |            |               |               |              |               | 0          |
| Contra Costa           | 2,887          |                | *              | (i) 0      | (i)           | (i)           | (i) 0        | (i)           | (i)        |
| Del Norte<br>El Dorado | 524            | 155            | 369            | 342        | 147           | 195           | 85           | 84            | 1          |
|                        | 2,236          | 985            | 1,251          | 556        | 130           | 426           | 186<br>41    | 143           | 43<br>7    |
| Fresno                 | 18,032         | 4,157          | 13,875         | 3,068      | 1,892         | 1,176         |              | 34            |            |
| Glenn                  | 507            | 145            | 362            | 93         | 26            | 67            | 61           | 49            | 12         |
| Humboldt               | 1,328          | 461            | 867            | 170        | 106           | 64            | 165          | 152           | 13         |
| Imperial               | 4,520          | 682            | 3,838          | 257        | 156           | 101           | 127          | 75            | 52         |
| Inyo                   | 236            | 103            | 133            | 131        | 73            | 58            | 40           | 39            | 1          |
| Kern                   | 13,000         | 3,460          | 9,540          | 2,326      | 1,462         | 864           | 1,789        | 1,712         | 77         |
| Kings                  | 425            | 66             | 359            | 245        | 174           | 71            | 2            | 2             | 0          |
| Lake                   | 747            | 292            | 455            | 37         | 25            | 12            | 37           | 34            | 3          |
| Lassen                 | 514            | 183            | 331            | 107        | 83            | 24            | 54           | 51            | 3          |
| Los Angeles            | 124,616        | 46,258         | 78,358         | 12,455     | 6,746         | 5,709         | 12,371       | 11,355        | 1,016      |
| Madera                 | 1,767          | 461            | 1,306          | 358        | 199           | 159           | 183          | 167           | 16         |
| Marin                  | 2,097          | 1,044          | 1,053          | 449        | 212           | 237           | 43           | 43            | 0          |
| Mariposa               | 55             | 28             | 27             | 88         | 81            | 7             | 55           | 28            | 27         |
| Mendocino              | 2,029          | 681            | 1,348          | 214        | 114           | 100           | 108          | 106           | 2          |
| Merced                 | 1,449          | 816            | 633            | 779        | 442           | 337           | 401          | 388           | 13         |
| Modoc                  | 197            | 59             | 138            | 13         | 12            | 1             | 6            | 6             | 0          |
| Mono                   | 55             | 38             | 17             | 58         | 55            | 3             | 9            | 8             | 1          |
| Monterey               | 3,431          | 1,199          | 2,232          | 1,436      | 810           | 626           | 55           | 50            | 5          |
| Napa                   | 1,457          | 641            | 816            | 349        | 228           | 121           | 83           | 82            | 1          |
| Nevada                 | 727            | 388            | 339            | 208        | 165           | 43            | 49           | 49            | 0          |
| Orange                 | (i) 10,522     | 10,522         | 0              | 6,242      | 3,666         | 2,576         | 1,202        | 1,129         | 73         |
| Placer                 | 3,367          | 1,365          | 2,002          | 578        | 463           | 115           | 449          | 389           | 60         |
| Plumas                 | 296            | 94             | 202            | 41         | 35            | 6             | 37           | 36            | 1          |
| Riverside              | 28,883         | 9,553          | 19,330         | 3,132      | 2,259         | 873           | 3,194        | 3,181         | 13         |
| Sacramento             | 22,886         | 5,863          | 17,023         | 2,898      | 1,812         | 1,086         | 1,413        | 1,151         | 262        |
| San Benito             | 432            | 198            | 234            | 99         | 62            | 37            | 60           | 58            | 2          |
| San Bernardino         | 37,188         | 8,042          | 29,146         | 4,552      | 3,646         | 906           | 2,413        | 2,328         | 85         |
| San Diego              | 36,387         | 16,299         | 20,088         | 3,461      | 3,461         | 0             | 1,768        | 1,759         | 9          |
| San Francisco          | 5,056          | 2,711          | 2,345          | 902        | 423           | 479           | 561          | 561           | 0          |
| San Joaquin            | 8,226          | 2,106          | 6,120          | 929        | 484           | 445           | 475          | 473           | 2          |
| San Luis Obispo        | 2,000          | 894            | 1,106          | 726        | 529           | 197           | 218          | 187           | 31         |
| San Mateo              | 3,645          | 2,119          | 1,526          | 2,723      | 957           | 1,766         | 138          | 131           | 7          |
| Santa Barbara          | 3,134          | 1,221          | 1,913          | 1,390      | 809           | 581           | 310          | 306           | 4          |
| Santa Clara            | 11,150         | 5,306          | 5,844          | 1,962      | 1,516         | 446           | 475          | 475           | 0          |
| Santa Cruz             | 1,983          | 1,060          | 923            | 632        | 299           | 333           | 275          | 246           | 29         |
| Shasta                 | 2,564          | 1,014          | 1,550          | 452        | 137           | 315           | 247          | 244           | 3          |

|            | F            | amily Law      |               |           | Delinquenc      | у              |              | Dependend       | у              |
|------------|--------------|----------------|---------------|-----------|-----------------|----------------|--------------|-----------------|----------------|
| COUNTY     | Total<br>(A) | Marital<br>(B) | Petitions (C) | Total (D) | Original<br>(E) | Subsequent (F) | Total<br>(G) | Original<br>(H) | Subsequent (I) |
| STATEWIDE  | 411,254      | 150,740        | 260,514       | 63,926    | 40,294          | 23,632         | 33,003       | 30,905          | 2,098          |
| Sierra     | (i)          | (i)            | (i)           | (i)       | (i)             | (i)            | (i)          | (i)             | (i)            |
| Siskiyou   | 706          | 166            | 540           | 98        | 98              | 0              | 53           | 53              | 0              |
| Solano     | 4,821        | 1,909          | 2,912         | 1,289     | 602             | 687            | 280          | 257             | 23             |
| Sonoma     | 4,259        | 1,991          | 2,268         | 1,108     | 888             | 220            | 280          | 279             | 1              |
| Stanislaus | 7,696        | 2,484          | 5,212         | 674       | 499             | 175            | 327          | 327             | 0              |
| Sutter     | 1,504        | 478            | 1,026         | 113       | 92              | 21             | 128          | 125             | 3              |
| Tehama     | 715          | 294            | 421           | 48        | 47              | 1              | 117          | 117             | 0              |
| Trinity    | 232          | 48             | 184           | 48        | 31              | 17             | 18           | 18              | 0              |
| Tulare     | 4,609        | 1,789          | 2,820         | 1,065     | 593             | 472            | 416          | 390             | 26             |
| Tuolumne   | 916          | 262            | 654           | 88        | 66              | 22             | 190          | 75              | 115            |
| Ventura    | 7,376        | 3,462          | 3,914         | 1,517     | 1,021           | 496            | 502          | 502             | 0              |
| Yolo       | 1,779        | 647            | 1,132         | 285       | 285             | 0              | 101          | 101             | 0              |
| Yuba       | 1,414        | 417            | 997           | 124       | 96              | 28             | 56           | 53              | 3              |

(B) Includes dissolution, legal separation, and nullity.

(C) Includes Department of Child Support Services (DCSS), domestic violence prevention, and other miscellaneous family law petitions.

#### Notes:

(i) Incomplete data; reports were submitted for less than a full year.

|                 |         | _            | Before T      | rial         | After Trial |
|-----------------|---------|--------------|---------------|--------------|-------------|
|                 |         |              | Dismissal for |              |             |
|                 | Total   | Total        | Delay in      | Other        |             |
| COUNTY          | Filings | Dispositions | Prosecution   | Before Trial |             |
|                 | (A)     | (B)          | (C)           | (D)          | (E)         |
| STATEWIDE       | 154,279 | 150,740      | 4,434         | 145,028      | 1,281       |
| Alameda         | 5,273   | 4,307        | 1             | 4,137        | 169         |
| Alpine          | 10      | 0            | 0             | 0            | 0           |
| Amador          | 171     | 201          | 11            | 190          | 0           |
| Butte           | 1,102   | 929          | 0             | 929          | 0           |
| Calaveras       | 219     | 216          | 6             | 204          | 6           |
| Colusa          | 69      | 70           | 2             | 64           | 4           |
| Contra Costa    | 3,928   | 401          | 2             | 393          | 6           |
| Del Norte       | 182     | 155          | 9             | 146          | 0           |
| El Dorado       | 842     | 985          | 110           | 872          | 3           |
| Fresno          | 3,929   | 4,157        | 332           | 3,825        | 0           |
| Glenn           | 140     | 145          | 0             | 145          | 0           |
| Humboldt        | 548     | 461          | 2             | 455          | 4           |
| Imperial        | 718     | 682          | 8             | 674          | 0           |
| Inyo            | 98      | 103          | 0             | 103          | 0           |
| Kern            | 3,559   | 3,460        | 289           | 3,171        | 0           |
| Kings           | 704     | 66           | 0             | 66           | 0           |
| Lake            | 332     | 292          | 1             | 287          | 4           |
| Lassen          | 194     | 183          | 1             | 182          | 0           |
| Los Angeles     | 37,761  | 46,258       | 1,396         | 44,862       | 0           |
| Madera          | 571     | 461          | 0             | 447          | 14          |
| Marin           | 1,039   | 1,044        | 11            | 1,033        | 0           |
| Mariposa        | 68      | 28           | 0             | 28           | 0           |
| Mendocino       | 478     | 681          | 251           | 430          | 0           |
| Merced          | 1,103   | 816          | 0             | 816          | 0           |
| Modoc           | 63      | 59           | 3             | 52           | 4           |
| Mono            | 45      | 38           | 0             | 41           | 0           |
| Monterey        | 1,333   | 1,199        | 0             | 1,194        | 5           |
| Napa            | 641     | 641          | 14            | 600          | 27          |
| Nevada          | 446     | 388          | 0             | 388          | 0           |
| Orange          | 11,820  | 10,522       | 0             | 10,522       |             |
| Placer          | 1,651   | 1,365        | 4             | 1,361        | 0           |
| Plumas          | 113     | 94           | 6             | 84           | 4           |
| Riverside       | 10,024  | 9,553        | 119           | 9,390        | 44          |
| Sacramento      | 5,842   | 5,863        | 150           | 5,713        | 0           |
| San Benito      | 234     | 198          | 0             | 198          | 0           |
| San Bernardino  | 9,882   | 8,042        | 128           | 7,860        | 54          |
| San Diego       | 14,968  | 16,299       | 738           | 15,561       | 0           |
| San Francisco   | 2,978   | 2,711        | 1             | 2,710        | 0           |
| San Juia Obiena | 2,692   | 2,106        | 0             | 1,841        | 265         |
| San Luis Obispo | 1,168   | 894          | 0             | 821          | 73          |
| San Mateo       | 2,614   | 2,119        | 0             | 2,119        | 0           |
| Santa Barbara   | 1,445   | 1,221        | 0             | 1,168        | 53          |
| Santa Clara     | 6,338   | 5,306        | 0             | 5,304        | 2           |
| Santa Cruz      | 1,000   | 1,060        | 1             | 1,059        | 0           |
| Shasta          | 1,109   | 1,014        | 0             | 898          | 116         |

|            |                                |                              | Before Tr                                       | rial                                |             |
|------------|--------------------------------|------------------------------|---|-------------------------------------|-------------|
| COUNTY     | Total<br>Filings<br><i>(A)</i> | Total<br>Dispositions<br>(B) | Dismissal for<br>Delay in<br>Prosecution<br>(C) | Other<br>Before Trial<br><i>(D)</i> | After Trial |
| STATEWIDE  | 154,279                        | 150,740                      | 4,434   | 145,028                             | 1,281       |
| Sierra     | 15                             | (i)                          | (i)   | (i)                                 | (i)         |
| Siskiyou   | 177                            | 166                          | 0   | 159                                 | 7           |
| Solano     | 2,018                          | 1,909                        | 3   | 1,906                               | 0           |
| Sonoma     | 2,177                          | 1,991                        | 16  | 1,975                               | 0           |
| Stanislaus | 2,699                          | 2,484                        | 629   | 1,686                               | 169         |
| Sutter     | 506                            | 478                          | 31  | 370                                 | 77          |
| Tehama     | 338                            | 294                          | 0   | 282                                 | 12          |
| Trinity    | 97                             | 48                           | 0   | 48                                  | 0           |
| Tulare     | 1,926                          | 1,789                        | 41  | 1,745                               | 3           |
| Tuolumne   | 264                            | 262                          | 36  | 185                                 | 41          |
| Ventura    | 3,502                          | 3,462                        | 38  | 3,419                               | 5           |
| Yolo       | 688                            | 647                          | 6   | 605                                 | 36          |
| Yuba       | 428                            | 417                          | 38  | 305                                 | 74          |

(C)–(E) The total of the manner of disposition categories may not add up to (B) because not all courts were able to submit complete data for all manner of disposition data elements.

(D) Includes before- and after-hearing dismissals, transfers, and judgments.

#### Notes:

(i) Incomplete data; reports were submitted for less than a full year.

|                 |         |              |               | Before Trial |         |             |
|-----------------|---------|--------------|---------------|--------------|---------|-------------|
|                 |         |              | Dismissal for |              |         |             |
|                 | Total   | Total        | Delay in      | Other Before | After   |             |
| COUNTY          | Filings | Dispositions | Prosecution   | Hearing      | Hearing | After Trial |
|                 | (A)     | (B)          | (C)           | (D)          | (E)     | (F)         |
| STATEWIDE       | 292,648 | 260,514      | 20,000        | 153,973      | 85,753  | 788         |
| Alameda         | 7,323   | 6,434        | 933           | 4,179        | 1,315   | 7           |
| Alpine          | 8       | 0            | 0             | 0            | 0       | 0           |
| Amador          | 300     | 204          | 0             | 187          | 17      | 0           |
| Butte           | 2,091   | 1,859        | 0             | 1,142        | 717     | 0           |
| Calaveras       | 378     | 357          | 15            | 216          | 101     | 25          |
| Colusa          | 123     | 95           | 4             | 65           | 26      | 0           |
| Contra Costa    | 5,851   | 2,486        | 411           | 307          | 1,768   | 0           |
| Del Norte       | 412     | 369          | 167           | 189          | 13      | 0           |
| El Dorado       | 1,259   | 1,251        | 31            | 572          | 584     | 64          |
| Fresno          | 8,730   | 13,875       | 1,352         | 12,522       | 1       | 0           |
| Glenn           | 361     | 362          | 0             | 211          | 151     | 0           |
| Humboldt        | 1,317   | 867          | 87            | 530          | 249     | 1           |
| Imperial        | 3,527   | 3,838        | 22            | 3,793        | 23      | 0           |
| Inyo            | 163     | 133          | 0             | 112          | 20      | 1           |
| Kern            | 9,987   | 9,540        | 2,508         | 4,729        | 2,303   | 0           |
| Kings           | 1,746   | 359          | 0             | 320          | 39      | 0           |
| Lake            | 692     | 455          | 70            | 268          | 105     | 12          |
| Lassen          | 356     | 331          | 1             | 318          | 12      | 0           |
| Los Angeles     | 76,083  | 78,358       | 8,722         | 34,233       | 35,403  | 0           |
| Madera          | 2,195   | 1,306        | 95            | 355          | 835     | 21          |
| Marin           | 1,035   | 1,053        | 14            | 734          | 305     | 0           |
| Mariposa        | 180     | 27           | 0             | 17           | 10      | 0           |
| Mendocino       | 1,239   | 1,348        | 206           | 1,040        | 102     | 0           |
| Merced          | 2,924   | 633          | 0             | 632          | 1       | 0           |
| Modoc           | 170     | 138          | 10            | 70           | 50      | 8           |
| Mono            | 57      | 17           | 0             | 17           | 0       | 0           |
| Monterey        | 2,640   | 2,232        | 17            | 1,496        | 706     | 13          |
| Napa            | 931     | 816          | 89            | 495          | 217     | 15          |
| Nevada          | 593     | 339          | 3             | 249          | 87      | 0           |
| Orange          | 17,161  | (i) 0        | (i)           | (i)          | (i)     | (i)         |
| Placer          | 2,852   | 2,002        | 131           | 1,783        | 88      | 0           |
| Plumas          | 200     | 202          | 8             | 119          | 67      | 8           |
| Riverside       | 19,970  | 19,330       | 1,027         | 11,711       | 6,550   | 42          |
| Sacramento      | 20,312  | 17,023       | 94            | 3,807        | 13,122  | 0           |
| San Benito      | 430     | 234          | 6             | 174          | 54      | 0           |
| San Bernardino  | 26,833  | 29,146       | 2,472         | 22,044       | 4,558   | 72          |
| San Diego       | 22,041  | 20,088       | 908           | 15,444       | 3,736   | 0           |
| San Francisco   | 3,010   | 2,345        | 1             | 2,312        | 32      | 0           |
| San Joaquin     | 6,282   | 6,120        | 0             | 4,680        | 1,437   | 3           |
| San Luis Obispo | 1,330   | 1,106        | 0             | 742          | 360     | 4           |
| San Mateo       | 2,889   | 1,526        | 2             | 1,314        | 210     | 0           |
| Santa Barbara   | 2,105   | 1,913        | 5             | 1,280        | 616     | 12          |
| Santa Clara     | 5,776   | 5,844        | 12            | 2,734        | 3,096   | 2           |
| Santa Cruz      | 1,437   | 923          | 1             | 474          | 448     | 0           |
| Shasta          | 2,037   | 1,550        | 0             | 1,131        | 417     | 2           |
| Chaota          | 2,007   | 1,000        | 0             | 1,101        | 717     |             |

|            |                  |                       |  | Before Trial            |                  |             |
|------------|------------------|-----------------------|--|-------------------------|------------------|-------------|
| COUNTY     | Total<br>Filings | Total<br>Dispositions | Dismissal for<br>Delay in<br>Prosecution | Other Before<br>Hearing | After<br>Hearing | After Trial |
| 0001111    | (A)              | (B)                   | (C)                                      | (D)                     | (E)              | (F)         |
| STATEWIDE  | 292,648          | 260,514               | 20,000                                   | 153,973                 | 85,753           | 788         |
| Sierra     | 36               | (i)                   | (i)                                      | (i)                     | (i)              | (i)         |
| Siskiyou   | 543              | 540                   | 0  | 505                     | 34               | 1           |
| Solano     | 4,229            | 2,912                 | 1  | 2,068                   | 843              | 0           |
| Sonoma     | 2,295            | 2,268                 | 110                                      | 1,617                   | 541              | 0           |
| Stanislaus | 6,092            | 5,212                 | 193                                      | 3,402                   | 1,509            | 108         |
| Sutter     | 917              | 1,026                 | 12                                       | 683                     | 51               | 280         |
| Tehama     | 754              | 421                   | 0  | 339                     | 82               | 0           |
| Trinity    | 245              | 184                   | 4  | 65                      | 115              | 0           |
| Tulare     | 3,394            | 2,820                 | 46                                       | 2,043                   | 727              | 4           |
| Tuolumne   | 538              | 654                   | 34                                       | 406                     | 188              | 26          |
| Ventura    | 3,932            | 3,914                 | 49                                       | 2,927                   | 893              | 45          |
| Yolo       | 1,324            | 1,132                 | 116                                      | 619                     | 387              | 10          |
| Yuba       | 1,013            | 997                   | 11                                       | 552                     | 432              | 2           |

(A) and (D) Includes juvenile dependency adoption cases reported on JBSIS.

(C)–(F) The total of the manner of disposition categories may not add to (B) because not all courts were able to submit complete data for all manner of disposition data elements.

(D) Includes transfers, dismissals, and judgments.

#### Notes:

Family law petitions include Department of Child Support Services (DCSS), domestic violence prevention, and other family law cases.

(i) Incomplete data; reports were submitted for less than a full year.

|                 |         |              | Stage of Case | at Disposition |
|-----------------|---------|--------------|---------------|----------------|
|                 | Total   | Total        | Before        | After          |
| COUNTY          | Filings | Dispositions | Hearing       | Hearing        |
|                 | (A)     | (B)          | (C)           | (D)            |
| STATEWIDE       | 73,231  | 63,926       | 10,439        | 53,487         |
| Alameda         | 1,920   | 2,237        | 594           | 1,643          |
| Alpine          | 4       | 1            | 0             | 1              |
| Amador          | 56      | 68           | 10            | 58             |
| Butte           | 570     | 518          | 0             | 518            |
| Calaveras       | 116     | 101          | 14            | 87             |
| Colusa          | 101     | 86           | 9             | 77             |
| Contra Costa    | 1,414   | (i) 0        | (i)           | (i)            |
| Del Norte       | 248     | 342          | 48            | 294            |
| El Dorado       | 806     | 556          | 51            | 505            |
| Fresno          | 2,881   | 3,068        | 981           | 2,087          |
| Glenn           | 39      | 93           | 1             | 92             |
| Humboldt        | 175     | 170          | 35            | 135            |
| Imperial        | 563     | 257          | 67            | 190            |
| Inyo            | 124     | 131          | 16            | 115            |
| Kern            | 2,474   | 2,326        | 486           | 1,840          |
| Kings           | 315     | 245          | 41            | 204            |
| Lake            | 91      | 37           | 3             | 34             |
| Lassen          | 93      | 107          | 15            | 92             |
| Los Angeles     | 18,155  | 12,455       | 1,147         | 11,308         |
| Madera          | 346     | 358          | 17            | 341            |
| Marin           | 531     | 449          | 50            | 399            |
| Mariposa        | 49      | 88           | 9             | 79             |
| Mendocino       | 244     | 214          | 208           | 6              |
| Merced          | 1,032   | 779          | 6             | 773            |
| Modoc           | 13      | 13           | 0             | 13             |
| Mono            | 43      | 58           | 8             | 50             |
| Monterey        | 1,330   | 1,436        | 53            | 1,383          |
| Napa            | 349     | 349          | 3             | 346            |
| Nevada          | 272     | 208          | 46            | 162            |
| Orange          | 6,109   | 6,242        | 34            | 6,208          |
| Placer          | 529     | 578          | 47            | 531            |
| Plumas          | 31      | 41           | 3             | 38             |
| Riverside       | 4,357   | 3,132        | 797           | 2,335          |
| Sacramento      | 2,455   | 2,898        | 431           | 2,467          |
| San Benito      | 78      | 99           | 1             | 98             |
| San Bernardino  | 4,282   | 4,552        | 1,242         | 3,310          |
| San Diego       | 4,195   | 3,461        | 610           | 2,851          |
| San Francisco   | 967     | 902          | 183           | 719            |
| San Joaquin     | 968     | 929          | 428           | 501            |
| San Luis Obispo | 397     | 726          | 80            | 646            |
| San Mateo       | 2,548   | 2,723        | 471           | 2,252          |
| Santa Barbara   | 1,502   | 1,390        | 20            | 1,370          |
| Santa Clara     | 1,832   | 1,962        | 551           | 1,411          |
| Santa Cruz      | 574     | 632          | 119           | 513            |
| Shasta          | 601     | 452          | 241           | 211            |

|            |                                |                              | Stage of Case            | at Disposition          |
|------------|--------------------------------|------------------------------|--------------------------|-------------------------|
| COUNTY     | Total<br>Filings<br><i>(A)</i> | Total<br>Dispositions<br>(B) | Before<br>Hearing<br>(C) | After<br>Hearing<br>(D) |
| STATEWIDE  | 73,231                         | 63,926                       | 10,439                   | 53,487                  |
| Sierra     | 5                              | (i)                          | (i)                      | (i)                     |
| Siskiyou   | 91                             | 98                           | 44                       | 54                      |
| Solano     | 810                            | 1,289                        | 404                      | 885                     |
| Sonoma     | 873                            | 1,108                        | 266                      | 842                     |
| Stanislaus | 783                            | 674                          | 67                       | 607                     |
| Sutter     | 136                            | 113                          | 51                       | 62                      |
| Tehama     | 120                            | 48                           | 25                       | 23                      |
| Trinity    | 57                             | 48                           | 13                       | 35                      |
| Tulare     | 926                            | 1,065                        | 126                      | 939                     |
| Tuolumne   | 94                             | 88                           | 1                        | 87                      |
| Ventura    | 3,073                          | 1,517                        | 238                      | 1,279                   |
| Yolo       | 356                            | 285                          | 28                       | 257                     |
| Yuba       | 128                            | 124                          | 0                        | 124                     |

(C)-(D)

The total of the manner of disposition categories may not add up to (B) because not all courts were able to submit complete data for all manner of disposition data elements.

#### Notes:

(i) Incomplete data; reports were submitted for less than a full year.

# Juvenile Dependency—Stage of Case at Disposition, by County Fiscal Year 2010–11

| Marin         57         43         21         22           Mariposa         18         55         1         54           Mendocino         123         108         97         11           Merced         366         401         10         391           Modoc         7         6         0         6           Mono         7         9         1         8           Monterey         94         55         2         53           Napa         87         83         3         80           Nevada         70         49         2         47           Orange         1,711         1,202         35         1,167           Placer         449         449         47         402           Plumas         31         37         5         32           Riverside         3,261         3,194         93         3,101           Sacramento         980         1,413         17         1,396           San Benito         68         60         1         59           San Ernardino         2,633         2,413         11         2,402           San Fran  |                 |       |       | Stage of Case | at Disposition |
|--|-----------------|-------|-------|---------------|----------------|
| STATEWIDE         39,003         33,003         6,446         26,557           Alameda         594         844         310         534           Alpine         0         0         0         0           Alpine         40         0         0         0           Bute         407         390         1         389           Calaveras         67         72         8         64           Colusa         37         29         0         29           Contra Costa         858         (I)0         (I)         (I)           Contra Costa         858         (I)0         (I)         (I)           Del Norte         88         85         9         76           Coltra Costa         858         (I)0         (I)         (I)           Glenn         55         61         1         1         0           Glenn         55         61         1         1         0         1<   | 00111177        |       |       |               |                |
| STATEWIDE         39,003         33,003         6,446         26,557           Alameda         594         844         310         634           Alpine         0         0         0         0           Alpine         0         0         0         0           Amador         37         15         3         12           Butte         407         390         1         389           Calaveras         67         72         8         64           Colusa         37         29         0         29           Contra Costa         858         (i) 0         (i) (i)         (ii)           Del Norte         88         85         9         76           El Dorado         219         186         12         174           Fresno         801         41         30         11           Glen         55         61         1         6           Humboldt         171         165         5         160           Imperial         191         127         0         127           Inyo         24         40         5         35           Kern  | COUNTY          |       |       | _             | _              |
| Alameda         594         844         310         593           Alpine         0         0         0         0         0           Amador         37         15         3         12           Butte         407         390         1         388           Calaveras         67         72         8         64           Colusa         37         29         0         29           Contra Costa         858         (i) 0         (i)         (ii)           Del Norte         88         85         9         76           El Dorado         219         186         12         174           Fresno         801         41         30         11           Glenn         55         61         1         60           Humboldt         171         165         5         160           Imperial         191         127         0         127           Inyo         24         40         5         35           Kern         899         1,789         673         1,116           Kings         153         2         0         2           Lake </th <th>OTATEM/IDE</th> <th></th> <th></th> <th></th> <th></th>  | OTATEM/IDE      |       |       |               |                |
| Alpine         0         0         0         0           Amador         37         15         3         12           Butte         407         390         1         389           Calaveras         67         72         8         64           Colusa         37         29         0         29           Contra Costa         88         85         (i) 0         (i) (i)         (ii)           Del Norte         88         85         9         76           El Dorado         219         186         12         174           Fresno         801         41         30         11           Glenn         55         61         1         60           Imperial         191         127         0         127           Inyo         24         40         5         35           Kern         899         1,789         673         1,116           Kings         153         2         0         2           Lake         75         37         2         35           Lasen         16,193         12,371         4,759         7,612           M   |                 |       |       |               |                |
| Amador         37         15         3         12           Butte         407         390         1         389           Calaveras         67         72         8         64           Colusa         37         29         0         29           Contra Costa         858         (i) 0         (i)         (ii)           Del Norte         88         85         9         76           El Dorado         219         186         12         174           Fresno         801         41         30         11           Glenn         55         61         1         60           Humboldt         171         165         5         160           Imperial         191         127         0         127           Inyo         24         40         5         35           Kern         899         1.789         673         1.116           Kings         153         2         0         2           Lake         75         37         2         3           Kern         899         1.789         673         1.16           Lasen         16   |                 |       |       |               |                |
| Butte         407         390         1         389           Calaveras         67         72         8         64           Colusa         37         29         0         29           Contra Costa         858         (i) 0         (ii)         (ii)           Del Norte         88         85         9         76           El Dorado         219         186         12         174           Fresno         801         41         30         11           Glenn         55         61         1         60           Humboldt         171         165         5         160           Imperial         191         127         0         127           Inyo         24         40         5         35           Kern         899         1.789         673         1,116           Kings         153         2         0         2           Lake         75         37         2         35           Lasen         47         54         0         5           Lase         16,193         12,371         4,759         7,612           Madera  |                 |       |       |               |                |
| Calaveras         67         72         8         64           Colusa         37         29         0         29           Contra Costa         858         (i) 0         (ii)         (ii)         (ii)           Del Norte         88         85         9         76           El Dorado         219         186         12         174           Fresno         801         41         30         11           Glenn         55         61         1         60           Humboldt         171         165         5         160           Imperial         191         127         0         127           Inyo         24         40         5         35           Kern         899         1,789         673         1,116           Kings         153         2         0         2           Lake         75         37         2         35           Lassen         47         54         0         54           Los Angeles         16,193         12,371         4,759         7,612           Mariposa         18         55         1         54   |                 |       |       |               |                |
| Colusa         37         29         0         29           Contra Costa         858         (i) 0         (i)         (i)           Del Norte         88         85         9         76           El Dorado         219         186         12         174           Fresno         801         41         30         11           Glenn         55         61         1         60           Humboldt         171         165         5         160           Imperial         191         127         0         127           Inyo         24         40         5         35           Kern         899         1,789         673         1,116           Kings         153         2         0         2           Lake         75         37         2         35           Kern         899         1,789         673         1,116           Kings         153         2         0         2           Lake         75         37         2         3           Kern         899         1,789         673         1,116           Kings         16,1   |                 |       |       |               |                |
| Contra Costa         858         (i) 0         (ii)         (i) 0           Del Norte         88         85         9         76           El Dorado         219         186         12         174           Fresno         801         41         30         11           Glenn         55         61         1         60           Humboldt         171         165         5         160           Imperial         191         127         0         127           Inyo         24         40         5         35           Kern         899         1,789         673         1,116           Kings         153         2         0         2           Lake         75         37         2         35           Lassen         47         54         0         54           Los Angeles         16,193         12,371         4,759         7,612           Marin         57         43         21         22           Marin         57         43         21         22           Marin         57         43         21         22           Marin  |                 |       |       |               |                |
| Del Norte         88         85         9         76           El Dorado         219         186         12         174           Fresno         801         41         30         117           Glenn         55         61         1         60           Humboldt         171         165         5         160           Imperial         191         127         0         127           Inyo         24         40         5         35           Kern         899         1,789         673         1,116           Kings         153         2         0         2           Lake         75         37         2         35           Lassen         47         54         0         54           Los Angeles         16,193         12,371         4,759         7,612           Madera         125         183         1         182           Marin         57         43         21         22           Mariposa         18         55         1         54           Mendocino         123         108         97         11           Merced   |                 |       |       |               |                |
| El Dorado         219         186         12         174           Fresno         801         41         30         11           Glenn         55         61         1         60           Humboldt         171         165         5         160           Humboldt         191         127         0         127           Inyo         24         40         5         35           Kern         899         1,789         673         1,116           Kings         153         2         0         2           Lake         75         37         2         35           Kern         899         1,789         673         1,116           Kings         153         2         0         2           Lake         75         43         2         1         2           Lase  |                 |       |       |               |                |
| Fresno         801         41         30         11           Glenn         55         61         1         60           Humboldt         171         165         5         160           Imperial         191         127         0         127           Inyo         24         40         5         35           Kern         899         1,789         673         1,116           Kings         153         2         0         2           Lake         75         37         2         35           Lake         75         37         2         35           Lassen         47         54         0         54           Lassen         47         54         0         54           Lassen         16,193         12,371         4,759         7,612           Madera         125         183         1         182           Marin         57         43         21         22           Marin         57         43         21         22           Marin         57         43         21         22           Marin         57   |                 |       |       |               |                |
| Glenn         55         61         1         60           Humboldt         171         165         5         160           Imperial         191         127         0         127           Inyo         24         40         5         35           Kern         899         1,789         673         1,116           Kings         153         2         0         2           Lake         75         37         2         35           Lassen         47         54         0         54           Los Angeles         16,193         12,371         4,759         7,612           Madera         125         183         1         182           Marin         57         43         21         22           Marinosa         18         55         1         54           Mendocino         123         108         97         11           Merced         366         401         10         391           Montered         366         401         10         391           Monterey         94         55         2         53           Napa  |                 |       |       |               |                |
| Humboldt         171         165         5         160           Imperial         191         127         0         127           Inyo         24         40         5         35           Kern         899         1,789         673         1,116           Kings         153         2         0         2           Lake         75         37         2         35           Lassen         47         54         0         54           Los Angeles         16,193         12,371         4,759         7,612           Madera         125         183         1         182           Marin         57         43         21         22           Marin         57         43         21         22           Marin         57         43         21         22           Marin         55         1         54           Mendocino         123         108         97         11           Merced         366         401         10         391           Monterey         94         55         2         53           Napa         87         83 </td <td></td> <td></td> <td></td> <td></td> <td></td>  |                 |       |       |               |                |
| Imperial         191         127         0         127           Inyo         24         40         5         35           Kern         899         1,789         673         1,116           Kings         153         2         0         2           Lake         75         37         2         35           Lassen         47         54         0         54           Los Angeles         16,193         12,371         4,759         7,612           Madera         125         183         1         182           Marin         57         43         21         22           Mariposa         18         55         1         54           Mendocino         123         108         97         11           Merced         366         401         10         391           Merced         366         401         10         391           Modoc         7         6         0         6           Mono         7         9         1         8           Mono         7         9         1         8           Monterey         94   |                 |       |       |               |                |
| Inyo         24         40         5         35           Kern         899         1,789         673         1,116           Kings         153         2         0         2           Lake         75         37         2         35           Lassen         47         54         0         54           Los Angeles         16,193         12,371         4,759         7,612           Madera         125         183         1         182           Marin         57         43         21         22           Marinosa         18         55         1         54           Mendocino         123         108         97         11           Merced         366         401         10         391           Modoc         7         6         0         6           Mono         7         9         1         8           Montered         36         401         10         391           Monterey         94         55         2         53           Napa         87         83         3         80           Nevada         70  |                 |       |       |               |                |
| Kern         899         1,789         673         1,116           Kings         153         2         0         2           Lake         75         37         2         35           Lassen         47         54         0         54           Los Angeles         16,193         12,371         4,759         7,612           Madera         125         183         1         182           Marin         57         43         21         22           Marinosa         18         55         1         54           Mendocino         123         108         97         11           Merced         366         401         10         391           Modoc         7         6         0         6           Monterey         94         55         2         53           Napa         87         83         3         80           Nevada         70         49         2         47           Orange         1,711         1,202         35         1,167           Placer         449         449         47         402           Plumas <td< td=""><td></td><td></td><td></td><td></td><td>127</td></td<>   |                 |       |       |               | 127            |
| Kings         153         2         0         2           Lake         75         37         2         35           Lassen         47         54         0         54           Los Angeles         16,193         12,371         4,759         7,612           Madera         125         183         1         182           Marin         57         43         21         22           Mariposa         18         55         1         54           Mendocino         123         108         97         11           Merced         366         401         10         391           Modoc         7         6         0         6           Mono         7         9         1         8           Monterey         94         55         2         53           Napa         87         83         3         80           Nevada         70         49         2         47           Orange         1,711         1,202         35         1,167           Plucer         449         449         47         402           Riverside         3,261 <td></td> <td></td> <td></td> <td></td> <td></td>  |                 |       |       |               |                |
| Lake         75         37         2         35           Lassen         47         54         0         54           Los Angeles         16,193         12,371         4,759         7,612           Madera         125         183         1         182           Marin         57         43         21         22           Mariposa         18         55         1         54           Mendocino         123         108         97         11           Merced         366         401         10         391           Modoc         7         6         0         6           Mono         7         9         1         8           Monterey         94         55         2         53           Napa         87         83         3         80           Nevada         70         49         2         47           Orange         1,711         1,202         35         1,167           Placer         449         449         47         402           Riverside         3,261         3,194         93         3,101           Sacramento  |                 |       |       |               |                |
| Lassen         47         54         0         54           Los Angeles         16,193         12,371         4,759         7,612           Madera         125         183         1         182           Marin         57         43         21         22           Mariposa         18         55         1         54           Mendocino         123         108         97         11           Merced         366         401         10         391           Modoc         7         6         0         6           Mono         7         9         1         8           Monterey         94         55         2         53           Napa         87         83         3         80           Nevada         70         49         2         47           Orange         1,711         1,202         35         1,167           Placer         449         449         47         402           Plumas         31         37         5         32           Riverside         3,261         3,194         93         3,101           Sacramento  | Kings           |       |       | 0             |                |
| Los Angeles         16,193         12,371         4,759         7,612           Madera         125         183         1         182           Marin         57         43         21         22           Mariposa         18         55         1         54           Mendocino         123         108         97         11           Merced         366         401         10         391           Modoc         7         6         0         6           Mono         7         9         1         8           Monterey         94         55         2         53           Napa         87         83         3         80           Nevada         70         49         2         47           Orange         1,711         1,202         35         1,167           Placer         449         449         47         402           Plumas         31         37         5         32           Riverside         3,261         3,194         93         3,101           Sar Benito         68         60         1         59           San Benito <td></td> <td></td> <td></td> <td></td> <td></td>  |                 |       |       |               |                |
| Madera         125         183         1         182           Marin         57         43         21         22           Mariposa         18         55         1         54           Mendocino         123         108         97         11           Merced         366         401         10         391           Modoc         7         6         0         6           Mono         7         9         1         8           Monterey         94         55         2         53           Napa         87         83         3         80           Nevada         70         49         2         47           Orange         1,711         1,202         35         1,167           Placer         449         449         47         402           Plumas         31         37         5         32           Riverside         3,261         3,194         93         3,101           Sacramento         980         1,413         17         1,396           San Benito         68         60         1         59           San Bernardino  |                 |       |       |               |                |
| Marin         57         43         21         22           Mariposa         18         55         1         54           Mendocino         123         108         97         11           Merced         366         401         10         391           Modoc         7         6         0         6           Mono         7         9         1         8           Monterey         94         55         2         53           Napa         87         83         3         80           Nevada         70         49         2         47           Orange         1,711         1,202         35         1,167           Placer         449         449         47         402           Plumas         31         37         5         32           Riverside         3,261         3,194         93         3,101           Sacramento         980         1,413         17         1,396           San Benito         68         60         1         59           San Ernardino         2,633         2,413         11         2,402           San Fran  | Los Angeles     |       |       | 4,759         |                |
| Mariposa         18         55         1         54           Mendocino         123         108         97         11           Merced         366         401         10         391           Modoc         7         6         0         6           Mono         7         9         1         8           Monterey         94         55         2         53           Napa         87         83         3         80           Nevada         70         49         2         47           Orange         1,711         1,202         35         1,167           Placer         449         449         47         402           Plumas         31         37         5         32           Riverside         3,261         3,194         93         3,101           Sacramento         980         1,413         17         1,396           San Benito         68         60         1         59           San Bernardino         2,633         2,413         11         2,402           San Francisco         817         561         77         484   | Madera          |       |       |               | 182            |
| Mendocino         123         108         97         11           Merced         366         401         10         391           Modoc         7         6         0         6           Mono         7         9         1         8           Monterey         94         55         2         53           Napa         87         83         3         80           Nevada         70         49         2         47           Orange         1,711         1,202         35         1,167           Placer         449         449         47         402           Plumas         31         37         5         32           Riverside         3,261         3,194         93         3,101           Sacramento         980         1,413         17         1,396           San Benito         68         60         1         59           San Bernardino         2,633         2,413         11         2,402           San Diego         1,674         1,768         68         1,700           San Francisco         817         561         77         484 <t< td=""><td></td><td></td><td></td><td>21</td><td></td></t<>                           |                 |       |       | 21            |                |
| Merced         366         401         10         391           Modoc         7         6         0         6           Mono         7         9         1         8           Monterey         94         55         2         53           Napa         87         83         3         80           Nevada         70         49         2         47           Orange         1,711         1,202         35         1,167           Placer         449         449         47         402           Plumas         31         37         5         32           Riverside         3,261         3,194         93         3,101           Sacramento         980         1,413         17         1,396           San Benito         68         60         1         59           San Bernardino         2,633         2,413         11         2,402           San Diego         1,674         1,768         68         1,700           San Francisco         817         561         77         484           San Jaquin         509         475         6         469      <  |                 |       |       |               |                |
| Modoc         7         6         0         6           Mono         7         9         1         8           Monterey         94         55         2         53           Napa         87         83         3         80           Nevada         70         49         2         47           Orange         1,711         1,202         35         1,167           Placer         449         449         47         402           Plumas         31         37         5         32           Riverside         3,261         3,194         93         3,101           Sacramento         980         1,413         17         1,396           San Benito         68         60         1         59           San Bernardino         2,633         2,413         11         2,402           San Diego         1,674         1,768         68         1,700           San Francisco         817         561         77         484           San Joaquin         509         475         6         469           San Luis Obispo         239         218         1         217 </td <td>Mendocino</td> <td></td> <td></td> <td></td> <td></td>                | Mendocino       |       |       |               |                |
| Monto         7         9         1         8           Monterey         94         55         2         53           Napa         87         83         3         80           Nevada         70         49         2         47           Orange         1,711         1,202         35         1,167           Placer         449         449         47         402           Plumas         31         37         5         32           Riverside         3,261         3,194         93         3,101           Sacramento         980         1,413         17         1,396           San Benito         68         60         1         59           San Bernardino         2,633         2,413         11         2,402           San Diego         1,674         1,768         68         1,700           San Francisco         817         561         77         484           San Joaquin         509         475         6         469           San Luis Obispo         239         218         1         217           San Mateo         703         138         6         132<  |                 |       |       |               |                |
| Monterey         94         55         2         53           Napa         87         83         3         80           Nevada         70         49         2         47           Orange         1,711         1,202         35         1,167           Placer         449         449         47         402           Plumas         31         37         5         32           Riverside         3,261         3,194         93         3,101           Sacramento         980         1,413         17         1,396           San Benito         68         60         1         59           San Bernardino         2,633         2,413         11         2,402           San Diego         1,674         1,768         68         1,700           San Francisco         817         561         77         484           San Joaquin         509         475         6         469           San Luis Obispo         239         218         1         217           San Mateo         703         138         6         132           Santa Clara         422         475         9   | Modoc           | 7     |       | 0             |                |
| Napa         87         83         3         80           Nevada         70         49         2         47           Orange         1,711         1,202         35         1,167           Placer         449         449         47         402           Plumas         31         37         5         32           Riverside         3,261         3,194         93         3,101           Sacramento         980         1,413         17         1,396           San Benito         68         60         1         59           San Bernardino         2,633         2,413         11         2,402           San Diego         1,674         1,768         68         1,700           San Francisco         817         561         77         484           San Joaquin         509         475         6         469           San Luis Obispo         239         218         1         217           San Mateo         703         138         6         132           Santa Barbara         330         310         5         305           Santa Clara         422         475         9 </td <td>Mono</td> <td></td> <td>9</td> <td></td> <td></td> | Mono            |       | 9     |               |                |
| Nevada         70         49         2         47           Orange         1,711         1,202         35         1,167           Placer         449         449         47         402           Plumas         31         37         5         32           Riverside         3,261         3,194         93         3,101           Sacramento         980         1,413         17         1,396           San Benito         68         60         1         59           San Bernardino         2,633         2,413         11         2,402           San Diego         1,674         1,768         68         1,700           San Francisco         817         561         77         484           San Joaquin         509         475         6         469           San Luis Obispo         239         218         1         217           San Mateo         703         138         6         132           Santa Barbara         330         310         5         305           Santa Clara         422         475         9         466           Santa Cruz         294         275  | Monterey        |       |       |               | 53             |
| Orange         1,711         1,202         35         1,167           Placer         449         449         47         402           Plumas         31         37         5         32           Riverside         3,261         3,194         93         3,101           Sacramento         980         1,413         17         1,396           San Benito         68         60         1         59           San Bernardino         2,633         2,413         11         2,402           San Diego         1,674         1,768         68         1,700           San Francisco         817         561         77         484           San Joaquin         509         475         6         469           San Luis Obispo         239         218         1         217           San Mateo         703         138         6         132           Santa Barbara         330         310         5         305           Santa Clara         422         475         9         466           Santa Cruz         294         275         8         267  | Napa            |       |       |               |                |
| Placer       449       449       47       402         Plumas       31       37       5       32         Riverside       3,261       3,194       93       3,101         Sacramento       980       1,413       17       1,396         San Benito       68       60       1       59         San Bernardino       2,633       2,413       11       2,402         San Diego       1,674       1,768       68       1,700         San Francisco       817       561       77       484         San Joaquin       509       475       6       469         San Luis Obispo       239       218       1       217         San Mateo       703       138       6       132         Santa Barbara       330       310       5       305         Santa Clara       422       475       9       466         Santa Cruz       294       275       8       267  | Nevada          |       |       |               | 47             |
| Plumas       31       37       5       32         Riverside       3,261       3,194       93       3,101         Sacramento       980       1,413       17       1,396         San Benito       68       60       1       59         San Bernardino       2,633       2,413       11       2,402         San Diego       1,674       1,768       68       1,700         San Francisco       817       561       77       484         San Joaquin       509       475       6       469         San Luis Obispo       239       218       1       217         San Mateo       703       138       6       132         Santa Barbara       330       310       5       305         Santa Clara       422       475       9       466         Santa Cruz       294       275       8       267  | Orange          |       |       |               |                |
| Riverside       3,261       3,194       93       3,101         Sacramento       980       1,413       17       1,396         San Benito       68       60       1       59         San Bernardino       2,633       2,413       11       2,402         San Diego       1,674       1,768       68       1,700         San Francisco       817       561       77       484         San Joaquin       509       475       6       469         San Luis Obispo       239       218       1       217         San Mateo       703       138       6       132         Santa Barbara       330       310       5       305         Santa Clara       422       475       9       466         Santa Cruz       294       275       8       267  | Placer          | 449   | 449   | 47            | 402            |
| Sacramento         980         1,413         17         1,396           San Benito         68         60         1         59           San Bernardino         2,633         2,413         11         2,402           San Diego         1,674         1,768         68         1,700           San Francisco         817         561         77         484           San Joaquin         509         475         6         469           San Luis Obispo         239         218         1         217           San Mateo         703         138         6         132           Santa Barbara         330         310         5         305           Santa Clara         422         475         9         466           Santa Cruz         294         275         8         267   |                 |       |       |               | 32             |
| San Benito       68       60       1       59         San Bernardino       2,633       2,413       11       2,402         San Diego       1,674       1,768       68       1,700         San Francisco       817       561       77       484         San Joaquin       509       475       6       469         San Luis Obispo       239       218       1       217         San Mateo       703       138       6       132         Santa Barbara       330       310       5       305         Santa Clara       422       475       9       466         Santa Cruz       294       275       8       267   | Riverside       |       |       |               | 3,101          |
| San Bernardino       2,633       2,413       11       2,402         San Diego       1,674       1,768       68       1,700         San Francisco       817       561       77       484         San Joaquin       509       475       6       469         San Luis Obispo       239       218       1       217         San Mateo       703       138       6       132         Santa Barbara       330       310       5       305         Santa Clara       422       475       9       466         Santa Cruz       294       275       8       267   | Sacramento      |       |       |               | 1,396          |
| San Diego     1,674     1,768     68     1,700       San Francisco     817     561     77     484       San Joaquin     509     475     6     469       San Luis Obispo     239     218     1     217       San Mateo     703     138     6     132       Santa Barbara     330     310     5     305       Santa Clara     422     475     9     466       Santa Cruz     294     275     8     267   | San Benito      |       | 60    |               | 59             |
| San Francisco       817       561       77       484         San Joaquin       509       475       6       469         San Luis Obispo       239       218       1       217         San Mateo       703       138       6       132         Santa Barbara       330       310       5       305         Santa Clara       422       475       9       466         Santa Cruz       294       275       8       267  | San Bernardino  | 2,633 | 2,413 |               |                |
| San Joaquin       509       475       6       469         San Luis Obispo       239       218       1       217         San Mateo       703       138       6       132         Santa Barbara       330       310       5       305         Santa Clara       422       475       9       466         Santa Cruz       294       275       8       267   | San Diego       | 1,674 | 1,768 | 68            | 1,700          |
| San Luis Obispo       239       218       1       217         San Mateo       703       138       6       132         Santa Barbara       330       310       5       305         Santa Clara       422       475       9       466         Santa Cruz       294       275       8       267   | San Francisco   |       | 561   | 77            | 484            |
| San Mateo       703       138       6       132         Santa Barbara       330       310       5       305         Santa Clara       422       475       9       466         Santa Cruz       294       275       8       267   | San Joaquin     |       |       | 6             |                |
| Santa Barbara       330       310       5       305         Santa Clara       422       475       9       466         Santa Cruz       294       275       8       267   | San Luis Obispo | 239   |       | 1             | 217            |
| Santa Clara       422       475       9       466         Santa Cruz       294       275       8       267   |                 |       |       |               |                |
| Santa Cruz 294 275 8 267   | Santa Barbara   | 330   | 310   | 5             | 305            |
|  | Santa Clara     | 422   | 475   | 9             | 466            |
| Shasta 300 247 0 247   | Santa Cruz      |       | 275   | 8             | 267            |
|  | Shasta          | 300   | 247   | 0             | 247            |

|            |                  | _                     | Stage of Case at Di | sposition        |
|------------|------------------|-----------------------|---------------------|------------------|
| COUNTY     | Total<br>Filings | Total<br>Dispositions | Before<br>Hearing   | After<br>Hearing |
|            | (A)              | (B)                   | (C)                 | (D)              |
| STATEWIDE  | 39,003           | 33,003                | 6,446               | 26,557           |
| Sierra     | 14               | (i)                   | (i)                 | (i)              |
| Siskiyou   | 49               | 53                    | 1                   | 52               |
| Solano     | 257              | 280                   | 48                  | 232              |
| Sonoma     | 301              | 280                   | 9                   | 271              |
| Stanislaus | 393              | 327                   | 1                   | 326              |
| Sutter     | 107              | 128                   | 1                   | 127              |
| Tehama     | 143              | 117                   | 0                   | 117              |
| Trinity    | 40               | 18                    | 1                   | 17               |
| Tulare     | 479              | 416                   | 6                   | 410              |
| Tuolumne   | 183              | 190                   | 0                   | 190              |
| Ventura    | 549              | 502                   | 32                  | 470              |
| Yolo       | 130              | 101                   | 2                   | 99               |
| Yuba       | 67               | 56                    | 0                   | 56               |

(C)-(D)

The total of the manner of disposition categories may not add up to (B) because not all courts were able to submit complete data for all manner of disposition data elements.

#### Notes:

(i) Incomplete data; reports were submitted for less than a full year.

# Probate, Mental Health, Appeals, Habeas Corpus Filings, by County and Case Type

Superior Courts
Table 12a

Fiscal Year 2010-11

|                 |                |              | Mental Health |           |              | Appeals      |                 |                                  |  |
|-----------------|----------------|--------------|---------------|-----------|--------------|--------------|-----------------|----------------------------------|--|
| COUNTY          | Probate<br>(A) | Total<br>(B) | Mental Health | Other (D) | Total<br>(E) | Civil<br>(F) | Criminal<br>(G) | Corpus<br>Criminal<br><i>(H)</i> |  |
| STATEWIDE       | 42,453         | 17,852       | 13,443        | 4,409     | 5,145        | 1,596        | 3,549           | 8,767                            |  |
|                 |                |              |               |           |              |              |                 |                                  |  |
| Alameda         | 1,667          | 961          | 961           |           | 124          | 44           | 80              | 203                              |  |
| Alpine          | 2              | 0            | 0             | 0         | 0            | 0            | 0               | 0                                |  |
| Amador          | 74             | 111          | 15<br>        | 96        | 7            | 1            | 6               | 12                               |  |
| Butte           | 501            | 57           | 57            |           | 17           | 3            | 14              | 92                               |  |
| Calaveras       | 94             | 18           | 16            | 2         | 6            | 1            | 5               | 0                                |  |
| Colusa          | 44             | 0            | 0             | 0         | 0            | 0            | 0               | 0                                |  |
| Contra Costa    | 1,286          | 330          | 295           | 35        | 162          | 40           | 122             | 171                              |  |
| Del Norte       | 40             | 80           | 0             | 80        | 3            | 0            | 3               | 158                              |  |
| El Dorado       | 240            | 45           | 13            | 32        | 13           | 9            | 4               | 6                                |  |
| Fresno          | 942            | 312          | 241           | 71        | 31           | 3            | 28              | 441                              |  |
| Glenn           | 76             | 3            | 1             | 2         | 0            | 0            | 0               | 7                                |  |
| Humboldt        | 282            | 197          | 150           | 47        | 19           | 0            | 19              | 86                               |  |
| Imperial        | 186            | 73           | 44            | 29        | 49           | 20           | 29              | 113                              |  |
| Inyo            | 37             | 1            | 1             | 0         | 12           | 4            | 8               | 3                                |  |
| Kern            | 801            | 957          | 894           | 63        | 130          | 37           | 93              | 624                              |  |
| Kings           | 223            | 168          | 55            | 113       | 13           | 9            | 4               | 456                              |  |
| Lake            | 140            | 58           | 54            | 4         | 9            | 0            | 9               | 0                                |  |
| Lassen          | 64             | 8            | 8             | 0         | 11           | 3            | 8               | 116                              |  |
| Los Angeles     | 11,366         | 2,816        | 1,468         | 1,348     | 1,342        | 482          | 860             | 929                              |  |
| Madera          | 195            | 57           | 56            | 1         | 8            | 0            | 8               | 27                               |  |
| Marin           | 351            | 199          | 180           | 19        | 84           | 38           | 46              | 107                              |  |
| Mariposa        | 53             | 3            | 2             | 1         | 10           | 1            | 9               | 4                                |  |
| Mendocino       | 151            | 17           | 17            | 0         | 10           | 0            | 10              | 18                               |  |
| Merced          | 283            | 16           | 16            | 0         | 27           | 6            | 21              | 4                                |  |
| Modoc           | 39             | 6            | 5             | 1         | 1            | 0            | 1               | 1                                |  |
| Mono            | 16             | 0            | 0             | 0         | 11           | 4            | 7               | 3                                |  |
| Monterey        | 388            | 74           | 56            | 18        | 53           | 7            | 46              | 411                              |  |
| Napa            | 186            | 115          | 83            | 32        | 44           | 1            | 43              | 42                               |  |
| Nevada          | 180            | 19           | 19            |           | 15           | 1            | 14              | 6                                |  |
| Orange          | 2,643          | 1,343        | 1,343         |           | 390          | 114          | 276             | 399                              |  |
| Placer          | 390            | 181          | 181           | 0         | 32           | 8            | 24              | 58                               |  |
| Plumas          | 63             | 5            | 3             | 2         | 1            | 0            | 1               | 1                                |  |
| Riverside       | 2,343          | 149          | 124           | 25        | 321          | 94           | 227             | 538                              |  |
| Sacramento      | 1,361          | 1,147        | 289           | 858       | 258          | 76           | 182             | 757                              |  |
| San Benito      | 37             | 1            | 1             | 0         | 4            | 0            | 4               | 0                                |  |
| San Bernardino  | 2,264          | 718          | 341           | 377       | 559          | 246          | 313             | 512                              |  |
| San Diego       | 3,167          | 749          | 527           | 222       | 388          | 106          | 282             | 551                              |  |
| San Francisco   | 1,063          | 2,457        | 2,349         | 108       | 135          | 18           | 117             | 229                              |  |
| San Joaquin     | 767            | 775          | 775           | 0         | 64           | 16           | 48              | 244                              |  |
| San Luis Obispo | 349            | 793          | 780           | 13        | 29           | 27           | 2               | 231                              |  |
| San Mateo       | 996            | 159          | 154           | 5         | 66           | 30           | 36              | 0                                |  |
| Santa Barbara   | 534            | 236          | 226           | 10        | 28           | 2            | 26              | 105                              |  |
| Santa Clara     | 1,948          | 765          | 690           | 75        | 227          | 30           | 197             | 431                              |  |
| Santa Cruz      | 302            | 55           | 13            | 42        | 39           | 39           | 0               | 0                                |  |
| Shasta          | 327            | 14           | 14            |           | 26           | 4            | 22              | 80                               |  |

## Probate, Mental Health, Appeals, Habeas Corpus Filings, by County and Case Type

Superior Courts
Table 12a

Fiscal Year 2010-11

| COUNTY     |                | Mental Health |                   |           |              | Appeals             |                 |                                  |
|------------|----------------|---------------|-------------------|-----------|--------------|---------------------|-----------------|----------------------------------|
|            | Probate<br>(A) | Total<br>(B)  | Mental Health (C) | Other (D) | Total<br>(E) | Civil<br><i>(F)</i> | Criminal<br>(G) | Corpus<br>Criminal<br><i>(H)</i> |
| STATEWIDE  | 42,453         | 17,852        | 13,443            | 4,409     | 5,145        | 1,596               | 3,549           | 8,767                            |
| Sierra     | 9              | 0             | 0                 | 0         | 2            | 1                   | 1               |                                  |
| Siskiyou   | 107            | 7             | 7                 | 0         | 10           | 3                   | 7               | 6                                |
| Solano     | 558            | 128           | 60                | 68        | 76           | 12                  | 64              | 244                              |
| Sonoma     | 754            | 395           | 333               | 62        | 40           | 8                   | 32              | 52                               |
| Stanislaus | 485            | 118           | 64                | 54        | 28           | 6                   | 22              | 71                               |
| Sutter     | 166            | 87            | 42                | 45        | 3            | 2                   | 1               | 15                               |
| Tehama     | 124            | 17            | 17                | 0         | 13           | 2                   | 11              | 27                               |
| Trinity    | 28             | 4             | 4                 | 0         | 2            | 0                   | 2               | 2                                |
| Tulare     | 451            | 259           | 217               | 42        | 42           | 5                   | 37              | 109                              |
| Tuolumne   | 119            | 21            | 14                | 7         | 20           | 3                   | 17              | 42                               |
| Ventura    | 850            | 467           | 114               | 353       | 106          | 29                  | 77              | 0                                |
| Yolo       | 231            | 64            | 17                | 47        | 22           | 1                   | 21              | 2                                |
| Yuba       | 110            | 37            | 37                |           | 3            | 0                   | 3               | 21                               |

#### Column Key:

(C) Includes most types of mental health cases, including but not limited to postcertification treatment (W&I 5300), LPS Conservatorship (W&I 5350), narcotics addict (W&I 3050/3051), commitments (PC 2966), mental competency (PC 1368), sexually violent predator (W&I 6600), juvenile (W&I 1800), mentally retarded and dangerous (W&I 6500), and W&I Code, § 4500.

(D) Includes other mental health cases not included in (C) for JBSIS courts, and noncriminal habeas corpus reported by non-JBSIS courts.

#### Notes:

(i) Incomplete data; reports were submitted for less than a full year.

# **Probate, Mental Health, Appeals, Habeas Corpus Dispositions, by County and Case Type**

Superior Courts
Table 12b

Fiscal Year 2010-11

|                 |                |              | Mental Health     |           |              | Appeals      |                 |                                  |  |
|-----------------|----------------|--------------|-------------------|-----------|--------------|--------------|-----------------|----------------------------------|--|
| COUNTY          | Probate<br>(A) | Total<br>(B) | Mental Health (C) | Other (D) | Total<br>(E) | Civil<br>(F) | Criminal<br>(G) | Corpus<br>Criminal<br><i>(H)</i> |  |
| STATEWIDE       | 33,631         | 15,664       | 11,696            | 3,968     | 5,195        | 1,517        | 3,678           | 7,125                            |  |
| Alameda         | 1,091          | 898          | 898               |           | 139          | 67           | 72              | 33                               |  |
| Alpine          | 0              | 0            | 0                 | 0         | 0            | 0            | 0               | 0                                |  |
| Amador          | 16             | 98           | 7                 | 91        | 4            | 0            | 4               | 11                               |  |
| Butte           | 458            | 37           | 37                |           | 22           | 5            | 17              | 89                               |  |
| Calaveras       | 83             | 13           | 11                | 2         | 8            | 3            | 5               | 0                                |  |
| Colusa          | 37             | 0            | 0                 | 0         | 0            | 0            | 0               | 0                                |  |
| Contra Costa    | 845            | 209          | 209               | 0         | 98           | 0            | 98              | 111                              |  |
| Del Norte       | 26             | 14           | 1                 | 13        | 3            | 0            | 3               | 186                              |  |
| El Dorado       | 42             | 35           | 18                | 17        | 10           | 5            | 5               | 0                                |  |
| Fresno          | 889            | 81           | 79                | 2         | 50           | 9            | 41              | 347                              |  |
| Glenn           | 79             | 0            | 0                 | 0         | 0            | 0            | 0               | 0                                |  |
| Humboldt        | 261            | 205          | 151               | 54        | 24           | 3            | 21              | 86                               |  |
| Imperial        | 163            | 85           | 53                | 32        | 69           | 21           | 48              | 103                              |  |
| Inyo            | 11             | 1            | 1                 | 0         | 4            | 0            | 4               | 0                                |  |
| Kern            | 877            | 898          | 835               | 63        | 216          | 19           | 197             | 648                              |  |
| Kings           | 87             | 118          | 22                | 96        | 0            | 0            | 0               | 503                              |  |
| Lake            | 115            | 12           | 12                | 0         | 4            | 0            | 4               | 0                                |  |
| Lassen          | 59             | 5            | 5                 | 0         | 9            | 3            | 6               | 111                              |  |
| Los Angeles     | 10,040         | 3,208        | 1,832             | 1,376     | 1,548        | 575          | 973             | 0                                |  |
| Madera          | 184            | 8            | 7                 | 1         | 15           | 0            | 15              | 24                               |  |
| Marin           | 440            | 160          | 141               | 19        | 137          | 7            | 130             | 110                              |  |
| Mariposa        | 141            | 14           | 14                | 0         | 2            | 0            | 2               | 5                                |  |
| Mendocino       | 224            | 14           | 14                | 0         | 10           | 0            | 10              | 19                               |  |
| Merced          | 240            | 11           | 11                | 0         | 31           | 19           | 12              | 3                                |  |
| Modoc           | 29             | 5            | 2                 | 3         | 0            | 0            | 0               | 1                                |  |
| Mono            | 2              | 0            | 0                 | 0         | 1            | 1            | 0               | 0                                |  |
| Monterey        | 326            | 60           | 51                | 9         | 11           | 3            | 8               | 381                              |  |
| Napa            | 183            | 106          | 77                | 29        | 25           | 2            | 23              | 45                               |  |
| Nevada          | 157            | 8            | 8                 |           | 17           | 0            | 17              | 7                                |  |
| Orange          | (i)            | (i) 0        | (i)               |           | 301          | 82           | 219             | 388                              |  |
| Placer          | 168            | 11           | 11                | 0         | 17           | 2            | 15              | 47                               |  |
| Plumas          | 60             | 4            | 4                 | 0         | 0            | 0            | 0               | 1                                |  |
| Riverside       | 3,299          | 120          | 95                | 25        | 363          | 70           | 293             | 509                              |  |
| Sacramento      | 803            | 1,275        | 417               | 858       | 221          | 70           | 151             | 841                              |  |
| San Benito      | 39             | 1            | 1                 | 0         | 0            | 0            | 0               | 0                                |  |
| San Bernardino  | 2,175          | 698          | 347               | 351       | 262          | 114          | 148             | 418                              |  |
| San Diego       | 1,971          | 937          | 713               | 224       | 666          | 242          | 424             | 606                              |  |
| San Francisco   | 710            | 2,499        | 2,408             | 91        | 264          | 38           | 226             | 148                              |  |
| San Joaquin     | 592            | 690          | 690               | 0         | 71           | 17           | 54              | 261                              |  |
| San Luis Obispo | 332            | 763          | 752               | 11        | 11           | 10           | 1               | 213                              |  |
| San Mateo       | 781            | 83           | 82                | 1         | 34           | 15           | 19              | 0                                |  |
| Santa Barbara   | 444            | 220          | 215               | 5         | 0            | 0            | 0               | 91                               |  |
| Santa Clara     | 1,812          | 676          | 594               | 82        | 143          | 24           | 119             | 289                              |  |
| Santa Cruz      | 293            | 60           | 28                | 32        | 34           | 34           | 0               | 0                                |  |
| Shasta          | 36             | 10           | 10                |           | 11           | 2            | 9               | 87                               |  |

## Probate, Mental Health, Appeals, Habeas Corpus Dispositions, by County and Case Type

Superior Courts
Table 12b

2012 Court Statistics Report

Fiscal Year 2010-11

|            |                |              | Mental Health     |           |              | Appeals             |                 |                                  |
|------------|----------------|--------------|-------------------|-----------|--------------|---------------------|-----------------|----------------------------------|
| COUNTY     | Probate<br>(A) | Total<br>(B) | Mental Health (C) | Other (D) | Total<br>(E) | Civil<br><i>(F)</i> | Criminal<br>(G) | Corpus<br>Criminal<br><i>(H)</i> |
| STATEWIDE  | 33,631         | 15,664       | 11,696            | 3,968     | 5,195        | 1,517               | 3,678           | 7,125                            |
| Sierra     | 0              | 0            | 0                 | 0         | 1            | 0                   | 1               |                                  |
| Siskiyou   | 134            | 4            | 4                 | 0         | 2            | 0                   | 2               | 7                                |
| Solano     | 223            | 164          | 140               | 24        | 4            | 3                   | 1               | 111                              |
| Sonoma     | 693            | 339          | 296               | 43        | 37           | 10                  | 27              | 70                               |
| Stanislaus | 253            | 0            | 0                 | 0         | 91           | 13                  | 78              | 0                                |
| Sutter     | 145            | 69           | 25                | 44        | 2            | 1                   | 1               | 11                               |
| Tehama     | 90             | 0            | 0                 | 0         | 9            | 2                   | 7               | 26                               |
| Trinity    | 28             | 0            | 0                 | 0         | 2            | 0                   | 2               | 0                                |
| Tulare     | 360            | 189          | 183               | 6         | 29           | 1                   | 28              | 100                              |
| Tuolumne   | 113            | 14           | 6                 | 8         | 18           | 4                   | 14              | 46                               |
| Ventura    | 705            | 444          | 121               | 323       | 118          | 20                  | 98              | 0                                |
| Yolo       | 161            | 41           | 8                 | 33        | 22           | 1                   | 21              | 1                                |
| Yuba       | 106            | 50           | 50                |           | 5            | 0                   | 5               | 31                               |

#### Column Key:

(C) Includes most types of mental health cases, including but not limited to postcertification treatment (W&I 5300), LPS Conservatorship (W&I 5350), narcotics addict (W&I 3050/3051), commitments (PC 2966), mental competency (PC 1368), sexually violent predator (W&I 6600), juvenile (W&I 1800), mentally retarded and dangerous (W&I 6500), and W&I Code, § 4500

(D) Includes other mental health cases not included in (C) for JBSIS courts, and noncriminal habeas corpus reported by non-JBSIS courts.

#### Notes:

(i) Incomplete data; reports were submitted for less than a full year.

## Probate (Estates, Guardianships, and Conservatorships)— Method of Disposition, by County

Superior Courts
Table 12c

Fiscal Year 2010-11

|                 |                                |                              | Before T                           | rial                         | After Trial           |                 |  |
|-----------------|--------------------------------|------------------------------|------------------------------------|------------------------------|-----------------------|-----------------|--|
| COUNTY          | Total<br>Filings<br><i>(A)</i> | Total<br>Dispositions<br>(B) | Dismissals and<br>Transfers<br>(C) | Other<br>Before Trial<br>(D) | By Jury<br><i>(E)</i> | By Court<br>(F) |  |
| STATEWIDE       | 42,453                         | 33,631                       | 2,710                              | 12,850                       | 9                     | 18,063          |  |
| Alameda         | 1,667                          | 1,091                        | 125                                | 950                          | 0                     | 16              |  |
| Alpine          | 2                              | 0                            | 0                                  | 0                            | 0                     | 0               |  |
| Amador          | 74                             | 16                           | 11                                 | 2                            | 0                     | 3               |  |
| Butte           | 501                            | 458                          | 28                                 | 7                            | 0                     | 423             |  |
| Calaveras       | 94                             | 83                           | 9                                  | 69                           | 0                     | 5               |  |
| Colusa          | 44                             | 37                           | 1                                  | 0                            | 1                     | 35              |  |
| Contra Costa    | 1,286                          | 845                          | 226                                | 619                          | 0                     | 0               |  |
| Del Norte       | 40                             | 26                           | 2                                  | 17                           | 0                     | 7               |  |
| El Dorado       | 240                            | 42                           | 33                                 | 0                            | 0                     | 9               |  |
| Fresno          | 942                            | 889                          | 116                                | 636                          | 0                     | 137             |  |
| Glenn           | 76                             | 79                           | 1                                  | 2                            | 0                     | 76              |  |
| Humboldt        | 282                            | 261                          | 13                                 | 22                           | 0                     | 226             |  |
| Imperial        | 186                            | 163                          | 30                                 | 120                          | 0                     | 13              |  |
| Inyo            | 37                             | 11                           | 2                                  | 9                            | 0                     | 0               |  |
| Kern            | 801                            | 877                          | 41                                 | 60                           | 0                     | 776             |  |
| Kings           | 223                            | 87                           | 5                                  | 82                           | 0                     | 0               |  |
| Lake            | 140                            | 115                          | 14                                 | 16                           | 0                     | 85              |  |
| Lassen          | 64                             | 59                           | 17                                 | 42                           | 0                     | 0               |  |
| Los Angeles     | 11,366                         | 10,040                       | 266                                | 183                          | 0                     | 9,591           |  |
| Madera          | 195                            | 184                          | 9                                  | 17                           | 0                     | 158             |  |
| Marin           | 351                            | 440                          | 55                                 | 366                          | 0                     | 19              |  |
| Mariposa        | 53                             | 141                          | 0                                  | 55                           | 0                     | 86              |  |
| Mendocino       | 151                            | 224                          | 7                                  | 211                          | 0                     | 6               |  |
| Merced          | 283                            | 240                          | 11                                 | 9                            | 0                     | 220             |  |
| Modoc           | 39                             | 29                           | 1                                  | 28                           | 0                     | 0               |  |
| Mono            | 16                             | 2                            | 0                                  | 2                            | 0                     | 0               |  |
| Monterey        | 388                            | 326                          | 21                                 | 46                           | 0                     | 259             |  |
| Napa            | 186                            | 183                          | 11                                 | 168                          | 0                     | 4               |  |
| Nevada          | 180                            | 157                          | 16                                 | 113                          | 2                     | 26              |  |
| Orange          | 2,643                          | (i) 0                        | (i)                                | (i)                          | (i)                   | (i)             |  |
| Placer          | 390                            | 168                          | 12                                 | 155                          | 0                     | 1               |  |
| Plumas          | 63                             | 60                           | 3                                  | 47                           | 0                     | 10              |  |
| Riverside       | 2,343                          | 3,299                        | 387                                | 1,644                        | 0                     | 1,268           |  |
| Sacramento      | 1,361                          | 803                          | 22                                 | 780                          | 0                     | 1               |  |
| San Benito      | 37                             | 39                           | 6                                  | 30                           | 0                     | 3               |  |
| San Bernardino  | 2,264                          | 2,175                        | 451                                | 1,686                        | 4                     | 34              |  |
| San Diego       | 3,167                          | 1,971                        | 188                                | 1,451                        | 0                     | 332             |  |
| San Francisco   | 1,063                          | 710                          | 17                                 | 0                            | 0                     | 693             |  |
| San Joaquin     | 767                            | 592                          | 39                                 | 397                          | 1                     | 156             |  |
| San Luis Obispo | 349                            | 332                          | 34                                 | 0                            | 0                     | 298             |  |
| San Mateo       | 996                            | 781                          | 25                                 | 506                          | 0                     | 250             |  |
| Santa Barbara   | 534                            | 444                          | 33                                 | 410                          | 0                     | 1               |  |
| Santa Clara     | 1,948                          | 1,812                        | 6                                  | 60                           | 0                     | 1,746           |  |
| Santa Cruz      | 302                            | 293                          | 21                                 | 267                          | 0                     | 5               |  |
| Shasta          | 327                            | 36                           | 32                                 | 4                            | 0                     | 0               |  |
|                 | U                              |                              |                                    | •                            | •                     |                 |  |

## Probate (Estates, Guardianships, and Conservatorships)— Method of Disposition, by County

Superior Courts
Table 12c

Fiscal Year 2010-11

|            |                                | Before Trial                 |                                    |                                     | After T               | rial            |
|------------|--------------------------------|------------------------------|------------------------------------|-------------------------------------|-----------------------|-----------------|
| COUNTY     | Total<br>Filings<br><i>(A)</i> | Total<br>Dispositions<br>(B) | Dismissals and<br>Transfers<br>(C) | Other<br>Before Trial<br><i>(D)</i> | By Jury<br><i>(E)</i> | By Court<br>(F) |
| STATEWIDE  | 42,453                         | 33,631                       | 2,710                              | 12,850                              | 9                     | 18,063          |
| Sierra     | 9                              | (i)                          | (i)                                | (i)                                 | 0                     | 0               |
| Siskiyou   | 107                            | 134                          | 3                                  | 131                                 | 0                     | 0               |
| Solano     | 558                            | 223                          | 178                                | 0                                   | 1                     | 44              |
| Sonoma     | 754                            | 693                          | 35                                 | 658                                 | 0                     | 0               |
| Stanislaus | 485                            | 253                          | 30                                 | 220                                 | 0                     | 3               |
| Sutter     | 166                            | 145                          | 16                                 | 129                                 | 0                     | 0               |
| Tehama     | 124                            | 90                           | 6                                  | 84                                  | 0                     | 0               |
| Trinity    | 28                             | 28                           | 1                                  | 24                                  | 0                     | 3               |
| Tulare     | 451                            | 360                          | 13                                 | 4                                   | 0                     | 343             |
| Tuolumne   | 119                            | 113                          | 10                                 | 7                                   | 0                     | 96              |
| Ventura    | 850                            | 705                          | 40                                 | 70                                  | 0                     | 595             |
| Yolo       | 231                            | 161                          | 14                                 | 147                                 | 0                     | 0               |
| Yuba       | 110                            | 106                          | 17                                 | 88                                  | 0                     | 1               |

#### Column Key:

(C)–(F) The total of the manner of disposition categories may not add up to (B) because not all courts were able to submit complete data for all manner of disposition data elements.

(C) Includes other dismissals and transfers and cases dismissed for lack of prosecution.

(D) Includes summary judgments and all other judgments before trial.

#### Notes:

(i) Incomplete data; reports were submitted for less than a full year.

|                 |                  |                    | Stage of Case at Disp | osition          |
|-----------------|------------------|--------------------|-----------------------|------------------|
| COUNTY          | Total<br>Filings | Total Dispositions | Before<br>Hearing     | After<br>Hearing |
| COOKIT          | (A)              | (B)                | (C)                   | (D)              |
| STATEWIDE       | 17,852           | 15,664             | 4,518                 | 11,146           |
| Alameda         | 961              | 898                | 238                   | 660              |
| Alpine          | 0                | 0                  | 0                     | 0                |
| Amador          | 111              | 98                 | 2                     | 96               |
| Butte           | 57               | 37                 | 2                     | 35               |
| Calaveras       | 18               | 13                 | 1                     | 12               |
| Colusa          | 0                | 0                  | 0                     | 0                |
| Contra Costa    | 330              | 209                | 56                    | 153              |
| Del Norte       | 80               | 14                 | 13                    | 1                |
| El Dorado       | 45               | 35                 | 0                     | 35               |
| Fresno          | 312              | 81                 | 59                    | 22               |
| Glenn           | 3                | 0                  | 0                     | 0                |
| Humboldt        | 197              | 205                | 24                    | 181              |
| Imperial        | 73               | 85                 | 84                    | 1                |
| Inyo            | 1                | 1                  | 0                     | 1                |
| Kern            | 957              | 898                | 16                    | 882              |
| Kings           | 168              | 118                | 96                    | 22               |
| Lake            | 58               | 12                 | 4                     | 8                |
| Lassen          | 8                | 5                  | 5                     | 0                |
| Los Angeles     | 2,816            | 3,208              | 1,202                 | 2,006            |
| Madera          | 57               | 8                  | 1                     | 7                |
| Marin           | 199              | 160                | 134                   | 26               |
| Mariposa        | 3                | 14                 | 0                     | 14               |
| Mendocino       | 17               | 14                 | 14                    | 0                |
| Merced          | 16               | 11                 | 11                    | 0                |
| Modoc           | 6                | 5                  | 0                     | 5                |
| Mono            | 0                | 0                  | 0                     | 0                |
| Monterey        | 74               | 60                 | 4                     | 56               |
| Napa            | 115              | 106                | 21                    | 85               |
| Nevada          | 19               | 8                  | 4                     | 4                |
| Orange          | 1,343            | (i) 0              | (i)                   | (i)              |
| Placer          | 181              | 11                 | 1                     | 10               |
| Plumas          | 5                | 4                  | 1                     | 3                |
| Riverside       | 149              | 120                | 50                    | 70               |
| Sacramento      | 1,147            | 1,275              | 656                   | 619              |
| San Benito      | 1                | 1                  | 0                     | 1                |
| San Bernardino  | 718              | 698                | 113                   | 585              |
| San Diego       | 749              | 937                | 34                    | 903              |
| San Francisco   | 2,457            | 2,499              | 410                   | 2,089            |
| San Joaquin     | 775              | 690                | 402                   | 288              |
| San Luis Obispo | 793              | 763                | 173                   | 590              |
| San Mateo       | 159              | 83                 | 20                    | 63               |
| Santa Barbara   | 236              | 220                | 52                    | 168              |
| Santa Clara     | 765              | 676                | 327                   | 349              |
| Santa Cruz      | 55               | 60                 | 12                    | 48               |
| Shasta          | 14               | 10                 | 1                     | 9                |
|                 |                  |                    |                       |                  |

|            |                                |                                     | Stage of Case at Dispo          | osition                 |
|------------|--------------------------------|-------------------------------------|---------------------------------|-------------------------|
| COUNTY     | Total<br>Filings<br><i>(A)</i> | Total<br>Dispositions<br><i>(B)</i> | Before<br>Hearing<br><i>(C)</i> | After<br>Hearing<br>(D) |
| STATEWIDE  | 17,852                         | 15,664                              | 4,518                           | 11,146                  |
| Sierra     | 0                              | (i)                                 | (i)                             | 0                       |
| Siskiyou   | 7                              | 4                                   | 1                               | 3                       |
| Solano     | 128                            | 164                                 | 29                              | 135                     |
| Sonoma     | 395                            | 339                                 | 83                              | 256                     |
| Stanislaus | 118                            | 0                                   | 0                               | 0                       |
| Sutter     | 87                             | 69                                  | 5                               | 64                      |
| Tehama     | 17                             | 0                                   | 0                               | 0                       |
| Trinity    | 4                              | 0                                   | 0                               | 0                       |
| Tulare     | 259                            | 189                                 | 5                               | 184                     |
| Tuolumne   | 21                             | 14                                  | 4                               | 10                      |
| Ventura    | 467                            | 444                                 | 148                             | 296                     |
| Yolo       | 64                             | 41                                  | 0                               | 41                      |
| Yuba       | 37                             | 50                                  | 0                               | 50                      |

(C)–(D) The total of the manner of disposition categories may not add up to (B) because not all courts were able to submit complete data for all manner of disposition data elements.

(D) After Hearing includes jury trials.

#### Notes:

(i) Incomplete data; reports were submitted for less than a full year.

# Civil and Criminal Appeals—Stage of Case at Disposition, by County Superior Courts Fiscal Year 2010–11 Table 12e

|                 |                                |                                     | Stage of Case at Disp           | osition                        |
|-----------------|--------------------------------|-------------------------------------|---------------------------------|--------------------------------|
| COUNTY          | Total<br>Filings<br><i>(A)</i> | Total<br>Dispositions<br><i>(B)</i> | Before<br>Hearing<br><i>(C)</i> | After<br>Hearing<br><i>(D)</i> |
| STATEWIDE       | 5,145                          | 5,195                               | 2,456                           | 2,739                          |
| Alameda         | 124                            | 139                                 | 63                              | 76                             |
| Alpine          | 0                              | 0                                   | 0                               | 0                              |
| Amador          | 7                              | 4                                   | 0                               | 4                              |
| Butte           | 17                             | 22                                  | 8                               | 14                             |
| Calaveras       | 6                              | 8                                   | 1                               | 7                              |
| Colusa          | 0                              | 0                                   | 0                               | 0                              |
| Contra Costa    | 162                            | 98                                  | 26                              | 72                             |
| Del Norte       | 3                              | 3                                   | 0                               | 3                              |
| El Dorado       | 13                             | 10                                  | 3                               | 7                              |
| Fresno          | 31                             | 50                                  | 1                               | 49                             |
| Glenn           | 0                              | 0                                   | 0                               | 0                              |
| Humboldt        | 19                             | 24                                  | 14                              | 10                             |
| Imperial        | 49                             | 69                                  | 38                              | 31                             |
| Inyo            | 12                             | 4                                   | 4                               | 0                              |
| Kern            | 130                            | 216                                 | 0                               | 216                            |
| Kings           | 13                             | 0                                   | 0                               | 0                              |
| Lake            | 9                              | 4                                   | 2                               | 2                              |
| Lassen          | 11                             | 9                                   | 9                               | 0                              |
| Los Angeles     | 1,342                          | 1,548                               | 788                             | 760                            |
| Madera          | 8                              | 15                                  | 6                               | 9                              |
| Marin           | 84                             | 137                                 | 13                              | 124                            |
| Mariposa        | 10                             | 2                                   | 0                               | 2                              |
| Mendocino       | 10                             | 10                                  | 5                               | 5                              |
| Merced          | 27                             | 31                                  | 18                              | 13                             |
| Modoc           | 1                              | 0                                   | 0                               | 0                              |
| Mono            | 11                             | 1                                   | 0                               | 1                              |
| Monterey        | 53                             | 11                                  | 11                              | 0                              |
| Napa            | 44                             | 25                                  | 9                               | 16                             |
| Nevada          | 15                             | 17                                  | 9                               | 8                              |
| Orange          | 390                            | 301                                 | 173                             | 128                            |
| Placer          | 32                             | 17                                  | 0                               | 17                             |
| Plumas          | 1                              | 0                                   | 0                               | 0                              |
| Riverside       | 321                            | 363                                 | 195                             | 168                            |
| Sacramento      | 258                            | 221                                 | 113                             | 108                            |
| San Benito      | 4                              | 0                                   | 0                               | 0                              |
| San Bernardino  | 559                            | 262                                 | 91                              | 171                            |
| San Diego       | 388                            | 666                                 | 552                             | 114                            |
| San Francisco   | 135                            | 264                                 | 9                               | 255                            |
| San Joaquin     | 64                             | 71                                  | 30                              | 41                             |
| San Luis Obispo | 29                             | 11                                  | 6                               | 5                              |
| San Mateo       | 66                             | 34                                  | 13                              | 21                             |
| Santa Barbara   | 28                             | 0                                   | 0                               | 0                              |
| Santa Clara     | 227                            | 143                                 | 50                              | 93                             |
| Santa Cruz      | 39                             | 34                                  | 12                              | 22                             |
| Shasta          | 26                             | 11                                  | 2                               | 9                              |
| Onusta          | 20                             | - 11                                | 2                               | 9                              |

## Civil and Criminal Appeals—Stage of Case at Disposition, by County Superior Courts Fiscal Year 2010–11 Table 12e

|            |                                |                                     | Stage of Case at Disposition |                         |
|------------|--------------------------------|-------------------------------------|------------------------------|-------------------------|
| COUNTY     | Total<br>Filings<br><i>(A)</i> | Total<br>Dispositions<br><i>(B)</i> | Before<br>Hearing<br>(C)     | After<br>Hearing<br>(D) |
| STATEWIDE  | 5,145                          | 5,195                               | 2,456                        | 2,739                   |
| Sierra     | 2                              | 1                                   | 1                            | 0                       |
| Siskiyou   | 10                             | 2                                   | 1                            | 1                       |
| Solano     | 76                             | 4                                   | 2                            | 2                       |
| Sonoma     | 40                             | 37                                  | 10                           | 27                      |
| Stanislaus | 28                             | 91                                  | 82                           | 9                       |
| Sutter     | 3                              | 2                                   | 1                            | 1                       |
| Tehama     | 13                             | 9                                   | 9                            | 0                       |
| Trinity    | 2                              | 2                                   | 2                            | 0                       |
| Tulare     | 42                             | 29                                  | 5                            | 24                      |
| Tuolumne   | 20                             | 18                                  | 8                            | 10                      |
| Ventura    | 106                            | 118                                 | 48                           | 70                      |
| Yolo       | 22                             | 22                                  | 13                           | 9                       |
| Yuba       | 3                              | 5                                   | 0                            | 5                       |

#### Column Key:

(C)–(D) The total of the manner of disposition categories may not add up to (B) because not all courts were able to submit complete data for all manner of disposition data elements.

## Notes:

(i) Incomplete data; reports were submitted for less than a full year.

|                 |         |              | Stage of Case at Disp | osition |
|-----------------|---------|--------------|-----------------------|---------|
|                 | Total   | Total        | Before                | After   |
| COUNTY          | Filings | Dispositions | Hearing               | Hearing |
|                 | (A)     | (B)          | (C)                   | (D)     |
| STATEWIDE       | 8,767   | 7,125        | 6,491                 | 634     |
| Alameda         | 203     | 33           | 33                    | 0       |
| Alpine          | 0       | 0            | 0                     | 0       |
| Amador          | 12      | 11           | 0                     | 11      |
| Butte           | 92      | 89           | 84                    | 5       |
| Calaveras       | 0       | 0            | 0                     | 0       |
| Colusa          | 0       | 0            | 0                     | 0       |
| Contra Costa    | 171     | 111          | 106                   | 5       |
| Del Norte       | 158     | 186          | 182                   | 4       |
| El Dorado       | 6       | 0            | 0                     | 0       |
| Fresno          | 441     | 347          | 343                   | 4       |
| Glenn           | 7       | 0            | 0                     | 0       |
| Humboldt        | 86      | 86           | 74                    | 12      |
| Imperial        | 113     | 103          | 103                   | 0       |
| Inyo            | 3       | 0            | 0                     | 0       |
| Kern            | 624     | 648          | 648                   | 0       |
| Kings           | 456     | 503          | 500                   | 3       |
| Lake            | 0       | 0            | 0                     | 0       |
| Lassen          | 116     | 111          | 109                   | 2       |
| Los Angeles     | 929     | 0            | 0                     | 0       |
| Madera          | 27      | 24           | 23                    | 1       |
| Marin           | 107     | 110          | 110                   | 0       |
| Mariposa        | 4       | 5            | 5                     | 0       |
| Mendocino       | 18      | 19           | 19                    | 0       |
| Merced          | 4       | 3            | 0                     | 3       |
| Modoc           | 1       | 1            | 1                     | 0       |
| Mono            | 3       | 0            | 0                     | 0       |
| Monterey        | 411     | 381          | 381                   | 0       |
| Napa            | 42      | 45           | 45                    | 0       |
| Nevada          | 6       | 7            | 7                     | 0       |
| Orange          | 399     | 388          | 2                     | 386     |
| Placer          | 58      | 47           | 47                    | 0       |
| Plumas          | 1       | 1            | 1                     | 0       |
| Riverside       | 538     | 509          | 509                   | 0       |
| Sacramento      | 757     | 841          | 806                   | 35      |
| San Benito      | 0       | 0            | 0                     | 0       |
| San Bernardino  | 512     | 418          | 418                   | 0       |
| San Diego       | 551     | 606          | 602                   | 4       |
| San Francisco   | 229     | 148          | 145                   | 3       |
| San Joaquin     | 244     | 261          | 261                   | 0       |
| San Luis Obispo | 231     | 213          | 213                   | 0       |
| San Mateo       | 0       | 0            | 0                     | 0       |
| Santa Barbara   | 105     | 91           | 87                    | 4       |
| Santa Clara     | 431     | 289          | 273                   | 16      |
| Santa Cruz      | 0       | 0            | 0                     | 0       |
| Shasta          | 80      | 87           | 81                    | 6       |
| J               | - 00    | - 01         |                       | - 0     |

|            |         | _            | Stage of Case at Disposition |         |  |
|------------|---------|--------------|------------------------------|---------|--|
|            | Total   | Total        | Before                       | After   |  |
| COUNTY     | Filings | Dispositions | Hearing                      | Hearing |  |
| -          | (A)     | (B)          | (C)                          | (D)     |  |
| STATEWIDE  | 8,767   | 7,125        | 6,491                        | 634     |  |
| Sierra     |         |              |                              |         |  |
| Siskiyou   | 6       | 7            | 7                            | 0       |  |
| Solano     | 244     | 111          | 25                           | 86      |  |
| Sonoma     | 52      | 70           | 60                           | 10      |  |
| Stanislaus | 71      | 0            | 0                            | 0       |  |
| Sutter     | 15      | 11           | 11                           | 0       |  |
| Tehama     | 27      | 26           | 26                           | 0       |  |
| Trinity    | 2       | 0            | 0                            | 0       |  |
| Tulare     | 109     | 100          | 100                          | 0       |  |
| Tuolumne   | 42      | 46           | 12                           | 34      |  |
| Ventura    | 0       | 0            | 0                            | 0       |  |
| Yolo       | 2       | 1            | 1                            | 0       |  |
| Yuba       | 21      | 31           | 31                           | 0       |  |

(C)–(D) The total of the manner of disposition categories may not add up to (B) because not all courts were able to submit complete data for all manner of disposition data elements.

#### Notes:

(i) Incomplete data; reports were submitted for less than a full year.

**Superior Courts** 

Table 13a

# Authorized Judicial Positions and Judicial Position Equivalents, by County

Fiscal Year 2010-11

Judicial Positions as of June 30, 2011

|                 | Subordinate Judicial Officers |        |       |               |          | Judicial<br>Position |
|-----------------|-------------------------------|--------|-------|---------------|----------|----------------------|
| COUNTY          | Total                         | Judges | Total | Commissioners | Referees | Equivalents          |
|                 | (A)                           | (B)    | (C)   | (D)           | (E)      | (F)                  |
| STATEWIDE       | 2,022.2                       | 1,662  | 360.2 | 333.0         | 27.3     | 2,120.9              |
| Alameda         | 85.0                          | 72     | 13.0  | 13.0          |          | 90.2                 |
| Alpine          | 2.3                           | 2      | 0.3   | 0.3           |          | 2.3                  |
| Amador          | 2.3                           | 2      | 0.3   | 0.3           |          | 3.0                  |
| Butte           | 14.0                          | 12     | 2.0   | 2.0           |          | 14.6                 |
| Calaveras       | 2.3                           | 2      | 0.3   | 0.3           |          | 3.0                  |
| Colusa          | 2.3                           | 2      | 0.3   | 0.3           |          | 2.2                  |
| Contra Costa    | 47.0                          | 39     | 8.0   | 8.0           |          | 49.4                 |
| Del Norte       | 3.8                           | 3      | 0.8   | 0.8           |          | 3.3                  |
| El Dorado       | 9.0                           | 8      | 1.0   | 1.0           |          | 10.4                 |
| Fresno          | 53.0                          | 46     | 7.0   | 7.0           |          | 52.7                 |
| Glenn           | 2.3                           | 2      | 0.3   | 0.3           |          | 2.4                  |
| Humboldt        | 8.0                           | 7      | 1.0   | 1.0           |          | 8.9                  |
| Imperial        | 11.4                          | 10     | 1.4   | 0.4           | 1.0      | 11.5                 |
| Inyo            | 2.3                           | 2      | 0.3   | 0.3           |          | 2.8                  |
| Kern            | 46.0                          | 39     | 7.0   | 6.0           | 1.0      | 42.6                 |
| Kings           | 9.5                           | 8      | 1.5   | 1.5           |          | 10.1                 |
| Lake            | 4.8                           | 4      | 8.0   | 0.8           |          | 6.1                  |
| Lassen          | 2.3                           | 2      | 0.3   | 0.3           |          | 3.2                  |
| Los Angeles     | 586.3                         | 455    | 131.3 | 117.0         | 14.3     | 606.1                |
| Madera          | 10.3                          | 10     | 0.3   | 0.3           |          | 11.0                 |
| Marin           | 14.5                          | 10     | 4.5   | 4.0           | 0.5      | 14.7                 |
| Mariposa        | 2.3                           | 2      | 0.3   | 0.3           |          | 2.5                  |
| Mendocino       | 8.4                           | 8      | 0.4   | 0.4           |          | 8.3                  |
| Merced          | 14.0                          | 11     | 3.0   | 3.0           |          | 14.1                 |
| Modoc           | 2.3                           | 2      | 0.3   | 0.3           |          | 2.3                  |
| Mono            | 2.3                           | 2      | 0.3   | 0.3           |          | 2.1                  |
| Monterey        | 22.2                          | 20     | 2.2   | 2.2           |          | 21.9                 |
| Napa            | 8.0                           | 6      | 2.0   | 2.0           |          | 8.1                  |
| Nevada          | 7.6                           | 6      | 1.6   | 1.6           |          | 8.8                  |
| Orange          | 145.0                         | 118    | 27.0  | 27.0          |          | 158.0                |
| Placer          | 16.5                          | 12     | 4.5   | 4.0           | 0.5      | 16.4                 |
| Plumas          | 2.3                           | 2      | 0.3   | 0.3           |          | 2.7                  |
| Riverside       | 83.0                          | 65     | 18.0  | 18.0          |          | 98.2                 |
| Sacramento      | 78.5                          | 66     | 12.5  | 6.0           | 6.5      | 82.8                 |
| San Benito      | 2.5                           | 2      | 0.5   | 0.5           |          | 3.0                  |
| San Bernardino  | 91.0                          | 78     | 13.0  | 13.0          |          | 90.9                 |
| San Diego       | 154.0                         | 130    | 24.0  | 24.0          |          | 169.1                |
| San Francisco   | 65.0                          | 52     | 13.0  | 13.0          |          | 68.3                 |
| San Joaquin     | 36.5                          | 32     | 4.5   | 4.0           | 0.5      | 37.7                 |
| San Luis Obispo | 15.0                          | 12     | 3.0   | 3.0           |          | 15.6                 |
| San Mateo       | 33.0                          | 26     | 7.0   | 7.0           |          | 35.5                 |
| Santa Barbara   | 24.0                          | 21     | 3.0   | 3.0           |          | 24.9                 |
| Santa Clara     | 89.0                          | 79     | 10.0  | 10.0          |          | 91.4                 |
| Santa Cruz      | 13.5                          | 10     | 3.5   | 2.5           | 1.0      | 13.9                 |
| Shasta          | 13.0                          | 11     | 2.0   | 2.0           |          | 13.9                 |
|                 |                               |        |       |               |          |                      |

## Authorized Judicial Positions and Judicial Position Equivalents, by County

Superior Courts
Table 13a

Fiscal Year 2010-11

|            |                     | Judicial<br>Position |              |                   |                 |                 |
|------------|---------------------|----------------------|--------------|-------------------|-----------------|-----------------|
| COUNTY     | Total<br><i>(A)</i> | Judges<br><i>(B)</i> | Total<br>(C) | Commissioners (D) | Referees<br>(E) | Equivalents (F) |
| STATEWIDE  | 2,022.2             | 1,662                | 360.2        | 333.0             | 27.3            | 2,120.9         |
| Sierra     | 2.3                 | 2                    | 0.3          | 0.3               |                 | 2.2             |
| Siskiyou   | 5.0                 | 4                    | 1.0          | 1.0               |                 | 5.3             |
| Solano     | 24.0                | 21                   | 3.0          | 3.0               |                 | 25.1            |
| Sonoma     | 24.0                | 21                   | 3.0          | 3.0               |                 | 24.9            |
| Stanislaus | 26.0                | 23                   | 3.0          | 3.0               |                 | 24.0            |
| Sutter     | 5.3                 | 5                    | 0.3          | 0.3               |                 | 5.9             |
| Tehama     | 4.3                 | 4                    | 0.3          | 0.3               |                 | 4.6             |
| Trinity    | 2.3                 | 2                    | 0.3          | 0.3               |                 | 2.4             |
| Tulare     | 25.0                | 21                   | 4.0          | 3.0               | 1.0             | 24.6            |
| Tuolumne   | 4.8                 | 4                    | 0.8          | 0.8               |                 | 4.8             |
| Ventura    | 33.0                | 29                   | 4.0          | 4.0               |                 | 37.4            |
| Yolo       | 13.4                | 11                   | 2.4          | 1.4               | 1.0             | 13.0            |
| Yuba       | 5.3                 | 5                    | 0.3          | 0.3               |                 | 5.7             |

## Column Key:

(C) Sum of (D) + (E.) Total may not match exactly because of rounding caused by fractional commissioner and referee positions.

(F) Reflects authorized judicial positions adjusted for vacancies, assistance rendered by the court, and assistance received by the court from assigned judges, temporary judges, commissioners, and referees.

# Judicial Position Equivalents, by County Fiscal Year 2010–11

| Permanent Resources as of June 30, 2011 |        | e 30, 2011    | Days in  | Judicial  |                        |                        |                         |
|---|--------|---------------|----------|-----------|------------------------|------------------------|-------------------------|
| COUNTY                                  | Judges | Commissioners | Referees | Vacancies | Assistance<br>Received | Assistance<br>Rendered | Position<br>Equivalents |
| OT A TEMUDE                             | (A)    | (B)           | (C)      | (D)       | (E)                    | (F)                    | (G)                     |
| STATEWIDE                               | 1,662  | 333.0         | 27.3     | 19,938    | 45,126                 | 714                    | 2,120.9                 |
| Alameda                                 | 72     | 13.0          |          | 212       | 1,496                  | 6                      | 90.2                    |
| Alpine                                  | 2      | 0.3           |          |           | 10                     | 21                     | 2.3                     |
| Amador                                  | 2      | 0.3           |          |           | 179                    | 6                      | 3.0                     |
| Butte                                   | 12     | 2.0           |          | 248       | 407                    | 19                     | 14.6                    |
| Calaveras                               | 2      | 0.3           |          |           | 172                    |                        | 3.0                     |
| Colusa                                  | 2      | 0.3           |          | 119       | 104                    |                        | 2.2                     |
| Contra Costa                            | 39     | 8.0           |          | 323       | 913                    |                        | 49.4                    |
| Del Norte                               | 3      | 0.8           |          | 248       | 134                    |                        | 3.3                     |
| El Dorado                               | 8      | 1.0           |          | 55        | 399                    |                        | 10.4                    |
| Fresno                                  | 46     | 7.0           |          | 1,045     | 969                    |                        | 52.7                    |
| Glenn                                   | 2      | 0.3           |          |           | 25                     | 1                      | 2.4                     |
| Humboldt                                | 7      | 1.0           |          |           | 228                    | 1                      | 8.9                     |
| Imperial                                | 10     | 0.4           | 1.0      | 353       | 392                    |                        | 11.5                    |
| Inyo                                    | 2      | 0.3           |          |           | 118                    | 4                      | 2.8                     |
| Kern                                    | 39     | 6.0           | 1.0      | 907       | 74                     |                        | 42.6                    |
| Kings                                   | 8      | 1.5           |          | 248       | 395                    | 1                      | 10.1                    |
| Lake                                    | 4      | 0.8           |          |           | 331                    |                        | 6.1                     |
| Lassen                                  | 2      | 0.3           |          | 106       | 336                    |                        | 3.2                     |
| Los Angeles                             | 455    | 117.0         | 14.3     | 1,420     | 6,626                  | 273                    | 606.1                   |
| Madera                                  | 10     | 0.3           |          | 367       | 538                    |                        | 11.0                    |
| Marin                                   | 10     | 4.0           | 0.5      | 249       | 293                    |                        | 14.7                    |
| Mariposa                                | 2      | 0.3           |          |           | 47                     |                        | 2.5                     |
| Mendocino                               | 8      | 0.4           |          | 186       | 168                    |                        | 8.3                     |
| Merced                                  | 11     | 3.0           |          | 496       | 517                    |                        | 14.1                    |
| Modoc                                   | 2      | 0.3           |          |           | 3                      | 8                      | 2.3                     |
| Mono                                    | 2      | 0.3           |          | 125       | 82                     |                        | 2.1                     |
| Monterey                                | 20     | 2.2           |          | 328       | 315                    | 67                     | 21.9                    |
| Napa                                    | 6      | 2.0           |          | 27        | 58                     | 0.                     | 8.1                     |
| Nevada                                  | 6      | 1.6           |          | 21        | 312                    |                        | 8.8                     |
| Orange                                  | 118    | 27.0          |          | 396       | 3,659                  | 30                     | 158.0                   |
| Placer                                  | 12     | 4.0           | 0.5      | 496       | 467                    | 00                     | 16.4                    |
| Plumas                                  | 2      | 0.3           | 0.0      | 100       | 105                    | 2                      | 2.7                     |
| Riverside                               | 65     | 18.0          |          | 2,201     | 5,976                  | _                      | 98.2                    |
| Sacramento                              | 66     | 6.0           | 6.5      | 1,983     | 3,038                  |                        | 82.8                    |
| San Benito                              | 2      | 0.5           | 0.0      | 1,000     | 136                    |                        | 3.0                     |
| San Bernardino                          | 78     | 13.0          |          | 2,202     | 2,174                  |                        | 90.9                    |
| San Diego                               | 130    | 24.0          |          | 242       | 3,987                  |                        | 169.1                   |
| San Francisco                           | 52     | 13.0          |          | 203       | 1,014                  | 2                      | 68.3                    |
| San Joaquin                             | 32     | 4.0           | 0.5      | 860       | 1,158                  | 2                      | 37.7                    |
| San Luis Obispo                         | 12     | 3.0           | 0.5      | 800       | 1,156                  | 1                      | 15.6                    |
| •                                       |        |               |          | 257       |                        | 1                      |                         |
| San Mateo                               | 26     | 7.0           |          | 257       | 889                    |                        | 35.5                    |
| Santa Barbara                           | 21     | 3.0           |          | 17        | 238                    | 405                    | 24.9                    |
| Santa Clara                             | 79     | 10.0          | 4.0      | 974       | 1,684                  | 125                    | 91.4                    |
| Santa Cruz                              | 10     | 2.5           | 1.0      | 32        | 128                    | 4                      | 13.9                    |
| Shasta                                  | 11     | 2.0           |          | 248       | 471                    | 12                     | 13.9                    |

|            | Permanent Resources as of June 30, 2011 |                   |                 | Days in Fiscal Year 2010–11 |                               |                               | Judicial                       |
|------------|---|-------------------|-----------------|-----------------------------|-------------------------------|-------------------------------|--------------------------------|
| COUNTY     | Judges<br>(A)                           | Commissioners (B) | Referees<br>(C) | Vacancies<br>(D)            | Assistance<br>Received<br>(E) | Assistance<br>Rendered<br>(F) | Position<br>Equivalents<br>(G) |
| STATEWIDE  | 1,662                                   | 333.0             | 27.3            | 19,938                      | 45,126                        | 714                           | 2,120.9                        |
| Sierra     | 2                                       | 0.3               |                 |                             | 19                            | 46                            | 2.2                            |
| Siskiyou   | 4                                       | 1.0               |                 |                             | 75                            |                               | 5.3                            |
| Solano     | 21                                      | 3.0               |                 | 373                         | 639                           | 1                             | 25.1                           |
| Sonoma     | 21                                      | 3.0               |                 | 425                         | 654                           |                               | 24.9                           |
| Stanislaus | 23                                      | 3.0               |                 | 698                         | 207                           |                               | 24.0                           |
| Sutter     | 5                                       | 0.3               |                 |                             | 160                           |                               | 5.9                            |
| Tehama     | 4                                       | 0.3               |                 |                             | 67                            | 1                             | 4.6                            |
| Trinity    | 2                                       | 0.3               |                 |                             | 55                            | 20                            | 2.4                            |
| Tulare     | 21                                      | 3.0               | 1.0             | 617                         | 592                           | 63                            | 24.6                           |
| Tuolumne   | 4                                       | 0.8               |                 | 124                         | 146                           |                               | 4.8                            |
| Ventura    | 29                                      | 4.0               |                 | 32                          | 1,114                         |                               | 37.4                           |
| Yolo       | 11                                      | 1.4               | 1.0             | 359                         | 258                           |                               | 13.0                           |
| Yuba       | 5                                       | 0.3               |                 | 116                         | 220                           |                               | 5.7                            |

- (D) Number of working days during the fiscal year that were not utilized because of an unfilled judge position.
- (E) Assistance received from assigned judges, temporary commissioners and referees, and attorneys acting as temporary judges.
- (F) Assistance rendered to other trial courts or appellate courts.
- (G) (A) + (B) + (C) + [ (- D + E F)/ 248]. There were 248 available working days in Fiscal Year 2010–11. The 50 new judgeships authorized by Assembly Bill 159, effective January 2008, are included in (A.) With the positions unfilled pending funding approval by the Legislature, they are considered vacant and counted in column (D) and therefore not counted in (G.)