

Meeting

July 17, 2015

1926


### Call to Order and Roll Call

- Chair Call to Order and Opening Comments
- Roll Call
  - Trial Court Facility Modification Advisory
     Committee Chair
  - Trial Court Facility Modification Advisory Committee Members
  - Real Estate and Facility Management
  - Capital Program Staff
  - Guests



### **Consent Calendar**

Minutes from meeting on May 22, 2015



# Action Item 1 List A – Emergency Facility Modification Funding (Priority 1)

- There were 49 new Priority 1 FMs this period
- Total estimated FM Program budget share is \$1,116,044



# Action Item 2 List B – Facility Modifications Less than \$50K (Priority 2)

- There were 166 new FMs Less than \$50K this period
- Total estimated FM Program budget share is \$1,322,178



## Action Item 3 List C – Cost Increases Over \$50K

There were three cost increases in excess of \$50,000, totaling \$744,008, with a total cost increase of \$604,788 to the FM Program Budget.

## Action Item 3 List C - Cost Increases Over \$50K

County	Building	Building ID	FM ID	Original Funded Cost	Current Cost Estimate	Amount of Increase
Los Angeles	Compton Courthouse	19-AG1	FM- 0030727	\$2,974,988	\$3,483,599	\$508,611

**Reason for Increase:** This project was previously funded in FY 2011-2012. Due to fund reversion in June 2015 and additional scope required by the State Fire Marshal to bring the elevator systems up to code, the project requires a total of \$508,611 of additional funding. The State's share of this funding is \$398,987. Shared cost is allocated based on the common and exclusive use per elevator system.

Notes: FM Program budget share is 74.85%



## Action Item 3 List C - Cost Increases Over \$50K

	County	Building	Building ID	FM ID	Original Funded Cost	Current Cost Estimate	Amount of Increase
12 10	Los Angeles	Metropolitan Courthouse	19-T1	FM- 0050342	\$210,000 (FY12-13)	\$162,857 (FY15-16)	\$138,836 (FY15-16)

**Reason for Increase:** This project was previously funded in FY 2012-2013 for \$210,000, however, only \$24,021.09 was expended and the rest reverted. The total project cost is now \$162,857, less the amount that was previously spent, this creates a need of \$138,836 to be funded from FY 2015-2016 for project completion.

**Notes:** FM Program budget share is 100%



## Action Item 3 List C – Cost Increases Over \$50K

County	Building	Building ID	FM ID	Original Funded Cost	Current Cost Estimate	Amount of Increase
Los Angeles	Pasadena Courthouse	19-J1	FM- 0054226	\$13,961	\$110,522	\$96,561

**Reason for Increase:** Cost escalation due to additional emergency remediation efforts.

**Notes:** FM Program budget share 69.35%, therefore cost increase to FM Program budget is \$66,965.



## Action Item 3 Summary of List C – Cost Increases Over \$50k

	FM Number	County	Building	Total Cost Increase to FM Program Budget
U	FM-0030727	Los Angeles	Compton Courthouse	\$398,987
NV.	FM-0050342	Los Angeles	Metropolitan Courthouse	\$138,836
			Pasadena Courthouse	\$66,965
I WILLIAM		Total		\$604,788



# Action Item 4 List D - Facility Modifications Over \$50K

Items 1-23 are recommended for funding

Total estimated amount of FM Program budget share is \$4,502,970



# Action Item 5 List F - Court-Funded Facilities Requests (CFRs) Facility Modifications

- Fresno County Courthouse
  - Fire Suppression System \$20,460



# Discussion Item 1 List E - Funded Facility Modifications On Hold

- 22 FMs on hold pending Project Manager resources and/or county shared cost approval
- Total estimated FM Program budget share is \$8,192,071




# Discussion Item 2 Solano Hall of Justice Flood Protection Project

- FM-0040733
- Phase 1 Study &
  Design Approved
   \$319,759



- Phase 2 in Planning- \$1M+
- Current Status Phase 1 Design pending County Board of Sup for additional funding approval.

## Fairfield Justice Campus Flood Protection



Overview

Past Events

Affected Jurisdictions

Project Definition

Next Steps

Questions & Answers

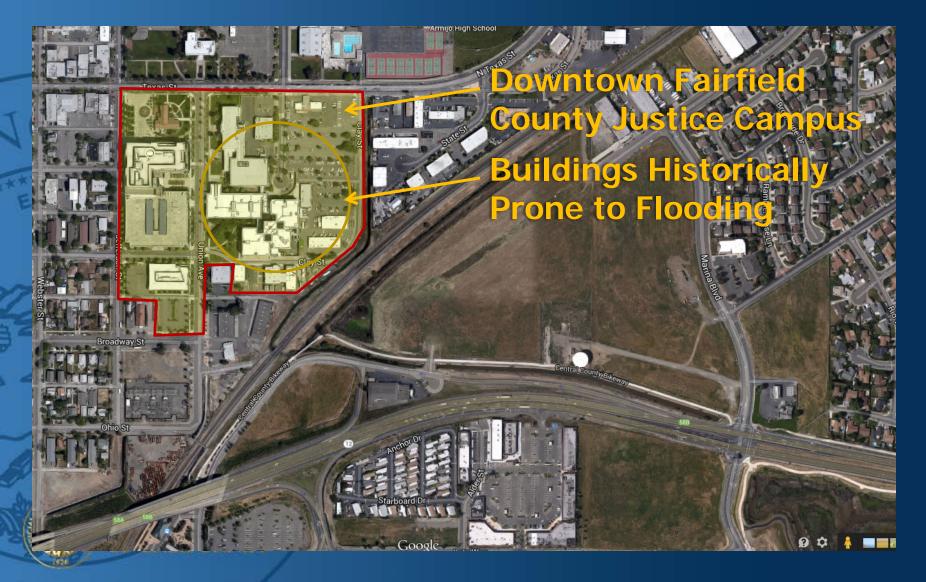


## Overview

- Over the past 3 decades, region had local flooding incidences
- Created by region's geographic location and inadequate storm water infrastructure
- Limited water holding capacities are compounded by storm surges which increase impact to region
- Greatest impact during high-tide conditions combined with westerly storm winds



## Site Area



## **Past Storm Events**

- 6 significant storm events that have impacted region
- Shut down of County and Court's operations
- Loss of use as well & costs to repair damage
- County emergency response facilities and infrastructure compromised/incapacitated



## 2005 Event

County of Solano – Sheriff's Building Fairfield, California



1. South hallway drywall removed.



2. Typical office drywall removal.

County of Solano – Hall of Justice Building Fairfield, California



4. Courtroom 103, wood base removed at Jury Wall.



5. Overall view of hallway behind courtrooms.

## **Study Summary**

#### RECOMMENDATION SUMMARY - SOLANO COUNTY JUSTICE CAMPUS

#### WINZLER & KELLY - 2009

#### LOCAL IMPROVEMENTS

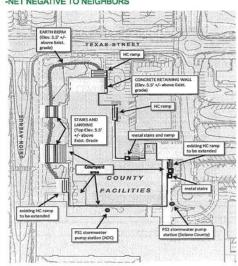
- -DETENTION PONDS
- -PUMP STATION UPGRADES
- -DRAINAGE UPGRADES
- -NET POSITIVE TO COMMUNITY



#### JACOBS - 2011

#### HOJ BUILDING ONLY

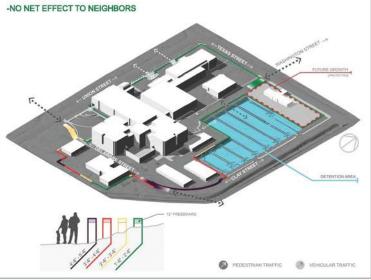
- -5'-6" WALLS
- -NEW STAIRS AND LANDINGS
- -NEW RAMPS
- -NET NEGATIVE TO NEIGHBORS



#### LIONAKIS - 2014

#### PROTECTION OF JUSTICE CAMPUS

- -FLOOD WALLS
- -UNDERGROUND DETENTION
- -NEW PUMPS



Attachment 2

	RELATIVE STUDY OPTION COST MODELS										
Author	Year	Option	Description	Goal	Operations	Orig. Est.	2016 Dollars				
		Alternative 1	New Detention Ponds and New Washington Street Pump Station	Eliminate Ponding	Improved	\$10.1 M*	\$12.2 M				
W&K	2009	2009	Alternative 2	New Detention Ponds and County Pump Station Upgrade	Eliminate Ponding	Improved	\$8.8 M*	\$10.7 M			
1150		Alternative 3	Storm Drain Boxes Upgrade and New Washington Pump Station	Reduce Ponding	Improved	\$17.7 M*	\$21.5 M				
-		Alternative 4	Storm Drain Boxes Upgrade and County Pump Station Upgrade	Reduce Ponding	Improved	\$16.4 M*	\$19.9 M				
Jacobs	2011	HOJ Wall	5.5' wall and berm around HOJ	Protect HOJ	Reduced	\$1.5 M	\$1.9 M				
Lionakis	ie 2014	akis 2014	15 year Wall	Wall of varying height + equal retention volume	Protect Campus	Improved	\$14.2 - 15.1 M	\$14.2 - 15.1 M			
LIGITATION	2014	25 Year Wall	Wall of varying height + equal retention volume	Protect Campus	Improved	\$17.6 - 19.1 M	\$17.6 - 19.1 M				

## **Affected Jurisdictions/Agencies**

- Judicial Council of California,
- City of Fairfield,
- City of Suisun City and
- Solano County
- Union Pacific Railway

### **Actions to date**

- Initiated study and development of potential plan
- Focus group develop to review funding options
- Inter-agency responsibilities identified
- Short and long term options developed



## **Project Definition**

- Phase 1 Walls and Berms
  - \$4 \$5 million estimated total project cost
  - Can begin design immediately
  - 18 -24 month total project delivery
  - Project focused on Fairfield Justice Campus
  - Stakeholders: Solano County, Judicial Council of California
  - Benefits to Solano County Residents using Judicial Campus Functions

## Walls & Berms



CONCEPTUAL RENDERING OF HOJ ENTRANCE

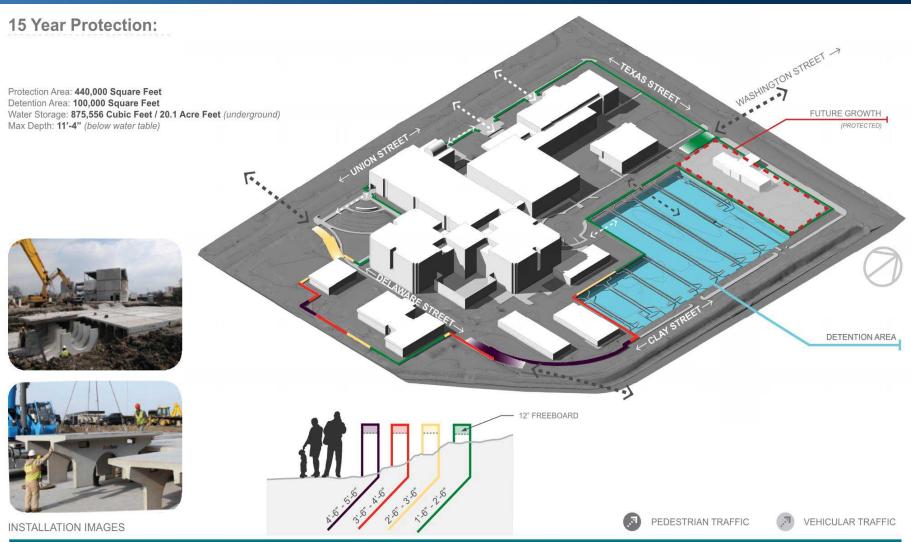


### **Project Definition**

- Phase 2 Onsite/Offsite Detention
  - Onsite Detention facility to hold storm surge waters
    - \$9 \$10 million estimated total project cost
    - Could begin entitlements immediately
    - 24 28 month total project delivery
      - Benefits to Solano County Residents using Judicial Campus Functions as well local property owners adjacent to site
  - Offsite Park/Field Detention Basin
    - \$2 \$2.5 million estimated total project cost
    - Creation of 15 acre-foot storm water storage basin that could function as recreational soccer fields
    - Would require cross jurisdictional support and environmental entitlements as well project study and design
      - 24 36 months



## **Onsite Detention**



WALL HEIGHT & STORAGE CAPACITY STUDY - PRECAST VOLUME AND PROTECTION AREA



### **Actions Taken:**

- Confirmed limited short term funding available
- Storm channels and culverts maintenance/cleanings completed by both City of Fairfield and City of Suisun City
- Requested Union Pacific to review/address maintenance
- Developing survey map of canal heights
- Develop monitoring strategy for new buoy sensors in San Pedro bay
- Finalizing scope for Phase 1 design targeting:
  - Court building
  - Central Plant



## **Next Steps (Phase I)**

- July 2015 Negotiate design and construction document scope
- August 2015 Board of Supervisors to approve design task order
- September 2015 Judicial Council executes task order
- Lionakis schedule as follows
  - September /October 2015 Due diligence & CEQA
  - November 2015/February 2016 Design
  - March/May 2016 Construction drawing and permitting
- June 2016 County BoS & JCC funding discussion/approval
- June/July 2016 County managed bid and contract award
- August 2016 Construction commences





# Action Item 6 Five Year Infrastructure Plan – Deferred Maintenance Request Log

- DOF first required Deferred Maintenance Report in FY 14-15
- To be included in COBCP process
  - Building Name, ROM, Prioritization
  - Current List 2,856
  - Total Value \$2,122,563,000
  - JCC Share of Cost \$1,658,515,000



# Action Item 6 Five Year Infrastructure Plan – Deferred Maintenance Request Log

- Prioritization Methodology
  - Removed vacant & buildings scheduled for surplus
  - System Hierarchy TCFMAC, TCPJAC, CEAC
  - Facility Condition Index
- Approval Process
  - TCFMAC Deferred List
  - CFAC Approved COBCP Document
  - Judicial Council BCP Process



## Action Item 7 – FY 15-16 O&M Spending Plan Per Gov. Budget

Program Need	\$117,617	
Utilities	\$50,428	
Leases	\$16,240	
Insurance	\$1,938	
Routine Maintenance	\$49,011	
Routine Maintenan	ce Allocation	
County	\$7,572	Lease Costs
Delegation	\$4,009	Insurance 2%
Ancillary RM Costs	\$1,539	270
FMU Budget	\$35,891	
JUDICIAL OF CALIFO		

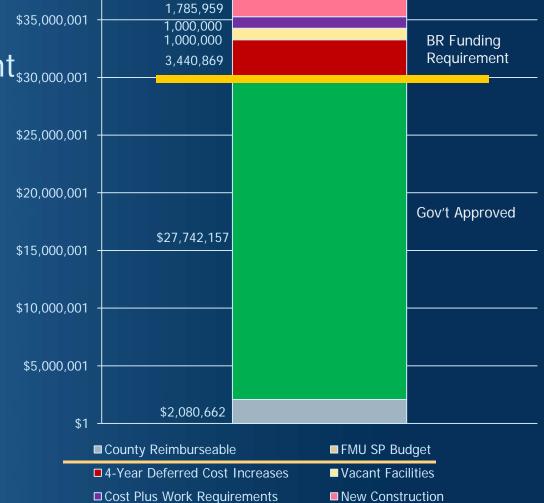
## Action Item 7 – FY 15-16 O&M Spending Plan Per Gov. Budget

Table 2							
Court Facilities Trust Fund							
FY 2015-16 Appropriation Rec	onciliation						
Current Appropriation	121,498,000						
Current Appropriation (Reimb)	(7,000,000)						
Total	114,498,000						
Needed Appropriation	127,620,000						
Needed Appropriation (Reimb)	(10,000,000)						
Total Need	117,620,000						
Difference = Budget Revision (BR)							
Additional Appropriation	6,122,000						
Additional Appropriation (Reimb)	(3,000,000)						
Total	3,122,000						

- Need DOF approved BR of \$3.1M
- Budget Team to submit to DOF
- Timeline
  - Post BCP process
  - Dec/Jan timeframe

## FY 15-16 O&M Spending Plan Per Gov. Budget

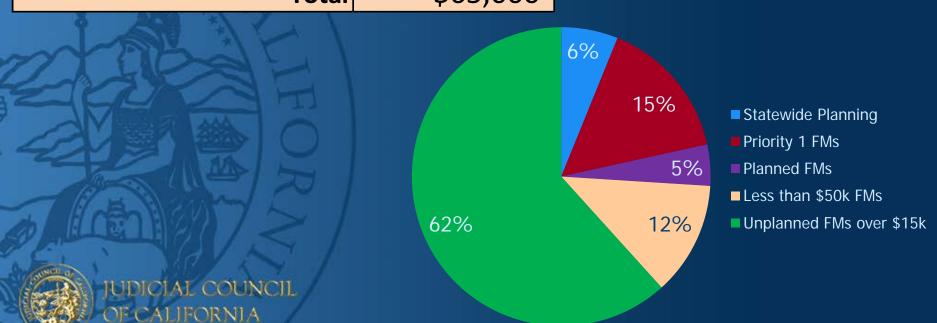
- Change Factors
  - Capital Construction
  - Economic Adjustment \$30,000,001
  - 3% Inflation Factors
- Scope Change
  - PM Cut Back
  - Vacant Bldgs





## FY 15-16 FM Spending Plan

FY 15-16 Projected FM Budget (\$1,000s)					
Statewide Planning	\$4,000				
Priority 1 FMs	\$10,000				
Planned FMs	\$2,900				
Less than \$50k FMs	\$8,000				
Unplanned FMs over \$15k	\$40,100				
Total	\$65,000				



## FY 15-16 FM Spending Plan

	FM Budget	t Category	FM Budget Plan	Historical FFP Allocation	Total Remaining FM Budget
Š	Statewide	Planning	\$4,000,000 6%	\$2,106,909	\$1,893,091
	Priority	1 FMs	\$10,000,000 15%	\$1,072,395	\$8,927,605
A second	Planne	ed FMs	\$2,880,000 4%	\$0	\$2,880,000
	D	Less than \$50k FMs	\$8,000,000 12%	\$3,016,055	\$4,983,945
	Priority 2-6 FMs	FMs over \$50k	\$40,120,000 62%	\$2,823,943	\$37,296,057
	FM Budge	et Impact	\$65,000,000	\$9,019,302 13.88%	\$55,980,698



### **Recommended Planned Projects**

					Fire - Phase II - Building alarm system is not code compliant and must be			
	FM-	Los	Compton		renovated to comply with State Fire			
	0017040	Angeles	Courthouse	2	Marshal notice to comply.	\$1,834,800	\$1,213,353	66.13%
					Fire - Phase II - Building alarm system			
			Central		is not code compliant and must be			
7	FM-		Justice		renovated to comply with State Fire			
	0028322	Orange	Center	2	Marshal notice to comply.	\$1,827,947	\$1,666,539	91.17%

### **Approved but Unfunded**

FMs On Hold Until FY 15-16	Number of Projects	Anticipated Funding
Mendocino	2	\$560,000
Total	2	\$560,000

## **Energy Conservation Projects**

	October	\$1,000,000
) JUDIO	January	\$1,000,000
OF CA	FY 15-16 Total	\$2,000,000

#### FY 14-15 FM Spending Plan Detail by Month

FY 2015-2016 Spending Plan (\$1,000s)			
Month/Item	Spending		
JUL 2015	\$32,430		
AUG 2015	\$3,000		
OCT 2015	\$7,000		
DEC 2015	\$3,000		
JAN 2016	\$7,010		
MAR 2016	\$4,000		
APR 2016	\$3,000		
MAY 2016	\$3,000		
Energy Efficiency – OCT 2015	\$1,000		
Energy Efficiency – JAN 2016	\$1,000		
Approved Projects Pending County Funds	\$560		
TOTAL	\$65,000		

Statewide Planning	\$4,000
Priority 1 FMs	\$10,000
Planned FMs	\$2,900
FM Less Than \$50k	\$8,000
FM Greater Than \$50k	\$7,530
Total	\$32,430

#### Action Item 7 FY 2015-2016 Budget Plans

- Comment and Input
- Recommendation:
  - Approve proposed FY 2015-2016 budget plans.



#### Action Item 8 TCFMAC Q4 Report

- Comment and Input
- Note new project highlights
- Recommendation:
  - Approve for release to E&P based on adjustments from committee input



#### Action Item 9 Policy on Art Acquisition for Court Facilities

- Purpose & Scope
  - Section 1
- Art Acquisition
  - Section 4.3-4.4 & Section 4.1
- Approval of Art
  - Section 5



#### Action Item 9 Policy on Art Acquisition for Court Facilities

- Reviewing Committees:
- TCPJAC/CEAC Joint Court Facilities Advisory
  Committee 7-1-15
  - CFAC 7-16-15
  - FPWG 7-21-15
  - Targeted for Council Meeting July 28
  - Recommendation:
  - Approve for release to Judicial Council

#### Action Item 10 Budget Change Proposals for FY 2016-2017

- Five BCPs
  - 1. Review of O&M, FM & New Construction
  - Trial Court Security System Maintenance, Replacement and Improvements
  - Risk Management Program
  - Los Angeles Superior Court Antelope Valley FMs
  - 5. Green Pilot Projects
- Need to rank recommendations



#### Action Item 10-1 (BCP) O&M, FM, New Construction

	Support Function	Funding	Additional Funding Requested	Percentage of Growth	Additional FTE Required
	Routine Maintenance	\$37.2M	\$27.6M	71%	4 (GF Funded)
	New Facilities		\$12.4M		
Y	Facility Modifications	\$65M	\$12M	18%	4 (GF Funded)

- Brings O&M to BOMA standard
- Brings FM to 2% Capital Reinvestment



# Action Item 10-2 (BCP) Trial Court Security System Maintenance, Replacement and Improvements

- Existing Systems
- Annual Repair & Maintenance Costs
- Annual Cost for System Replacement
- Security Grant Program
- Current Recommendations



#### Action Item 10-2 (BCP) Trial Court Security

- Existing systems need replacement and repairs and maintenance
- Systems in new courthouses must be maintained and repaired
- Restore Trial Court Security Grant Program funding
- Add staff necessary to support these efforts



## Action Item 10-2 (BCP) Trial Court Security Existing Systems

		Cameras	Duress	Access	Intrusion
T.					
*	OS	80	116	27	0
R	REFM	15	15	25	33
	Court	52	55	69	37
1	Total	147	186	121	70
K					



### Action Item 10-2 (BCP) Trial Court Security – Annual Repair & Maintenance Costs

- Camera Systems
- Access Systems
- Duress Systems
- Intrusion Alarms

**Total** 

- \$ 497,720
- \$ 252,000
- \$ 50,000
- \$ 31,351
- \$ 831,071



### Action Item 10-2 (BCP) Trial Court Security – Annual Cost for System Replacement

- Cameras
  - Access
  - Duress

Total

- \$ 694,988
- \$ 175,528
- \$ 152,482

\$1,022,998



# Action Item 10-2 (BCP) Trial Court Security – Total Annual Replacement & Repair Costs

- Cameras
- Access
- Duress
- Intrusion
- Total

- \$1,192,708
- \$ 427,528
- \$ 202,482
- \$ 31,351
- \$ 1,854,069



## Action Item 10-2 (BCP) Trial Court Security – Trial Court Security Grant Program

- \$1.2 million in IMF
- Funding was eliminated as of FY 15/16
- Necessary to address system deficiencies (locations with no system)



# Action Item 10-2 (BCP) Trial Court Security – Estimated Budget Change Proposal Request

- Replace & Repair
- TCSGP funding
- Additional staff (3)
- Total BCP Request

- \$1,854,069
- \$1,200,000
- \$ 390,000
- \$3,444,069



## Action Item 10-3 (BCP) Trial Court Facilities – Risk Management Program

- Past Actions
- Recommendation
- Alternative Solutions
- Next Steps



# Action Item 10-3 (BCP) Trial Court Facilities – Risk Management Program: Past Actions

Support Function	Funding	Additional Funding Requested	Percentage of Growth	Fund Source
Risk Management Program	\$1 M	\$1.655 M	65%	General Fund

- Judicial Council approved submittal of FY 2015-16 BCP
- BCP declined by DOF



## Action Item 10-3 (BCP) Trial Court Facilities – Risk Management Program

Recommendation:

Fund Augmentation of \$3,931,040 to purchase facilities related insurance for effective risk management.



## Action Item 10-3 (BCP) Trial Court Facilities – Risk Management Program

Alternative	Funding Requested	% of Growth	Fund Source
1	\$2.737M	273.7%	General Fund
2	\$1.343M	34.3%	General Fund
3	\$0	0%	General Fund

- Alternative 1 Insure court buildings with title transfer or where JCC has risk of loss, FULLY allocate funds for excess liability insurance and payment of selfinsured claims and lawsuit costs
- Alternative 2 Insure all buildings where there is a contract or bond financing requirement, FULLY allocate funds for self-insured claims and lawsuit costs
- Alternative 3 Statius quo-Insure all buildings where there is a contract or bond financing requirement, PARTIALLY allocate funds for self insured claims and lawsuit costs.



# Action Item 10-3 (BCP) Trial Court Facilities – Risk Management Program: Next Steps

- Step 1 Executive and Planning Committee
  - Step 2 Judicial Council review and approval
  - Step 3 Submittal of BCP to DOF



## Action Item 10-3 (BCP) Trial Court Facilities – Risk Management Program

- Comment and Input
- Recommendation:

Approve development and submittal of BCP concepts to Judicial Council



- Past Actions
- Recommendation
- Alternative Solutions
- Next Steps



Support Function	Funding	Additional Funding Requested	Percentage of Growth	Fund Source
Antelope Valley Juvenile Court Facility Modifications	\$0 M	\$3.5 M (one time)	100%	Immediate and Critical Needs Acct

- The project ranked in the Immediate Need Priority group of the Trial Court Capital-Outlay Plan.
- January 2010 submitted as an SB 1407 (ICNA) Capital Outlay project to DOF – denied and recommended to submit as an FM.
- October 2012 JC approved referral of project to TCFMAC for consideration as an FM.

JUDICIAL COUNCIL OF CALIFORNIA

#### Recommendation:

Submit concept to Judicial Council for ICNA Augmentation of \$3.5 to build out 2 shelled courtrooms and associated support spaces in the Michael D. Antonovich Courthouse and to perform minor modifications in the McCourtney Juvenile Justice Center Courthouse.



Alternative	Funding Requested	% of Growth	Fund Source
1	\$3.5M	100%	ICNA
2	\$OM	0%	ICNA

- Alternative 1 Renovate the existing McCourtney Juvenile Justice Center Courthouse.
- Alternative 2 Status Quo, no new funding



- Step 1–Executive and Planning Committee
- Step 2-Judicial Council review and approval
- Step 3-Submittal of BCP to DOF



- Comment and Input
  - Recommendation:
    - Approve development and submittal of BCP concept to Judicial Council.



#### Action Item 10-5 (BCP) Green Pilot Projects

- Focus on six, reasonably sized facilities
- Leverage outside resources offered by the utility companies
- Allow for a more holistic approach to conservation efforts
- Enable more aggressive energy efficiency and water conservation options
- Ensure a collaborative approach
- Highlight the Judicial Branch's leadership role in energy and water conservation efforts

#### Action Item 10 (BCP)

- Comment and Input
- Recommendation:
  - Approve development and submittal of BCP concepts to Judicial Council



#### Action Item 10 (BCP)

- August
  - Concepts E&P Committee
  - Concepts to Council
- September
  - E&P Approval
  - A&E Committee for BCP w/Staff
  - Council approval



# Discussion Item 3 Earthquake Peril and California Court Buildings

Jim Mullen, Senior Manager, Risk Management Program



#### Earthquake Peril and California Court Buildings

- California is the most seismically active state in the nation
- It has experienced some of the most destructive earthquakes in modern history
- In 1994, it experienced what was at the time the most costly natural disaster ever to strike in the United States—the Northridge Earthquake
- It is a certainty that more (some even larger) earthquakes
   will occur in California.
- New USGS Earthquake Study Californians should expect a magnitude-6.7 quake to occur every 6.3 years somewhere in the state



#### Seismic safety ratings by Division of State Architect

- This series of definitions was developed by the California State University, the University of California, the California Department of General Services, and the Administrative Office of the Courts from 1995 through 2009
- The seismic requirements for design and assessment are based upon a prescribed Earthquake Hazard Level/Basic Safety Earthquake Levels = BSE-1, BSE-2, BSE-R or BSE-C
- Structural engineering firm of Rutherford & Chekene applied the criteria to court buildings
- <u>Level IV</u> A building evaluated as meeting or exceeding the requirements of CBC Chapter 34 for Occupancy Category I-III performance criteria.
- Level V A building evaluated as meeting or exceeding the requirements of CBC Chapter 34 for Occupancy Category I-III performance criteria only if the BSE-R and BSE-C values are reduced to 2/3 of those specified for the site
- Rutherford & Chekene continues to be engaged by the Judicial Council as its primary seismic consultant



#### **Court Buildings**

- 307 "owned" buildings
- Total SQ FT = 24,833,313
- Court Occupied SQ FT = 13,781,037
- Number with Seismic Safety Rating of V = 106
- SQ FT Seismic Seismic Safety Rating of <u>LEVEL V</u> = 11,832,837 (48% of Total SQ FT)



#### Seismic Level V

- Number with Seismic Safety Rating of V = 106 (35% of Court Buildings)
- SQ FT Seismic Seismic Safety Rating of V = 11,942,027
   (48% of Total SQ FT)
- Number of Seismic Level V rated buildings for which the county retains responsibility of seismic related property damage and personal injury loss = 102
- Number of Seismic Level V rated buildings for which the JCC retains responsibility of seismic related property damage and personal injury loss = 4 (San Diego)



#### **RISK OF LOSS**

- Modeling assumption = No single loss would exceed \$50,000,000
  - the annual expected loss to all level V buildings was \$17,700,000 at a 75% confidence level
  - \$20,285,000 at a 90% confidence level
- There was a 1% chance of an annual expected loss of up to \$71,000,000
- There was a 0.1% chance of an annual expected loss of up to \$167,000,000
- An expected loss was developed for each level V court building



#### The 6 most exposed counties are:

- Los Angeles 20.5% of total expected loss
- Orange 10.4% of total expected loss
- San Bernardino 7.62% total of expected loss
- Alameda 7.16% of total expected loss
- San Francisco 5.86% of total expected loss
- Ventura 5.79% of total expected loss



# At the time of the study the 5 most exposed buildings were:

- Los Angeles -Stanley Mosk Courthouse / JCC Title / Uninsured
- Los Angeles Compton Courthouse / JCC Title / Uninsured
- Orange Lamoreaux Justice Center / County Title / Insured
- San Bernardino San Bernardino Courthouse Annex / County Title / Insured
- San Francisco Hall of Justice / County Title / Uninsured



#### Risk Financing

- 102 Level V buildings county financial obligation
- 4 Level V buildings JCC financial obligation
- 40 Level IV or better buildings insured for earthquake damage
- 107 buildings insured for fire following, and sprinkler leakage following an earthquake
  - Stafford Act (FEMA and California Office of Emergency Management)
    - JCC and courts can claim for cost of restoration following an earthquake for up to 75% of damage cost



#### **Judicial Council Financial Exposure**

- While third party funds may be available to make repairs in the event of an earthquake there is still substantial financial exposure to the JCC.
- For level V buildings:
  - The counties should not be considered an immediate source of funds
  - Emergency response costs must be initially absorbed by the Judicial Council with potential recovery from one of more third parties: county, insurer, FEMA
  - ✓ Both insurance and FEMA provide funds to reimburse JCC expenditures
  - Both insurance and FEMA are subject to large deductibles: a) insurance = 5% of the damaged building's replacement cost, b) FEMA = 25% of the claimed dollars



#### For other than level V buildings

- For other than level V buildings
  - The counties may be a source of funds depending on occupancy shares
  - Emergency response costs will be absorbed by the JCC with potential recovery for one of more third parties: county, insurer, FEMA
  - Both insurance and FEMA provide funds to reimburse expenditures made
  - Both insurance and FEMA are subject to large deductibles: a) insurance = 5% of the damages building's replacement cost, b) FEMA = 25% of the claimed dollars



#### **Possible Path Forward**

- Update the expected seismic loss studies completed in 2009 to provide current estimates of expected loss by building, by county, and for the court building portfolio as a whole
- Seek special appropriated funds to correct deficiencies in non-structural components that are not anchored or braced in court buildings such as mechanical, electrical and architectural elements, which can pose significant life-safety risks



#### **Possible Path Forward**

- Explore options for funding the seismic upgrading of the court buildings identified as Level V
- As building standards have improved, the risks to occupants posed by the contents of buildings, including furniture and equipment, have become more significant.
   Regulate and enforce securing the anchoring and bracing of court owned contents
- Establish a special, non-lapsing fund, in which to allocate funds to pay for emergency response costs, and other short-term costs necessary to maintain the basic health and safety systems of a damaged building while long-term restoration funds are obtained



#### **Possible Path Forward**

- Explore options for funding the seismic upgrading of the court buildings identified as Level V
- As building standards have improved, the risks to occupants posed by the contents of buildings, including furniture and equipment, have become more significant.
   Regulate and enforce securing the anchoring and bracing of court owned contents
- Establish a special, non-lapsing fund, in which to allocate funds to pay for emergency response costs, and other short-term costs necessary to maintain the basic health and safety systems of a damaged building while long-term restoration funds are obtained



#### FY 15-16 First Steps

- Dedicate Statewide Planning to fund a limited seismic study. (Potential \$250k)
- Seismic Study geared towards these deliverables:
  - 1. Develop a building cost estimate for taking the V to IV.
  - Comparison of potential risk of damage to cost of renovation.
  - 3. A prioritized list based on risk and cost that has been developed.
- Review potential BCP concepts for FY 16-17 cycle



## Santa Barbara Area Court Improvement Status Update

- Project assigned to Peggy Symons
- DOF concurs keeping Jury Assembly makes sense
- Disposition process for trailer engaged
- Real Estate approaching county to determine interest.



# Discussion Item 5 Prioritization Methodology Status Update

- Goal Align Methodology with FM Policy
- Review in progress w/ REFM & Legal
- Structure may change
- Bright lines identified
- Grey areas under review and discussion
- Potential Committee Review 9-15



## 2015 TCFMAC Meeting Calendar

Date	Day of Week	Type of Meeting
January 16, 2015	Friday	In Person
March 6, 2015	Friday	Phone
March 30, 2015	Monday	Phone (Out of Cycle)
April 13, 2015	Monday	In Person
May 21-22, 2015	Thursday-Friday	In Person (Los Angeles)
July 17, 2015	Friday	In Person
August 31, 2015	Monday	Phone
October 23, 2015	Friday	In Person
December 7, 2015	Monday	Phone



### **Adjourn Meeting**

- Closing Discussions
- Chair Closing Comments

