

Data-Driven Partnerships Supporting Foster Youth Education







Introductions

Presenters

Bridget Stumpf

Foster Focus Administrator/FYSCP TAP Sacramento County Office of Education

Lori Valerio


Supervising SW Practitioner Education Programs Unit San Bernardino County CFS

Jessica Thomas

Program Coordinator San Luis Obispo County Office of Education

Audience Survey





2018 Outcomes

	ELA Standard	Math Standard	Chronic Absenteeism	Suspensions	Graduation
Foster Youth	-79.2 pts.	-114 pts.	18.5%	15.2%	59 %
All Youth	-6 pts.	-36.4 pts.	9 %	3.5%	83.5%



School Stability Matters

When foster youth change schools they experience:

- Socio-emotional trauma
- Loss of academic progress
- Loss of support services
- Loss of records/credits earned



5

School Stability Barriers

For Youth

For Practitioners



Case Plan Assurance

- In 2008, Fostering Connections to Success and Adoptions Act (Public Law 110-351) was passed which amends Title IV-E of the Social Security Act to require that case plans for children and youth in foster care include specified assurances for educational placement stability.
- The educational stability plan requires the social worker to:
 - Include specific information on educational stability in the Health and Education Passport (Welfare and Institution Code section 16010(a)).

This created a need to exchange information in an accurate and efficient way and engage our partners in a timely manner.

7

Foster Youth Education Laws

- 2004: AB490 Grants access to resources, extracurricular activities - child's best interest, in the least restrictive setting. Immediate Enrollment – without delay for records, immunizations, fines etc.
- 2009: AB167 Allows foster youth to complete HS with state requirements, vs. district requirements - student must meet criteria. (In 2012 AB 216 cleaned up criteria).
- 2014: AB643 Child Welfare Agencies may share records with individuals or agencies working to address a foster youth's education needs.

Closing the Achievement Gap

How can we minimize the negative outcomes associated with school mobility?



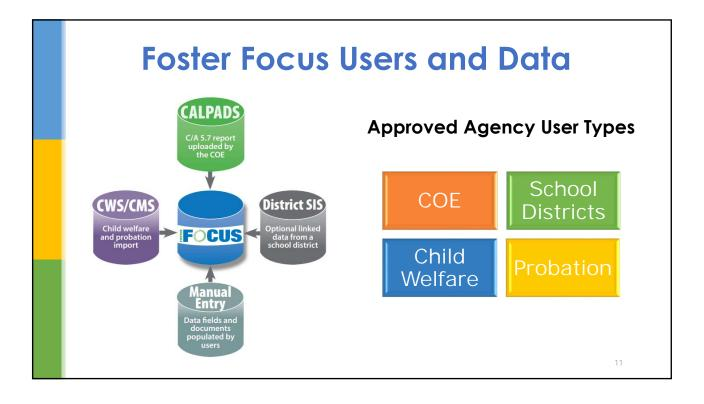
9

What is Foster Focus?

Provides a secure, webbased communication system between education agencies and placement agencies

Allows for automatic matching of records from district student information systems, CWS/CMS and CALPADS data





What Can I See?

Placement/Status Data

- FY Status
 - Local CWS/CMS import
 - CALPADS foster match
- Agency of Jurisdiction
 - Child Welfare or Probation
- Placement Worker
 - Phone, email, supervisor
- Placement Residence
 - · Address, phone, caregiver
- Ed Rights Holder
 - JV-535 docs
 - CWS/CMS import

Education Data

- Enrollment History
- Attendance
- Behavior
- 7-12th Term Grades
- Test Scores
- Special Education
- **AB** 167/216
- Completion/Graduation Codes
- Local Documents

The source of each data point may vary depending on county of jurisdiction and district of enrollment.

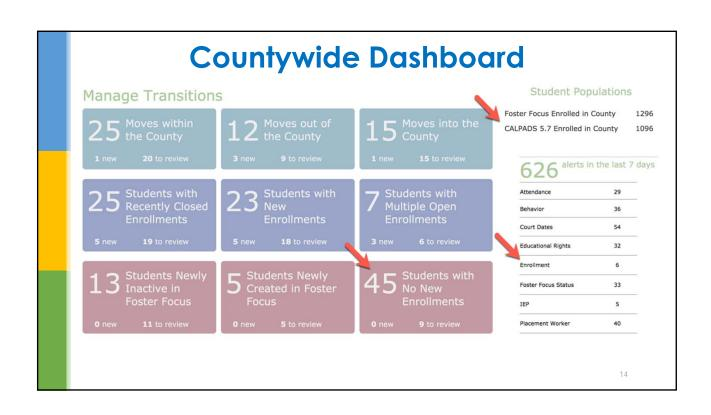
What Can I Do?


Functions

- FY Status Verification
- Share Education Records
- Transition Monitoring
- Ed. Case Management
- Data Reconciliation
- Annual Reporting

Features

- Dashboards and Alerts
- Service Tracking
- Case Notes/Email
- Document Storage/Sharing
- Grad/Transition Tool
- One-Click/Dynamic Reports





Time to Participate!



San Bernardino CFS

Child Welfare Role

- Education liaison outreach
- College access services
- Data collaboration

Partners





17

Foster Youth Outcomes

San Bernardino County CFS

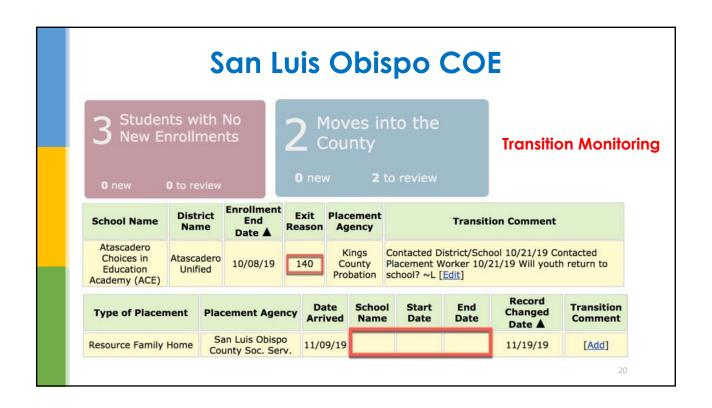
- Historical poor graduation rates:
 - ✓ Data is available on the CDSS Database
 - √ The SOC 405X collected data on a quarterly basis for exiting youth
 - ✓ Mining for data in closed cases after youth exit care

YEAR	Total Exiting Youth	Grad Rate	YEAR	Total Exiting Youth	Grad Rate
2007	159	58%	2010	213	52%
2008	158	58%	2011	183	59%
2009	174	49%	2012	229	65%

Foster Youth Outcomes

San Bernardino County CFS

YEAR	Eligible Seniors	Graduation Rate	Percent using AB216
2013 405 E report	160	93/58%	Not counted
EL Hand count	253	190/75%	Not counted
2014	196	119/60%	31/26%
2015	220	118/53.6	38/32%
2016	212	162/76.4%	42/26%
2017	231	182/78%	50/27%



Education Case Management

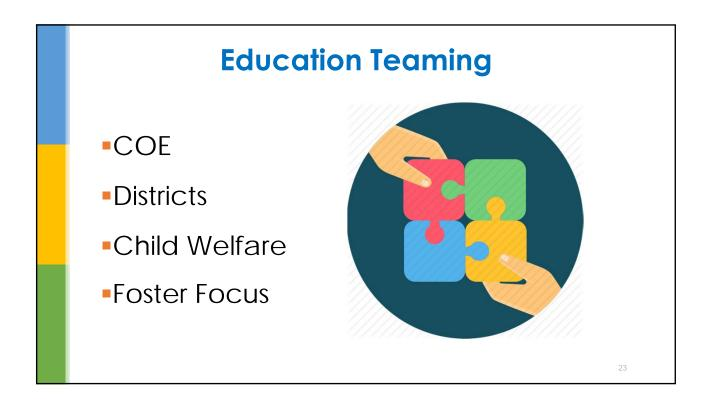
- Monitor student achievement: attendance, behavior events, and grades (Ds and Fs)
- Send information to school district liaison and social worker via Foster Focus (seniors are a priority)
- Meet with all high school counselor teams once a year
- Deliver folder of resources, to be reviewed w/& given to youth
- Follow up with counselor to ensure they have met with youth
- Meet with youth, if counselor is unable
- Track all meetings in Foster Focus

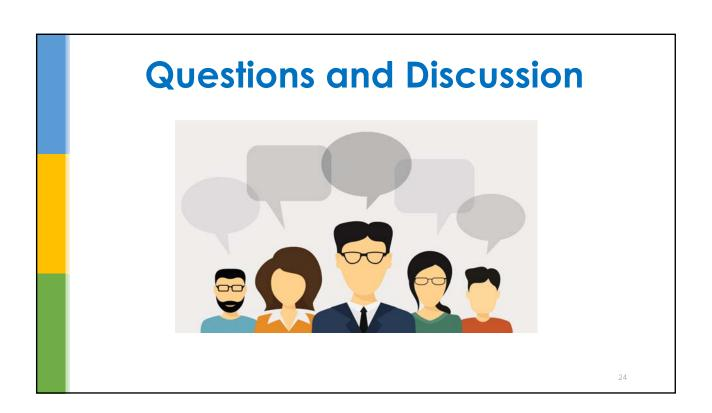
21

Transition to College Support









Bridget Stumpf

Foster Focus Administrator/FYSCP Technical Assistance Provider Sacramento County Office of Education, FYSCP bstumpf@scoe.net

Jessica Thomas

Program Coordinator San Luis Obispo County Office of Education, FYSCP jthomas@sloecoe.org

Lori Valerio

Supervising SW Practitioner, Education Programs Unit San Bernardino County Child and Family Services lori.valerio@hss.sbcounty.gov